

OCF Specification Introduction and Overview

March 2019



Table of Contents



- Technical Principles for an Internet of Things Ecosystem
- Introduction to the Open Connectivity Foundation
- OCF Specification Overview
 - Core Framework
 - Core Extension: OCF Cloud
 - Core Extension: Wi-Fi Easy Setup
 - Security
 - Bridging
 - Resource Type
 - OCF to AllJoyn Mapping
 - Device Profile

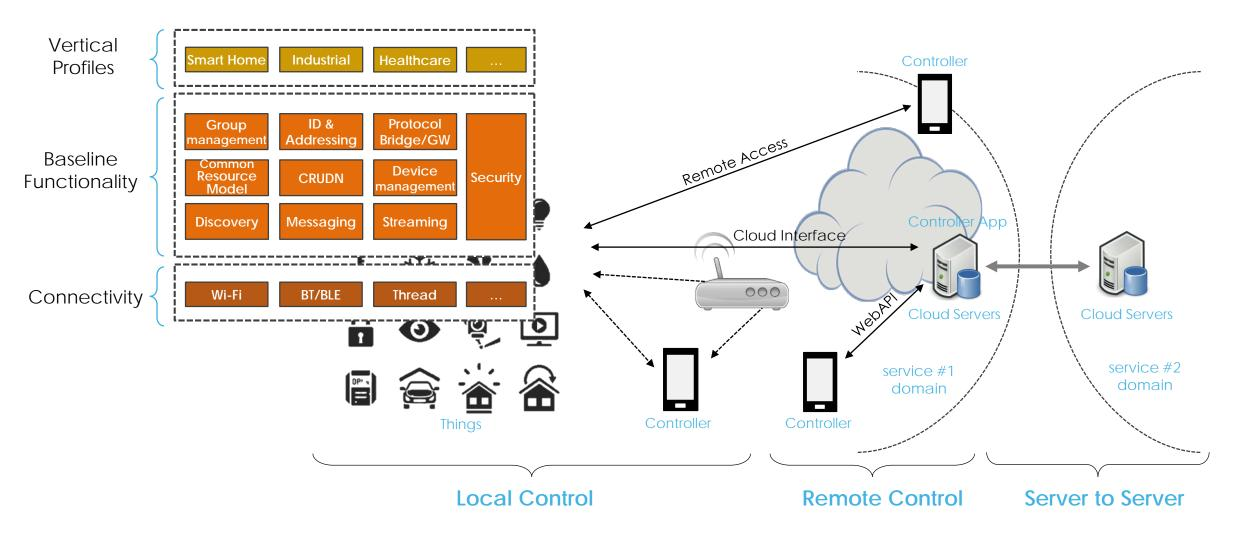


Technical Principles for an Internet of Things Ecosystem





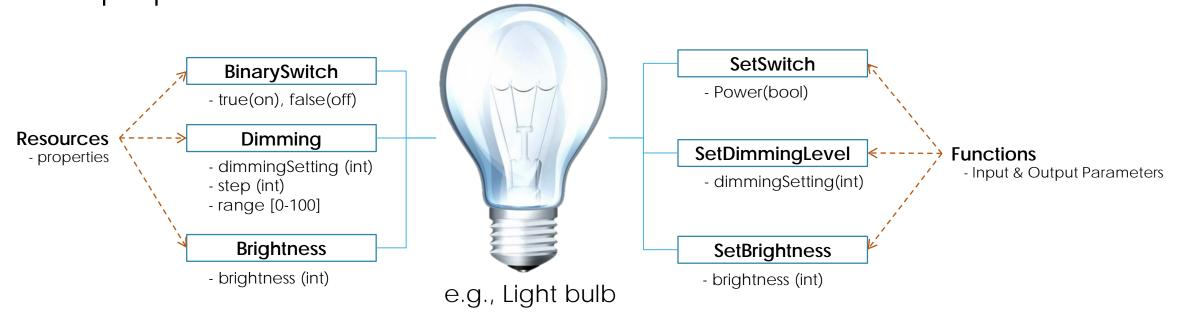
Scope of IoT



Approaches to definition of various Things



 By defining resources of things and its properties By defining functions/operations of things



- (no Verbs) + Objects*Fixed set of verbs (CRUDN) from transport layer will be used
- Resource model in RESTful Architecture (e.g., W3C, CSEP, etc.)

- (Verbs + Objects)
- RPC model

Support of Constrained Things

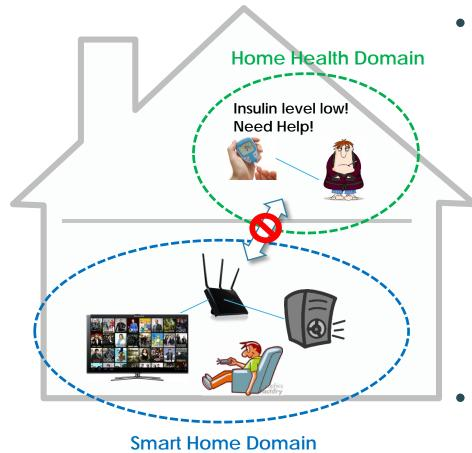
Class 2 Devices as Defined by RFC 7228



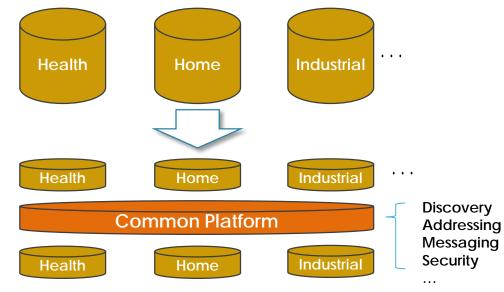
- Less overhead/Less Traffic
 - Minimize CPU Load, Memory impacts, Traffic and Bandwidth
 - Compact header
 - Binary protocol
 - Compressed encoding of payload
- Low Complexity
 - Simple Resource Model
 - > Short URI (Late Binding w/ resource type defined)
 - > Broad and Shallow Hierarchy

Support of Multiple Verticals





- Legacy vertical services usually designed as silos
 - → No common way to communicate among them

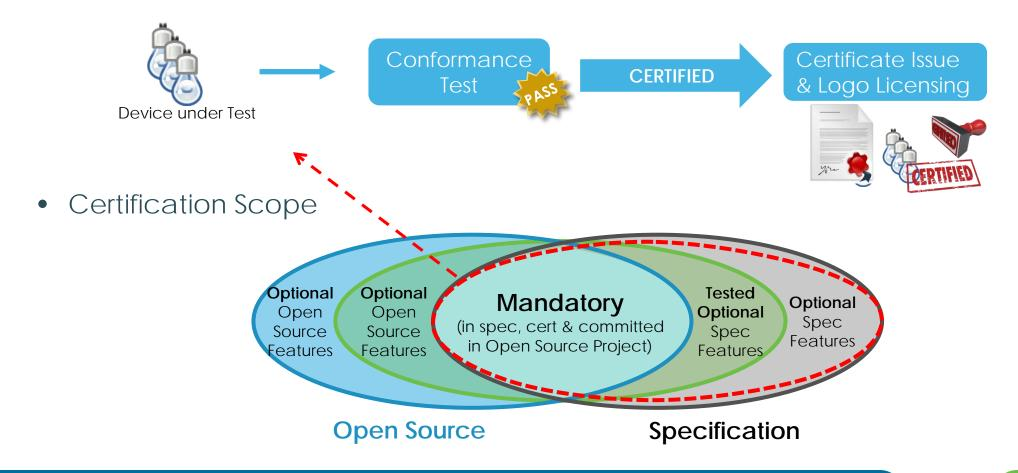


A common platform provides a foundation for vertical services to collaborate and interwork by providing common services and data models





Conformance test - Each device proves conformance to specifications







- For Intellectual Property Rights(IPR) Policy: RAND-Z > RAND >> no IPR policy
- For Open Source: Apache 2.0 > Internet Systems Consortium (ISC)
- Due to the common nature of IoT connecting everything over the Internet, it's most critical for manufacturers to avoid a licensing risk
 - Everything connected could be at potential risk
- Offering manufacturer-friendly Licensing and IPR Policy enables growth of market by attracting both start-ups and large enterprises; such an IPR policy must be clear and readily understandable ensuring that the terms are offered by all IP holders.

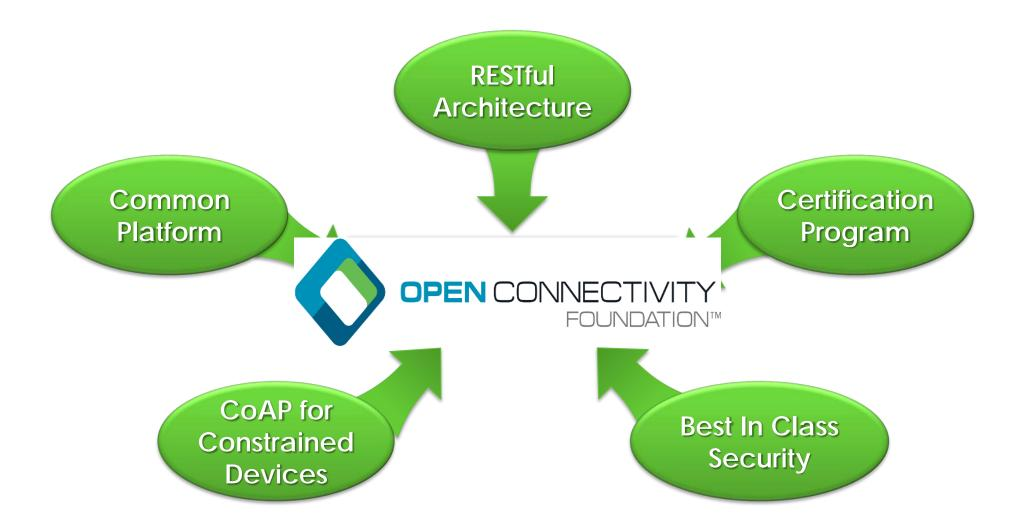


Introduction to the Open Connectivity Foundation













- Core Architecture
 - Fundamental resource framework
 - Discovery
 - CRUDN
 - Transport Binds
- Security
- Resource Models (vertical agnostic)
- Device Profiles
 - Smart Home
 - Health
 - Automotive
- Ecosystem Bridging





- Dedicated and optimized protocols for IoT (e.g. CoAP)
 - Specific considerations for constrained devices
 - Fully compliant towards RESTful architecture
 - Built-in discovery and subscription mechanisms
- Standards and Open Source to allow flexibility creating solutions
 - Able to address all types of devices, form-factors, companies and markets with the widest possibility of options
 - Open Source is just one implementation to solve a problem





- Certification testing for interoperability
 - Formal conformance testing for device validation to specifications
 - Plugfest testing for product interoperability
- Certification and Logo program
 - Products with the OCF Logo ensure OCF specifications are met
 - Logo reflects being part of an ecosystem of interoperable products



OCF Specification Overview



OCF Deliverables



Normative Specifications

See next slide

Resource Models via oneloTa

- Domain agnostic resources
- Derived models for Ecosystem Mapping
 - To date: OCF-AllJoyn (CDM 16.4)

Certification Procedures

- Test Policy (Certification Procedure Requirements Document)
- Test Plans and Test Cases (Certification Test Requirements Document)

Specification Structure



Infrastructure

- Core Framework
- Security
- Bridging
- Device Specification

Resource Model

- Resource Specification (reflects OneloTa content)
- OCF Resource to AllJoyn Interface Mapping Specification (reflects OneloTa content)





Where can I find the specifications and Resource Type definitions?

OCF Specifications:

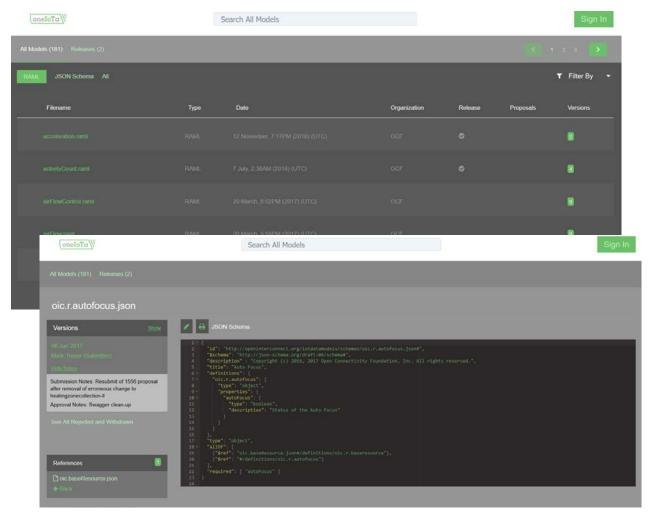
https://openconnectivity.org/developer/specifications

Resource Type Definitions

- Core Resources: https://github.com/openconnectivityfoundation/core
- Core Extension Resources: https://github.com/openconnectivityfoundation/core-extensions
- Bridging Resources: https://github.com/openconnectivityfoundation/bridging
- Security Resources: https://github.com/openconnectivityfoundation/security-models
- Vertical Resources and Derived Models: https://oneiota.org/documents?filter%5Bmedia_type%5D=application%2Framl%2Byaml







- Web based (see: <u>http://oneiota.org</u>) development tool
- Supports RAML, JSON, and OpenAPI2.0 syntax
- Populated to date with all OCF Resources defined using OpenAPI2.0 and OCF-AllJoyn derived models.
- Supports multiple organizations
 - Each submitting organization defines their own license terms



Infrastructure: Core Framework Specification

Overview







- Objectives
- RESTful Architecture
- OCF Roles
- Resources
- Basic Operations
- Organization of an OCF Device
- OCF Specification Features
- Protocol Stack
- Device Example
- Endpoint Overview





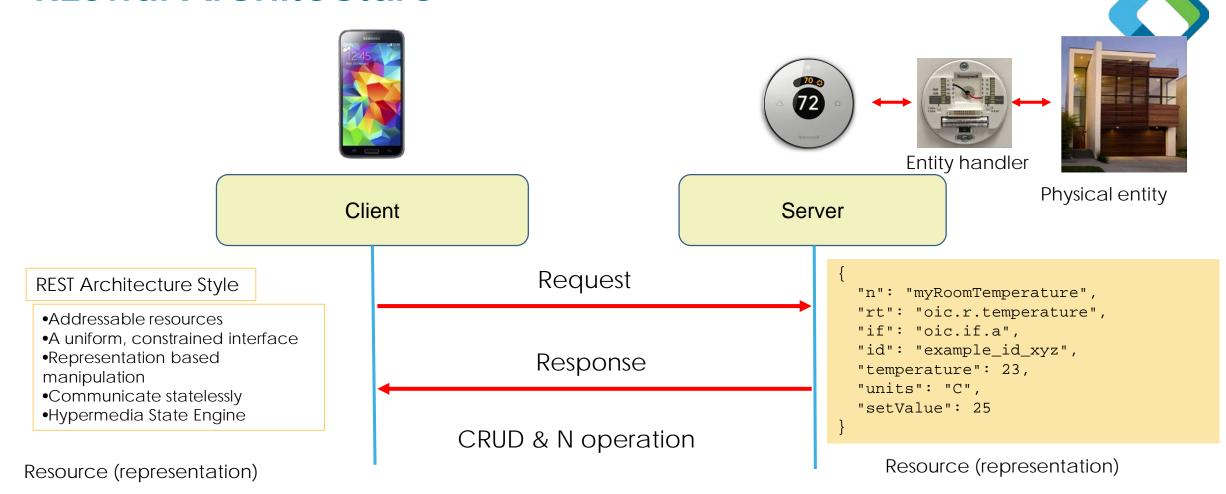
- Resource Discovery (CoAP Discovery)
- Block Transfer with CoAP Messaging
- Encoding Schemes
- Defining OCF Components
- Vendor Extensions
- Introspection
- Collection Resources
- Atomic Measurement Resources
- Versioning
- Resource Discovery (Resource Directory)

Core Framework Objectives



- Core Framework Specification Scope
 - Specifies the technical specification(s) comprising of the core architectural framework, messaging, interfaces and protocols based on approved use-case scenarios
 - Enables the development of vertical profiles (e.g. Smart Home, Health) on top of the core while maintaining fundamental interoperability
- Architect a core framework that is scalable from resource constrained devices to resource rich devices
- Reuse open standards solutions (e.g. IETF) where they exist
- Ensure alignment with lotivity open source releases

RESTful Architecture



- RESTful Architecture (Representational State Transfer)
 - Resource based operation
 - Real world 'entity' is represented as 'Resource'
 - Resource manipulation via Request/ Response: CRUDN

OCF Roles



- Current OCF Architecture defines 2 logical roles that devices can take
 - OCF Server: A logical entity that exposes hosted resources, is discoverable, and responds to client initiated transactions

- OCF Client: A logical entity that interacts with resources on an OCF Server via discovery and CRUDN actions
- An OCF Device implements one or both roles







- An OCF Server contains one or more Resources to describe a real world entity
- Each Resource contains Properties that describes an aspect that is exposed through a Resource including meta-information related to that Resource
- Each Resource contains Interface(s) that provides first a view into the Resource and then defines the requests and responses permissible on that view of the Resource

OCF Core Framework Basic Operation



Discovery

Operation



Discovery

- Discover access policies, device info and resources on the devices

Operation

- Get device information by retrieving resources
- Control devices by changing resources
- Observe change on the properties of resources

Basic common services

- Device Monitoring
- Maintenance (e.g., reboot, factory reset, etc.)

Connectivity

Networking

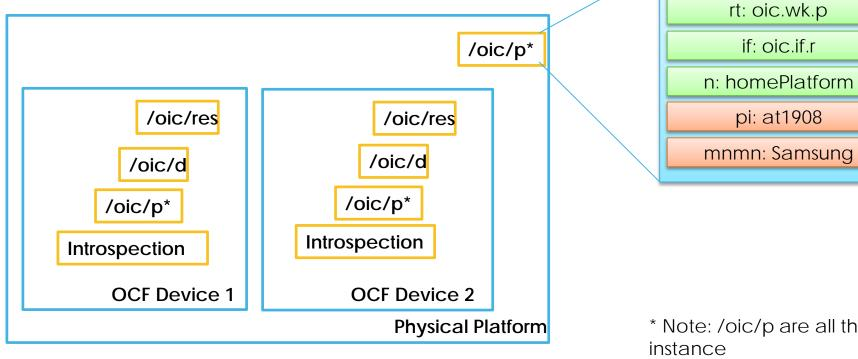
Transport

Security





OCF Device concept

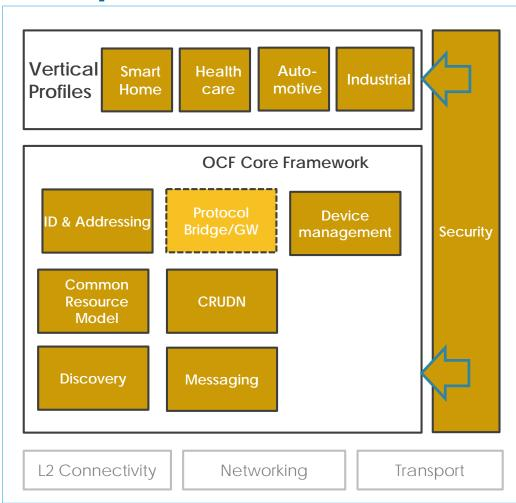


* Note: /oic/p are all the same

Resource URI: /oic/p





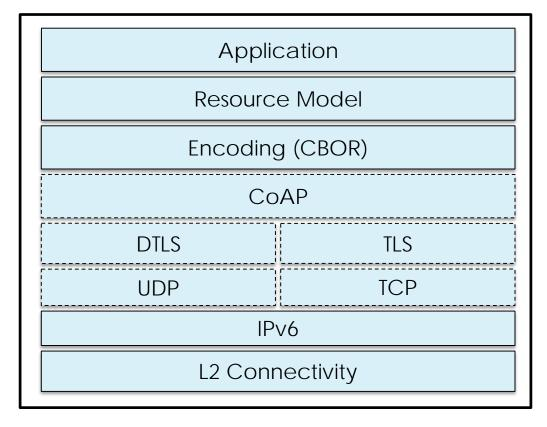


- Discovery: Common method for device discovery (IETF CoRE)
- Messaging: Constrained device support as default (IETF CoAP) as well as protocol translation via bridges
- 3 Common Resource Model: Real world entities defined as data models (resources)
- **CRUDN:** Simple Request/Response mechanism with Create, Retrieve, Update, Delete and Notify operations
- 5 ID & Addressing: OCF IDs and addressing for OCF entities (Devices, Clients, Servers, Resources)
- 6 Protocol Bridge/GW: Handled by the Bridging Spec with some implications on the Core

Security is fundamental to the OCF ecosystem and applies to all elements







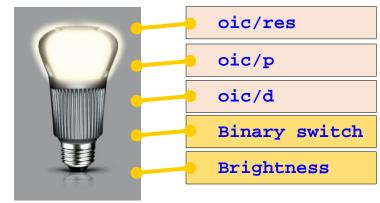
OCF Stack





- Example overview
 - Smart light device with i) binary switch & ii) brightness resource
- Device type: Light device (oic.d.light) [Defined by the domain]
- Associated resources
 - Mandatory Core resources: oic/res, oic/p, oic/d
 - Mandatory Security Resources (not shown in the diagram)
 - Device specific resources: Binary switch (oic.r.switch.binary),
 - Other optional resources can be exposed, in this example Brightness resource (oic.r.light.brightness)
 Example: Smart light device

Device Title	Device Type	Associated Resource Type	M/O
Light	oic.d.light	oic/res (oic.wk.res)	М
		oic/p (oic.wk.p)	М
		oic/d (oic.d.light)	М
		Binary switch (oic.r.switch.binary)	М
		Brightness (oic.r.light.brightness)	0







- Definition
 - An (OCF) Endpoint is defined as the source or destination of a request and response messages for a given Transport Protocol Suites (e.g. CoAP over UDP over IPv6). The specific definition of an Endpoint depends on the Transport Protocol Suites being used.
 - (e.g.) For CoAP/UDP/IPv6, Endpoint is identified as IP address + port number.
- Endpoint characteristics for OCF Device
 - Each OCF Device shall associate with at least one Endpoint with which it can exchange Request & Response messages.
 - When a message is sent to an Endpoint, it shall be delivered to the OCF Device which is associated with the Endpoint. When a Request message is delivered to an Endpoint, path component is enough to locate the target Resource.
 - OCF Device can be associated with multiple Endpoints.
 - E.g. OCF Device may support both CoAP & HTTP
 - An endpoint can be shared among multiple OCF Devices, only when there is a way
 to clearly indicate the target Resource with Request URI.







/oic/res

```
{ "href": "/oic/res",
 "anchor": "ocf://dc70373c-1e8d-4fb3-962e-017eaa863989/oic/res",
"rel": "self".
"rt": ["oic.wk.res"],
 "if": ["oic.if.ll", "oic.if.baseline"],
 "p": {"bm": 3},
"eps": [{"ep": "coaps://[fe80::b1d6]:44444"}] },
{ "href": "/oic/p",
 "anchor": "ocf://dc70373c-1e8d-4fb3-962e-017eaa863989",
 "rt": ["oic.wk.p"],
 "if": ["oic.if.r", "oic.if.baseline"],
 "p": {"bm": 3},
 "eps": [{"ep": "coap://[fe80::b1d6]:44444"}, {"ep": "coaps://[fe80::b1d6]:11111"}]},
{ "href": "/oic/d",
 "anchor": "ocf://dc70373c-1e8d-4fb3-962e-017eaa863989",
"rt": ["oic.wk.d", "oic.d.light"],
 "if": ["oic.if.r", "oic.if.baseline"],
"p": {"bm": 3},
"eps": [{"ep": "coap://[fe80::b1d6]:44444"}, {"ep": "coaps://[fe80::b1d6]:11111"}]},
{ "href": "/myLight",
 "anchor": "ocf://dc70373c-1e8d-4fb3-962e-017eaa863989".
"rt": ["oic.r.switch.binary"],
 "if": ["oic.if.a", "oic.if.baseline"],
 "p": {"bm": 3},
 "eps": [{"ep": "coap://[fe80::b1d6]:44444"}, {"ep": "coaps://[fe80::b1d6]:11111"}]}
```

Endpoint for each target resource.





- OCF devices make use of CoAP Discovery using IANA defined OCF Service Address (not the default CoAP address).
- Multicast RETRIEVE (CoAP GET) sent to well known URI /oic/res
- Response is an array of links; each link represents a Resource hosted by the responding server
- Links provide:
 - href
 - Relationship (self link, hosted link, bridged link)
 - Endpoint binds
 - Supported interfaces
 - Observability of the Resource





- Basic CoAP messages work well for the small payloads we expect from light-weight, constrained IoT devices
- It is envisioned whereby an application will need to transfer larger payloads
- CoAP block wise transfer as defined in IETF RFC 7959 shall be used by all OCF Servers that receive a retrieve request for a content payload that would exceed the size of a CoAP datagram

Encoding Schemes - CBOR



- Everything in OCF is a Resource.
- All Resources are specified using OpenAPI 2.0 (aka Swagger) in JSON format to define the associated API
- OCF has mandated CBOR as the default encoding scheme on the wire

	CBOR	JSON	XML/EXI
Description	 Concise binary object representation based on JSON data model 	- Lightweight, text-based, language-independent data interchange format	- Binary compression standard for XML
		If needed in future revisions	
Standard	IETF RFC 7049	IETF RFC 7159	W3C Efficient XML Interchange Format 1.0
Content Type	/application/vnd.ocf+cb or	/application/json	/application/exi
OCF M/O	Mandatory	Can be supported	Can be supported





- OCF Servers
 - Defined by device identifier: standardized name of the device
 - List of mandatory OCF Resource Types per device
 - Note that OCF Clients are implicitly specified as "opposite" side of an OCF Server.
 - Currently OCF does not impose interaction sequences.
 - All instances of a Resource Type are allowed to talk to/from any OCF Client at any point in time
- OCF Resource Type
 - Defined by resource identifier: standardized name of the resource
 - List of mandatory properties per Resource Type
 - List of allowed actions (read/readwrite/..) per Resource Type
 - All OCF Resource Type IDs are IANA registered: http://www.iana.org/assignments/core-parameters.xhtml

Vendor Extensions



- Vendor is allowed to:
 - Create their own defined (non-OCF standardized) Resource Types
 - Create their own defined (non-OCF standardized) Device Types
 - Extend existing devices with additional (not mandated) Resource Types
 - With standardized resource types
 - With vendor defined resource types
- All vendor extensions follow an OCF defined naming scheme





- Why
 - On par with existing AllJoyn framework
- What
 - Device description is available on the network
 - Device description:
 - List all end points
 - Per end point
 - Which method are implemented
 - » Query parameters per method
 - » Payloads definitions (request and response)
- How
 - Put the data described in OpenAPI 2.0 files on the wire as a CBOR encoded OpenAPI 2.0 (aka Swagger2.0) document.
 - Describes the payload on JSON level
 - Property names
 - Type
 - range





- Use OpenAPI 2.0 files it as input for the OpenAPI 2.0 definition that will go on the wire.
- Same restrictions as already investigated and part of the:
 - 1 file to be transferred: e.g. definition includes
 - All end points, methods, query parameters, payload definitions
 - Same kind of negotiation to download the file





- An OCF Resource that contains one or more references (specified as OCF Links) to other OCF Resources, where each Link is individually addressable, is an OCF Collection
- An OCF Link embraces and extends typed "web links" as specified in RFC 5988
- The primary example of a collection is /oic/res (Discovery Resource).
 - A small number of Resources in the Resource Model are also collections

Atomic Measurement Resources (Optional)



- An OCF Resource that ensures a Client can only access the Properties of linked Resources (specified as OCF Links) atomically, as a whole, and read-only, using the "batch" interface
 - Atomically, meaning the value of all properties of the Atomic Measurement are sampled at the same time
 - As a whole, meaning that the values of all properties of the Atomic Measurement will be returned, or no value will be returned
 - Read-only, meaning that the properties of the Atomic Measurement can only be read, not written, using the batch interface. Any attempt to write to any property of the Atomic Measurement will result in an error.
- An OCF Link embraces and extends typed "web links" as specified in RFC 5988
- The primary example of Atomic Measurement Resources are with Healthcare vertical defined OCF Resources (e.g blood pressure measurement)





- An OCF Resource that provides an interested party (clients) with regard to error or other conditions that the Device is experiencing
 - An Alert contains human readable text that is dependent on the Device itself and the condition being reported
 - A Device may expose discrete instances of an Alert Resource
 - A Device may expose zero or more Alert Resources within an Alert Collection
- The primary example of Alerts Resources are for a managing client, such as a service provider, to observe all alerts from all managed Devices

Versioning



Payload Versioning

- Purpose: client and server can understand each others payload.
- **Method**: resource model & encoding information in CoAP header

Device Level Versioning

- Purpose: OCF devices can be aware of each others version
- Method: icv (spec version), dmv (data model version) in /oic/d resource



Payload versioning

Media Type	ID
application/cbor	60
application/vnd.ocf+cbor	10000

CoAP Option Number	Name	Format	Length (bytes)
2049	Accept Version	uint	2
2053	Content-Format Version	uint	2

Option Numbers

Content-Formats

Version Representation

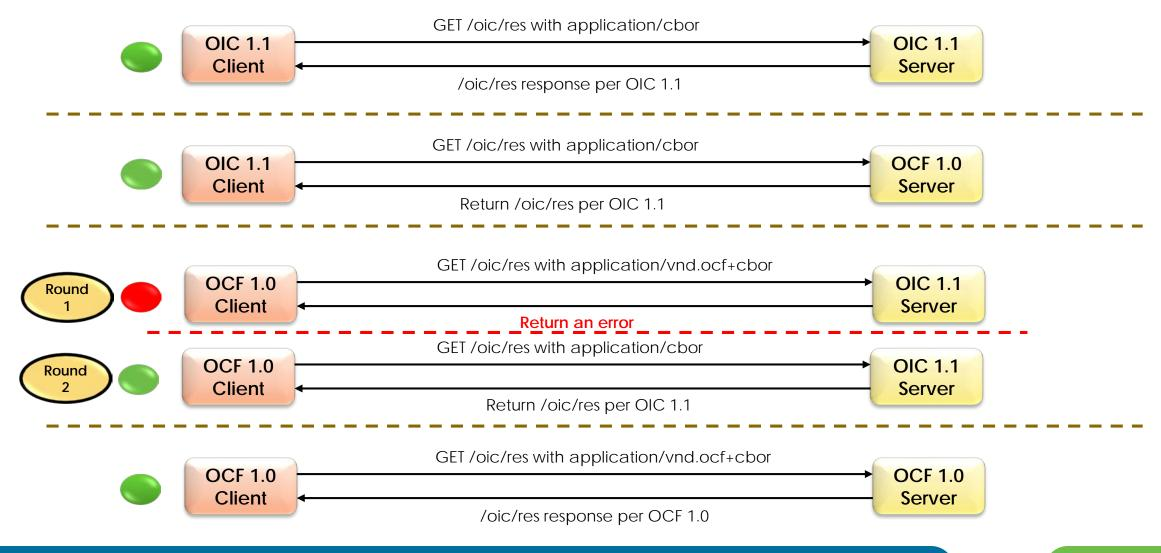
Major Version				Minor Version					Sub Version							
Bit	15	14	13	12	11	10	9	8	7	6	5	4	3	2	1	0

Version Example

OCF version	Binary representation	Integer value
1.0.0	0000 1000 0000 0000	2048
1.1.0	0000 1000 0100 0000	2112



Payload Versioning Use Case & Policies



Resource Discovery (Resource Directory) (Optional)



- OCF Devices may use Resource Directory to find the Resources hosted in the 3rd party Devices.
 - Publishing Devices register the Resources (i.e. Links) to a Resource Directory, to which a Client subsequently makes an inquiry to discover those Resources.
- Resource Directory
 - An OCF Device facilitating indirect discovery by exposing 3rd party Resources (i.e. Links) with the following features
 - RD discovery
 - Discover an RD and select one with oic.wk.rd
 - Resource publish
 - publish/update/delete Resource (i.e. Links) in /oic/res of an RD
 - Resource exposure
 - Expose published Resources via /oic/res of RD, which is aligned with CoAP discovery.



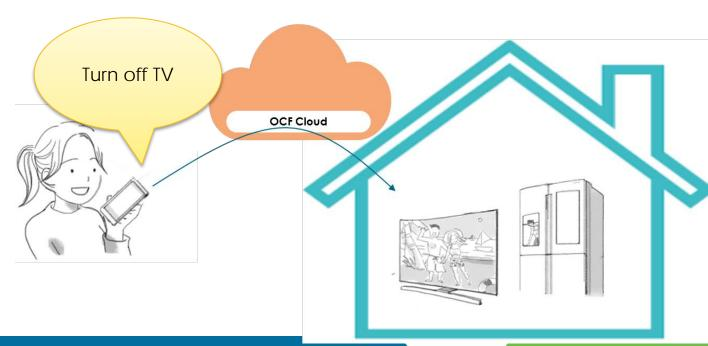
OCF Cloud

Overview



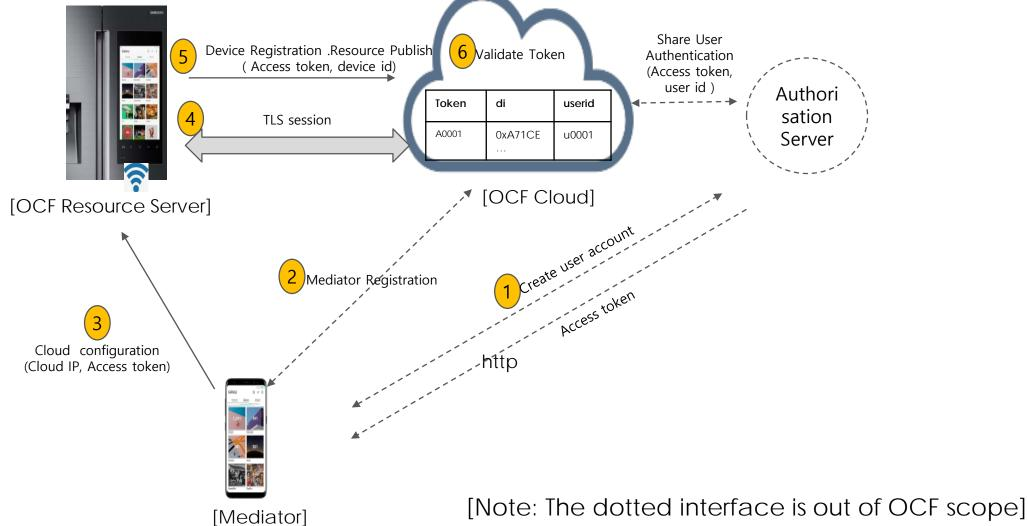
Use Case

- Remote Control/Manage OCF devices based on user authentication
 - User can access OCF devices which belong or are shared with him/her regardless of a location.
 - User can receive cloud providing service through the registered devices
 - EX) Device Management, Home security, Energy management and etc
- Usage & Operational Scenario
 - Jane creates an account in the cloud
 - It is able to use the existing third-party account such as Facebook.
 - 2. Jane registers device resources under created account,
 - 3. She can control the device anywhere out of house



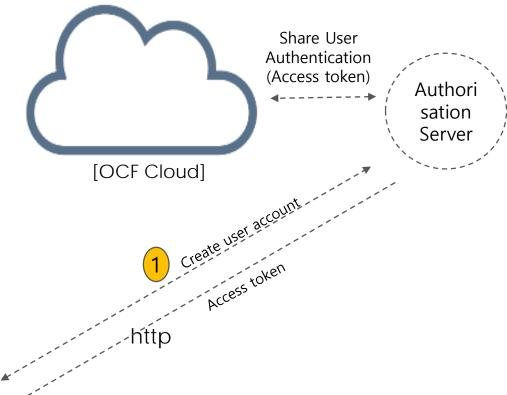


OCF cloud operational Flow



I. OCF Cloud User Account Creation

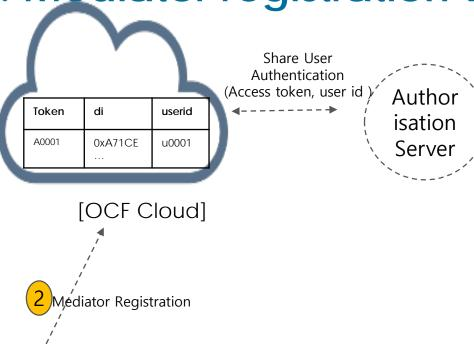




- The OCF Cloud User downloads a Mediator onto their phone which will be used to Provision the Device.
- 2. The Mediator is configured with or through some out of band process to obtain the URL of the OCF Cloud (e.g. the Mediator may be an App from the Cloud Provider)
- The OCF Cloud User has access credentials for the Cloud (i.e. user name/password or similar)
 - User can use his 3rd party user account

II. Mediator registration with the OCF Cloud





- The Mediator provides this Access Token to the OCF Cloud.
- The OCF Cloud may also provide a new Access Token (that is different from the Access Token provided by the Mediator). The Mediator is now registered. The "uid" identifies the OCF Cloud User. This "uid" is the same for all Mediator instances that may be associated with the OCF Cloud User
- 3. This same user ID can be used to assign multiple Devices to the same OCF Cloud User

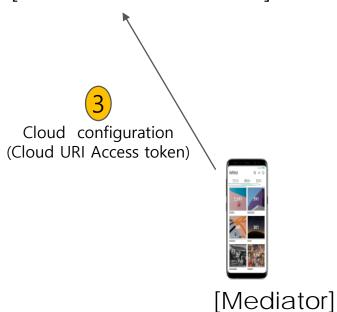
[Mediator]







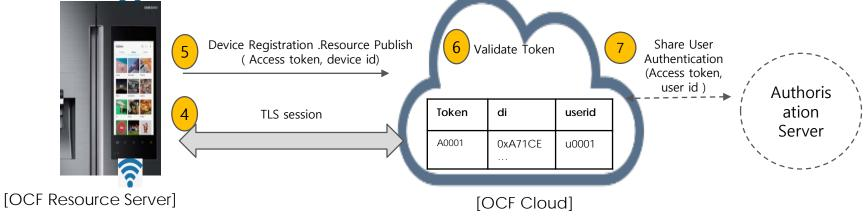
[OCF Resource Server]



- 1. The Device is configured by the OBT by adding the required ACEs and creds to give the Mediator access to the CoAPCloudConf (CCC) Resource
- The Mediator connects to the Device through normal OCF Discovery processes.
- 3. The Mediator updates the CCC Resource on the Device with the Access Token ("at") and OCF Cloud URI ("cis"). The Mediator may also provide the Auth Provider Name ("apn").







- 1. The Device establishes a TLS connection with the OCF Cloud using the properties in CCC resource.
- 2. The Device sends an UPDATE request to the Account Resource on the OCF Cloud which includes the following Properties: "di", "access to ken", "authorovider"
- 3. The OCF Cloud ensures that the "di" and the "accesstoken" match its current values. The "accesstoken" value is the same one that the OCF Cloud or Auth provider provided to the Mediator
- If the values match, the OCF Cloud sends the Account Resource Properties in the UPDATE response
- 5. If the Device sends a RETRIEVE request to any of the OCF Cloud Resources, the OCF Cloud





- In order to establish a TLS session and connect to the OCF Cloud to enable passing data between the two, the Device sends an UPDATE request to the Session Resource which includes:
 - 1. "di" The d.di value of the Device
 - 2. "uid" as supplied from the Account Resource UPDATE response
 - 3. "accesstoken" as supplied from the Account Resource UPDATE response
 - 4. "login": true
- 2. The OCF Cloud verifies that the values in the UPDATE request are correct and if so, the OCF Cloud sends a response message that includes the remaining session time ("expiresin").
- 3. The Device now has an active TCP connection and can exchange data.





- 1. Once the TLS connection has been established to the OCF Cloud the Device publishes its Resources to the RD function of the OCF Cloud so that they can be seen/accessed remotely.
- The acl2 and cred Resource of the OCF Device have to be provisioned by the OBT/AMS/CMS/DOTS to give the OCF Cloud the required CRUDN permissions.



WI. Client to Server communication through the OCF Cloud

- Clients must go through this same process and register with the OCF Cloud. All of an OCF Cloud User's Devices (Clients and Servers) will be assigned the access control right associated with the User ID
- 2. The OCF Cloud allows communication between all of a OCF Cloud User's Devices based on the fact that they have the same User ID.
- 3. When the Client attempts CRUDN actions on the Links hosted by the OCF Cloud, the OCF Cloud forwards those requests to the Device which responds to the OCF Cloud which then gets returned to the Client (i.e. Client -> OCF Cloud -> Device -> OCF Cloud -> Client).





- When (or before) the "expiresin" timer expires, the Device should refresh its token by sending an UPDATE request to the Token Refresh Resource that includes:
 - 1. "di"
 - 2. "uid"
 - 3. "refreshtoken"
- 2. The OCF Cloud responds with a new
 - 1. "accesstoken"
 - 2. "refreshtoken"
 - 3. "expiresin"



Wi-Fi Easy Setup

Overview



Overview



• Easy Setup is the 1st step when a device is unboxed. Specifically for UI-Less devices this is very important step. Wi-Fi Easy Setup spec defines interoperable data model that can be used to configure Wi-Fi connection on a device using a common communication channel. It also provides a standard way of a device proximally advertising its presence for discovery by clients that will perform the configuration. Other than Wi-Fi connection setup, OCF 2.0 specification optionally provides a way to configure connection with OCF Cloud.

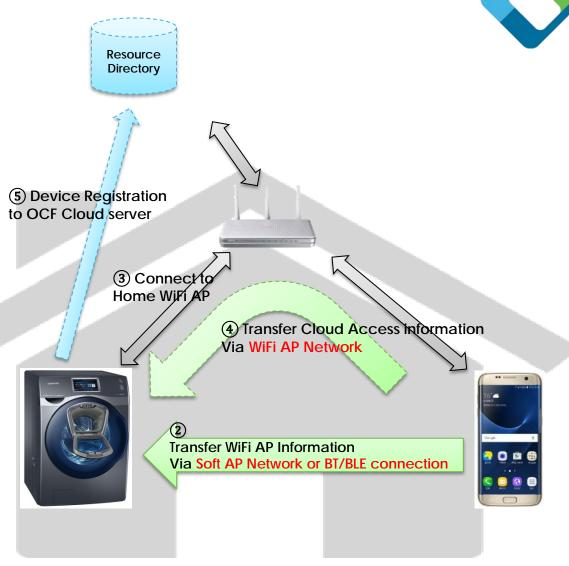
Objectives:

- Define data model to be used for Easy Setup of an unboxed device.
- Define spec with standard device beaconing and lost connection behavior.
- Define Device roles and provide informative flow of operation.
- Reuse existing security mechanism for Device Ownership and Access Control.

Scenario(s) / Use cases

- Procedure
 - [1] A device is unboxed.
 - [2] Mobile connects to the unboxed device.
 - Using a Soft AP network when Wi-Fi transport is preferred.
 - Mobile transfers Home AP's information and other information.
 - SSID, password, security type of Home AP.
 - [3] Unboxed device connects to Home AP.
 - [4] (Optionally) Mobile transfers a cloud access information to the device via Home AP network.
 - [5] (Optionally) Unboxed device registers to OCF Cloud server.





Roles & Definitions



Easy Setup

 Process of configuring an Enrollee to an Enroller using a Mediator (by transferring of essential information about the Enroller to the Enrollee).

Mediator

- Logical function that enables the Enrollee to connect to the target Network (Enroller). The Mediator transfers configuration information to the Enrollee.
- Example: Mobile phone/PC

Enrollee

- The Device that needs to be configured and connected.
- Example: Air-conditioner, Printer.

Enroller

- The target network entity to which the Enrollee connects.
- Example: Wi-Fi Access Point

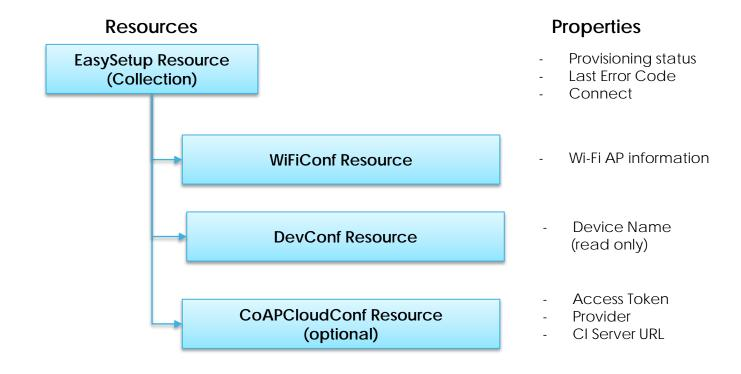
Soft AP

Software Enabled Access Point hosted on the Enrollee which is not a dedicated Access Point.

Resource Model - Structure



- 'EasySetup' resource is a collection
 - Easier to get all resources' properties when a GET request with BATCH_INTERFACE is sent to *conf resources



Resource Model: Easy Setup



Indicates easy setup status

Resource Name	Supported Interface			Example URI			Resource Type	CRUDN permission
EasySetup	Baseline,	link-list, batch		/exa	/example/EasySetupResURI		oic.r.easysetup, oic.wk.col	RU
Property	Property Name(key)	Value Type	Value Rule	Access Mode	Mandatory	Description		

Property	Property Name(key)	Value Type	Value Rule	Access Mode	Mandatory	Description
Easy Setup Provisioning Status	ps	integer	enum	R	Yes	Indicates the easy setup provisioning status of the device (0: Need to Setup, 1: Connecting to Enroller, 2: Connected to Enroller, 3: Failed to Connect to Enroller, 4~254: Reserved, 255: EOF)
Last Error Code	lec	integer	enum	R	Yes	Indicates a failure reason if it fails to connect to Enroller (0: NO error, 1: A given SSID is not found, 2: Wi-Fi password is wrong, 3: IP address is not allocated, 4: NO internet connection, 5: Timeout, 6: Wi-Fi Auth Type is not supported by the Enrollee, 7: Wi-Fi Encryption Type is not supported by the Enrollee, 8: Wi-Fi Auth Type is wrong (failure while connecting to the Enroller), 9: Wi-Fi Encryption Type is wrong (failure while connecting to the Enroller), 13-254: Reserved, 255: Unknown error)
Connect	cn	array of integer		RW	Yes	Indicates an array of connection types that trigger an attempt to connect to the Enroller to start (1: Wi-Fi, 2: Other transport to be added in a future (e.g. BLE))

Easy Setup - Wi-Fi Conf. Resource



Contains Wi-Fi-related properties

Resource Name	Supported Interface	Example URI	Resource Type	CRUDN permission
Wi-Fi Conf.	Read Write, Baseline	/example/WiFiConfResURI	oic.r.wificonf	RU

Property	Property Name(key)	Value Type	Value Rule	Access Mode	M/O	Description
Supported Wi-Fi Mode Type	swmt	array of	enum	R	М	Indicates supported Wi-Fi mode types. It can be multiple.
		string				(i.e. "A", "B", "G", "N", "AC")
Supported Wi-Fi Freq.	swf	array of		R	М	Indicates supported Wi-Fi Frequency by Enrollee. Can be multiple.
		string				(i.e. "2.4G", "5G")
Target	tnn	string		RW	M	Indicates SSID of Wi-Fi AP i.e. Enroller.
Network Name						
Credential	cd	string		RW	M	Indicates credential information of Wi-Fi AP (password used to connect to enroller).
Wi-Fi Auth Type	wat	string	enum	RW	М	Indicates Wi-Fi Auth Type
						(i.e. "None", "WEP", "WPA-PSK", "WPA2-PSK")
Wi-Fi Encryption Type	wet	string	enum	RW	М	Indicates Wi-Fi Encryption Type
						(i.e. "None", "WEP_64", "WEP_128", "TKIP", "AES", "TKIP_AES")
Supported Wi-Fi Auth Type	swat	array of	enum	R	М	Supported Wi-Fi Auth types. Can be multiple.
		string				("None", "WEP", "WPA_PSK", "WPA2_PSK")
Supported Wi-Fi Encryption Type	swet	array of	enum	R	М	Supported Wi-Fi Encryption types. Can be multiple.
		string				("None", "WEP-64", "WEP_128", "TKIP", "AES", "TKIP_AES")

Easy Setup - Dev Conf. Resource



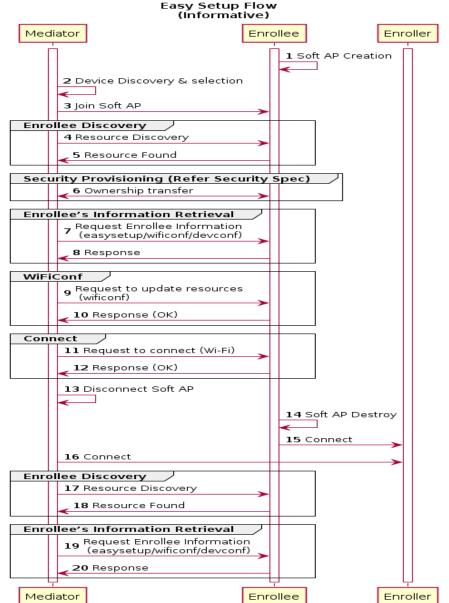
- Store all device configuration required in easy setup process
- Store a device name used in easy setup process

Resource Name	Supported Interface	Example URI	Resource Type	CRUDN permission
Device Conf.	Read Only, Baseline	/example/DevConfResURI	oic.r.devconf	RU

Property	Property Name(key)	Value Type	Value Rule	Access Mode	M/O	Description
Device Name	dn	one of: string or		R	M	Indicates a pre-configured device name in language indicated by 'dl' in /oic/con. or
		array of object				An array of objects where each object has a 'language' field (containin g an IETF RFC 5646 language tag) and a 'value' field containing the preconfigured device name in the indicated language.
						The pre-configured device name is presented by enrollee to mediator d uring easy-setup process.

Example Easy Setup Flow (informative)





Step1: Enrollee enables SoftAP

Steps 2-3: Mediator connects via the SoftAP

Enrollee Discovery: Steps 4-5:

Mediator discovers the Enrollee OCF Resources

Security Provisioning: Step 6:

Ownership Transfer

Enrollee Information Retrieval: Steps 7-8:

Mediator Retrieves Configuration Resources

Wi-Fi Configuration: Steps 9-10:

Mediator Updates Configuration Resources

Network Connect: Steps: 11-16

Mediator instructs Enrollee to connect to configured

Wi-Fi

SoftAP disconnect and disablement

Enrollee Discovery and Retrieval: Steps 17-20:

Mediator discovers via Wi-Fi network

Copyright © 2019 Open Connectivity Foundation, Inc. All Rights Reserved.

July 15, 2019 67



OCF Specification Overview Security Specification

OCF 2.0.1 Release







- OCF is concerned with
 - Device Identity (Immutable, Unique, Attestable)
 - Onboarding (including Authentication, Authorization, & Auditing (AAA))
 - Confidentiality (Protect data and communications)
 - Integrity (Resources, device state, and transitions are all managed)
 - Available (not only at the device level but also secured so they don't impact the networks within which they operate)
 - Lifecycle Management (Including secure software update and verifications mechanisms)
 - Future Security (Looking at credential types, algorithms, and adapting to changes in the security landscape as it relates to the security of OCF devices, now and in the future)
- OCF key management supports device protection and authentication
- OCF uses Access Control Lists (ACLs) to manage authorization
- Secure device ownership transfer helps prevent attacks when devices are added to the network

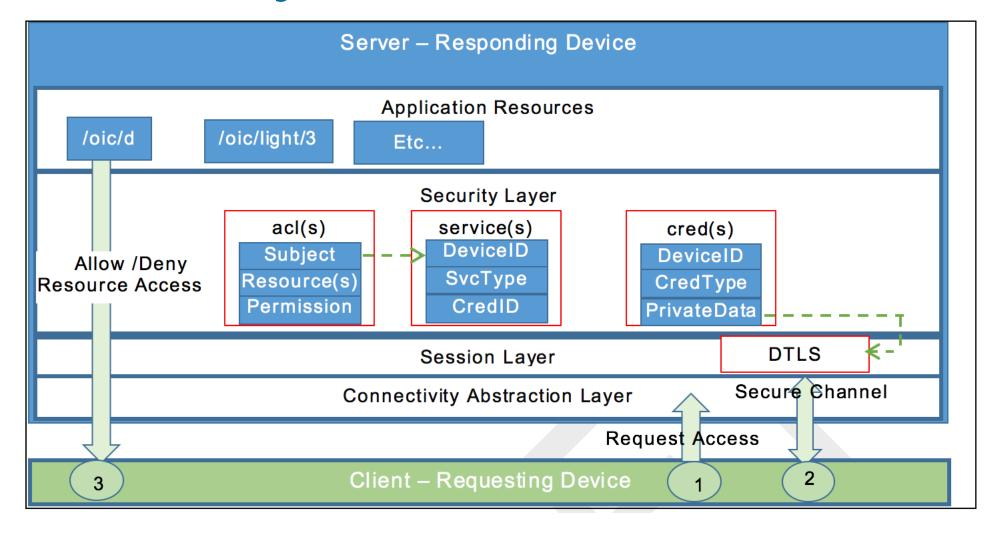
Security Principals



- Resources: a data structure that defines the types, data and interfaces of a device; each can be Created/Retrieved/Updated/Deleted or to which Notification can be set based on appropriate access control
- Access Control Entries (ACEs) and Access Control Lists (ACLs) are entries and collections, respectively, of permissions granting one device access to a Resource.
- Onboarding Tools (OBTs) are OCF Devices that help bring other OCF Devices into the local network. The OBTs are collections of services, some of those are listed below:
 - Access Manager Service (AMS) creates and verifies access control permissions.
 - Credential Management Service (CMS) is the name and resource type for a device which is granted permission to create and manage security credentials.
 - Mediator provisions the OCF Device with information necessary for remote service management.
- Secure Virtual Resources (SVRs) are special security resources with severely restricted permissions and access management.



How OCF Security Protects Device Resources:





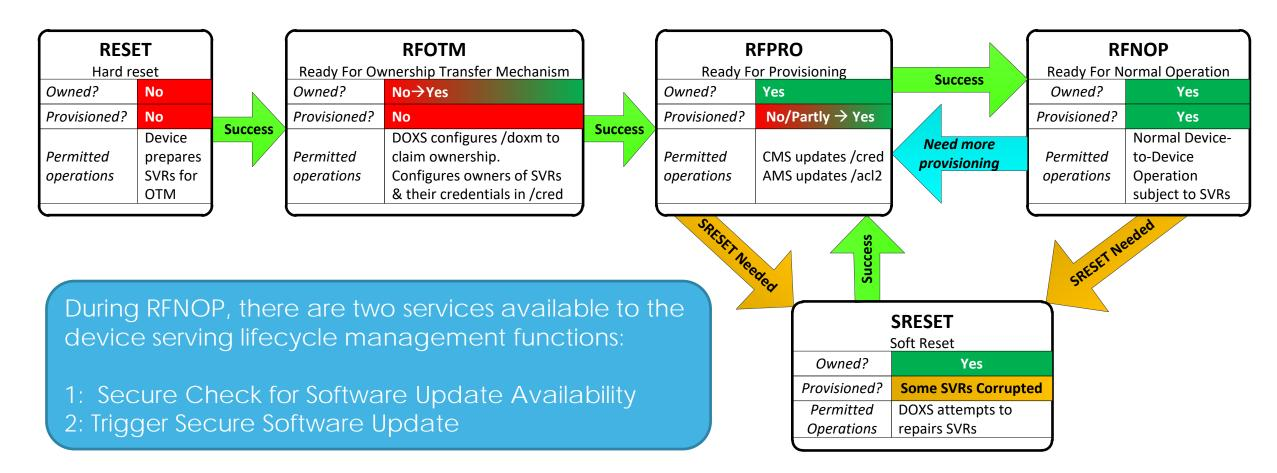
Simplified Onboarding Sequence

- Unowned Device boots
- Discovery (unsecured):
 - DOXS sends multicast to discover unowned devices
 - Unowned devices reply, including list of supported OTMs
- Ownership Transfer:
 - DOXS selects and configures this OTM to the new device no TLS
 - DOXS & unowned Device perform OTM, inc. TLS handshake
 - DOXS configs SVRs to authorize itself, CMS and AMS
 - Device is now owned!
- Provisioning:
 - CMS provisions credentials, AMS provisions access policies
 - Device is now provisioned and can commence normal operation
- Normal Operation:
 - Credentials and/or access policies can be updated by returning to Provisioning

TLS or no TLS







Device can transition to **RESET** from any state (these transitions are not shown)

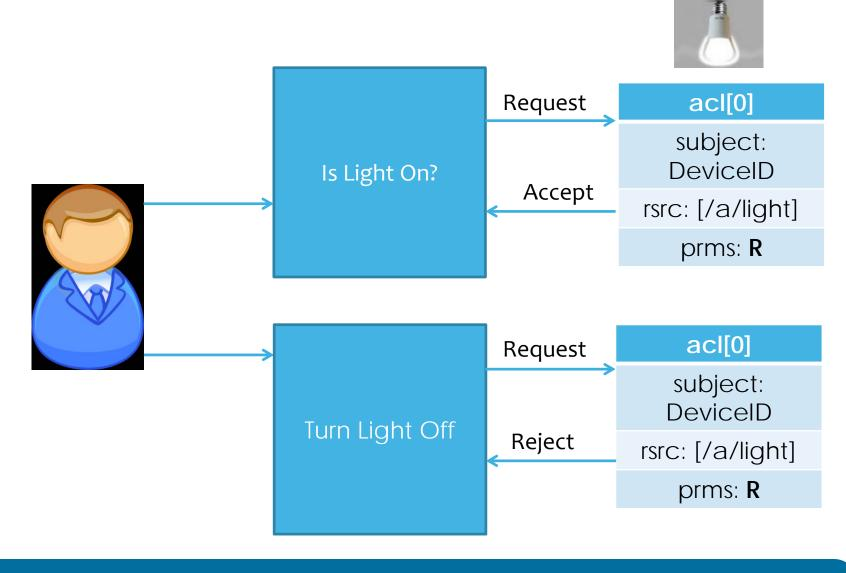




- OCF devices can support the use of both symmetric and asymmetric credentials for establishing secure communication
 - Symmetric Key is mandatory
 - Certificates public/private keys are supported.
- Missing credentials could be procured from a CMS
- Credentials may have an expiration period
 - Expired credentials can be refreshed







Access Control



- Protect Resources of the OCF Server to control CRUDN access for entity requesting access
 - Any request to the OCF Server is subject to ACL(Access Control List) policy check
 - ACE (Access Control Entry) policy applies to a OCF Server hosted Resource
 - Each ACE has a permission which allows read or write operation
- Two type of access control mechanism are supported:
 - Subject-based access control (SBAC)
 - ACE specifies the identity of requestor
 - Role-based Access Control (RBAC)
 - ACE specifies the role to accept of the entity requesting access
- ACL can be changed/updated via the AMS
 - Wildcards are supported to ease ACL management
- ACL policies applies only at the OCF server side

Security Virtual Resource (SVR)



- OCF defines SVRs (Security Virtual Resource) to perform OCF security related functionality
 - "Virtual" is an artefact of legacy resource naming. It is in fact a full-fledged OCF resource
- Device Ownership Transfer Resource (/oic/sec/doxm) manage Device Ownership status
- Provisioning Resource (/oic/sec/pstat) manage Device Provisioning status
- Credential Resource (/oic/sec/cred) manages Device credentials
 - Credential Resource is used for establishing secure communication
 - Subject ID is used to verify identity of the OCF Devices and can be matched to ACLs
- Access Control List (/oic/sec/acl) manages the Access Control Entry for the Resource Server
 - Access Manager ACL (/oic/sec/amacl) Resource specified an AMS to enforce ACL
 - Signed ACL (/oic/sec/sacl) Resource to sign ACL policies

Security Virtual Resource (SVR)



oic.r.acl2 Resource

aclist2 rowneruuid

oic.r.acl Resource

aclist rowneruuid

oic.r.amacl Resource

resources

oic.r.sacl Resource

aclist2

signature

oic.r.doxm Resource

oxm
oxmsel
sct
owned
deviceuuid
devowneruu
id
rowneruuid

oic.r.cred Resource

creds rowneruuid oic.r.pstat Resource

dos isop cm tm om

sm rowneruuid oic.r.roles

roles

oic.r.crl Resource

crlid thisupdate crldata





- Secured communications between OCF Devices are protected against eavesdropping, tampering, and message replay.
- Unicast messages are secured using DTLS or TLS. Multicast messages are not secured.
- All communications are signed and encrypted.
- Communicating devices are required to authenticate each other.
 Communicating devices need to have useable credentials to talk to each other. If they are missing, the devices could contact the CMS to get them.

Independent improvements to Baseline

"Purple"
Enhanced Device
robustness requirements

"Black" OCF PKI Certificates Required

"Blue"
OCF Certification Status
Check at Onboarding Time

Self-signed Certificatebased Onboarding

3 New Security Profiles for OCF 2.0



- Optional and Certifiable improvements to Baseline Security Profile
 - Black, Blue and Purple require an audited CA, and include significant improvements to Device security such as hardware key storage, improved cipher suite support, etc.
 - A Device may be certified as conforming to any combination of Profiles.
 (e.g. Blue & Purple; Black only; Black & Blue & Purple; etc.)
- Interoperable: Devices of different Profiles can co-exist and interoperate.
- Cryptographically Attestable: Certificate extensions allow encoding of security attributes and OCF certification information.
- Consistent: No change to OCF branding due to Security Profiles.

Baseline Security

Shared Key Onboarding Anonymous Onboarding

Manufacturer Incentives to Use Security Profiles



- Purple: Manufacturer building a Device with requirement for measured boot and secure SW update, to improve device integrity (e.g. connect to cloud, healthcare or government).
- Black: Manufacturer wishing to require use of OCF PKI, which ensures certificates are signed by OCF PKI, and meet OCF Certificate Policy.
- Blue: Manufacturer wishing to use its own (or other non-OCF) CA, which must conform to OCF-defined CA vetting criteria.

"Purple"
Enhanced Device
robustness requirements

"Black" OCF PKI Certificates Required

"Blue"
OCF Certification Status
Check at Onboarding Time





- The **BLACK** profile requires use of the OCF PKI, using certificates that all share a common OCF root. Issuance of a black-profile Certificate requires that the Device has passed OCF certification, and requires that the CA issuing the certificates undergoes a successful audit of their CA process (OCF Certificate Policy based on WebTrust for Certificate Authorities v2.1).
- The **BLUE** profile has certificates issued by CAs that have passed a successful audit of their CA process. The Certification Status of the Device is verified at onboarding time against the OCF's Certification Management System. Currently, an extensible model for distributing audited CA's public roots to the OBTs is under design, but shorter-term, a list of vetted Roots can be found in the OCF Security Specification.
- The PURPLE profile adds some additional attestations that the manufacturer is asserting, related to the integrity of the device. These attestations are on file with the OCF Certification Working Group, and are identified specifically inside the Certificate.
- For further details on the granular differences between these profiles, please see the OCF Security Specification v2.0.1





- Some security practices fall outside of our ability to test as part of OCF certification process.
- These are included in the Best Practices section of the Security specification. This section is not intended to be comprehensive, but is intended to provide guidance.
- Certification process requires signing of an OCF Attestation Document, which addresses specific security practices to which the manufacturer asserts compliance.



Infrastructure: Bridging Specification

Overview







- Specifies a framework for Asymmetric / Symmetric translation between devices in OCF and non-OCF ecosystems.
 - In <u>symmetric bridging</u>, a bridge device exposes OCF Server(s) to another ecosystem and exposes other ecosystem's server(s) to OCF. In <u>asymmetric bridging</u>, a bridge device exposes OCF Server(s) to another ecosystem or exposes another ecosystem's server(s) to OCF, but not both.
- Specifies general requirements for translation between OCF and non-OCF ecosystems
 - Requirements for resource discovery, message translation, security, etc.
- Specifies specific requirements for translation between OCF and specific ecosystems
 - Current spec supports AllJoyn (Symmetric Bridging), support for other ecosystem will be added soon
 - Requirements for mapping core resources, propagating errors, and algorithmically translating custom resource types.
 - OCF to AllJoyn Mapping specification for translating well-known resource types.



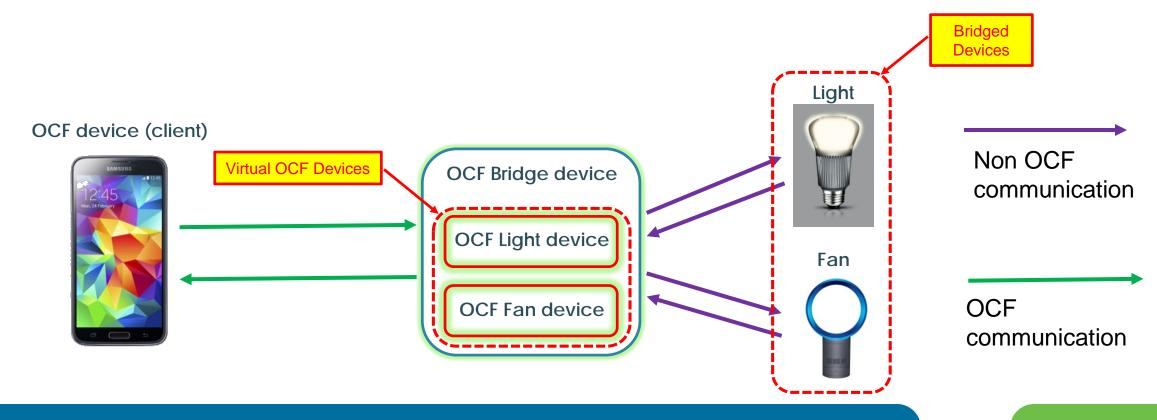


- An OCF Bridge is a device that represents one or more non-OCF Devices (Bridged Devices) as "Virtual OCF Devices" on the OCF network and represents one or more OCF-Devices as "Virtual Bridged Devices" on non-OCF network
- The Bridged Devices themselves are out of the scope of OCF.
- The "regular" OCF Device and the Virtual OCF Device are exactly same except that the Virtual OCF Device has "oic.d.virtual" as its rt value.
- An OCF Bridge Device is indicated on the network with an "rt" of "oic.d.bridge". When such a device is discovered, its discoverable Resources would describe the devices that it bridges.



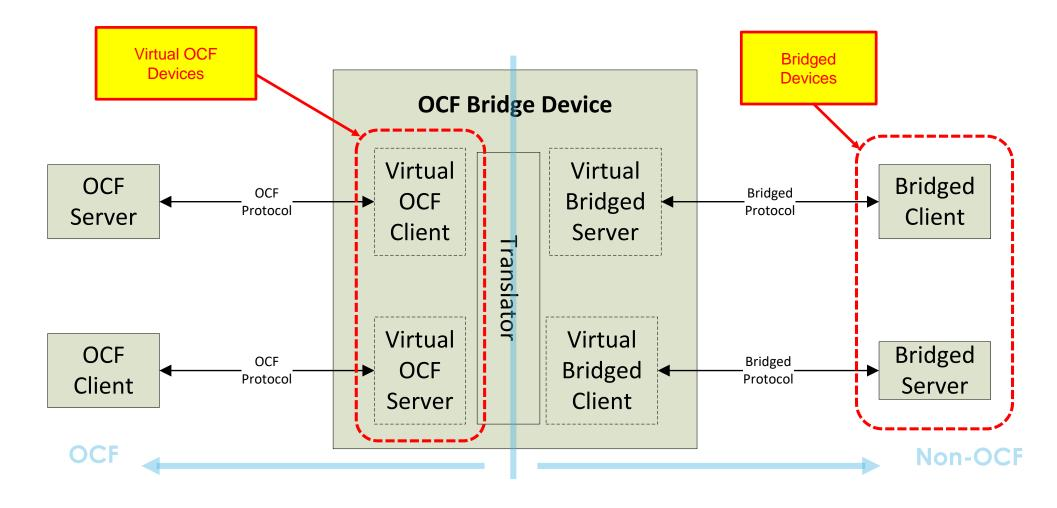
OCF Bridge - Definition

- Bridging example (Asymmetric Server Bridge)
 - Light and Fan are non-OCF Devices
 - Light and Fan are exposed as "Virtual OCF Devices" to OCF Devices by OCF Bridge Device





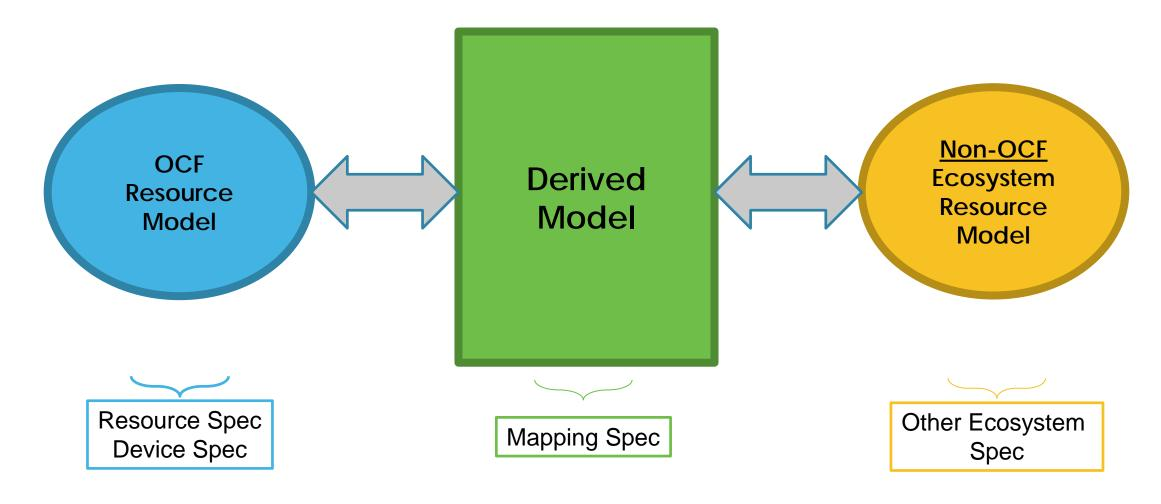
Bridging Concept - Operation





Bridging Concept - Data Model









- OCF Bridge needs to be a trusted entity as it translates message payloads.
- OCF Bridge itself and all Virtual Devices that it exposes must be onboarded (transfer of ownership) and provisioned for secure operation.
- Each Virtual Device exposed by the OCF Bridge must implement the security requirements of the ecosystem that it is connected to.
- Bridging specifies mechanisms to selectively block communications between the OCF Bridge and OCF Devices and between the OCF Bridge and Bridged Devices. This fine-grained control enables an administrator to control communications across ecosystems that may not have similar security capabilities.



Bridges:
Derived Modeling - OCF to AllJoyn Mapping

Overview







- Models the interworking between OCF and AllJoyn
- Makes use of derived model syntax as defined (with some small changes) in the OCF White Paper here: https://www.iab.org/wp-content/IAB-uploads/2016/03/OCF-Derived-Models-for-Interoperability-Between-IoT-Ecosystems_v2-examples.pdf
- Predicated on OCF being the superset model; so any Device Types and Resource Types (as equivalents to AllJoyn interfaces) that were missing from OCF were defined in the equivalent OCF Specifications.
- Defines the mapping in terms of:
 - Device Type equivalency
 - Resource <-> Interface equivalency
 - Detailed Property by Property mapping on a per Interface Basis (Derived Models)





Derived models use standard JSON schema syntax. Fundamentally, derived models provide a conversion mapping between OCF data models and the data models in AllJoyn.

```
"asa.environment.targethumidity": {
                                                                                AllJoyn Interface Name
   "type": "object",
   "properties": {
   "targetvalue": {
     "type": "number",
                                                                                AllJoyn Property Name
     "description": "Measured value",
     "x-ocf-conversion": {
     "x-ocf-alias": "oic.r.humidity,oic.r.selectablelevels",
     "x-to-ocf":
                                                                                                   OCF Equivalent Resource Type
      "if minvalue != maxvalue, ocf.desiredhumidity = targetvalue; ocf.targetlevel = selectablehumiditylev
      "if minvalue == maxvalue, ocf.targetlevel = targetvalue."
                                                                                                                                                                               To OCF
                                                                                                                                                                                 Block
     "x-from-ocf":
      "if x-ocf-alias == oic.r.humidity, targetvalue = desiredhumidity.",
       "if x-ocf-alias == oic.r.selectablelevels, targetvalue = targetlevel."
                                                                                                                                                                            From OCF
                                                                                                                                                                                 Block
```



Device Type Equivalency

Classification	ASA Device Type	OCF Device Type	OCF Device Type ID
	Air Conditioner	Air Conditioner	oic.d.airconditioner
	AirPurifier	Air Purifier	oic.d.airpurifier
	AirQualityMonitor	Air Quality Monitor	oic.d.aqm
Air Care	Dehumidifier	Dehumidifier	oic.d.dehumidifier
	Humidifier	Humidifier	oic.d.humidifier
	ElectricFan	Fan	oic.d.fan
	Thermostat	Thermostat	oic.d.thermostat
	Clothes Washer	Washer	oic.d.washer
Fabric Care	Clothers Dryer	Dryer	oic.d.dryer
	Clothers Washer-Dryer	Washer-Dryer	oic.d.washerdryer
	Refrigerator	Refrigerator	oic.d.refrigerator
Food Preservation	Ice Maker	Ice Maker (Resource)	oic.r.icemaker
	Freezer	Freezer	oic.d.freezer
	Oven	Oven	oic.d.oven
Food Propagation	Cooktop	Cooktop	oic.d.cooktop
Food Preparation	Cookerhood	Cooker Hood	oic.d.cookerhood
	Foodprobe	Food Probe	oic.d.foodprobe
Dish Care	Dishwasher	Dishwasher	oic.d.dishwasher
Floor Care	Robot Cleaner	Robot Cleaner	oic.d.robotcleaner
Entertainment	TV	Television	oic.d.tv
Entertainment	Set Top box (STB)	Set Top Box	oic.d.stb

 Yellow highlights identify Device Types that were added to support equivalency



Interface to Resource Mapping

AllJoyn Interface	OCF Resource Type Name	OCF Resource Type ID	OCF Interface(s)
Environment.CurrentAirQuality	Air Quality Collection	oic.r.airqualitycollection	oic.if.s
Environment.CurrentAirQualityLevel	Air Quality Collection	oic.r.airqualitycollection	oic.if.s
Environment.CurrentHumidity	Humidity	oic.r.humidity	oic.if.s
Environment.CurrentTemperature	Temperature	oic.r.temperature	oic.if.s
Environment.TargetHumidity	Humidity	oic.r.humidity, oic.r.selectablelevels	oic.if.a
Environment.TargetTemperature	Temperature	oic.r.temperature	oic.if.a
Operation.AudioVolume	Audio Controls	oic.r.audio	oic.if.a
Operation.Channel	Not mapped		•
Operation.ClimateControlMode	Mode	oic.r.mode	oic.if.a
	Operational State	oic.r.operational.state	oic.if.s
Operation.ClosedStatus	Door	oic.r.door	oic.if.s
Operation.CycleControl	Operational State	oic.r.operational.state	oic.if.s
Operation.FanSpeedLevel	Air Flow	oic.r.airflow	oic.if.a
Operation.HeatingZone	Heating Zone Collection	oic.r.heatingzonecollection	oic.if.s
Operation.HvacFanMode	Mode	oic.r.mode	oic.if.a
Operation.OnOffStatus	Binary Switch	oic.r.switch.binary	oic.if.s
Operation.OvenCyclePhase	Operational State	oic.r.operationalstate	oic.if.s



OCF Specification Overview Device and Resource Modeling

OCF 2.0 Release



Resource Specification



- List of reusable resources that are used in an OCF Device
 - More than 100 Resource Types defined as of OCF 2.0 enabling Smart Home, Healthcare, and Industrial
 applications.
 - All Resource Types build on the Core definitions
- Each resource definition contains:
 - unique identifier (rt)
 - Identification of the default interface and other supported interfaces
 - List of supported methods
 - List per method the JSON schema defining the supported payload
 - Detailed list of the Property(-ies) the resource exposes

Resources are specified in RESTful API Modelling Language (RAML) and OpenAPI (formerly known as 'Swagger 2.0')

See https://oneiota.org for the complete set of OCF defined Resource Types



Defined Resource Types - OIC 1.1 to OCF 1.3.1

Resource Types	Use Case	
Air Flow	- Indoor Environment Control	
Air Flow Control		
Battery	Device Control	
Binary switch	Device Control	
Brightness		
Colour Chroma	- Lighting Control	
Colour RGB	Lighting Control	
Dimming		
Door	Indoor Environment Control	
Energy Consumption	 Energy Management 	
Energy Usage		
Humidity	Indoor Environment Control	
Icemaker	Device Control	

Resource Types	Use Case	
Lock	Koyloss Entry	
Lock Code	- Keyless Entry	
Mode		
Open Level	Device Control	
Operational State		
Ramp Time	Lighting Control	
Refrigeration Device Control		
Temperature Indoor Environment Co		
Time Period	Device Control	



Defined Resource Types - OIC 1.1 to OCF 1.3.1

Resource Type	Use Case	
Audio	TV, Home Entertainment	
Auto Focus	IP Camera	
Auto White Balance	IP Camera	
Automatic Document Feeder	Scanner Support	
Button	Device Control	
Colour Saturation	IP Camera	
DRLC	Smart Energy	
Energy Overload	Smart Energy	
Media	IP Camera	
Media Source List	TV, Home Entertainment	
Movement (Linear)	Robot Cleaner	
Night Mode	IP Camera	
PTZ	IP Camera	
Signal Strength	Proximity	

Sensor Resource Type	Use Case
Acceleration	
Activity Count	
Atmospheric Pressure	
Carbon Dioxide	
Carbon Monoxide	
Contact	
Glass Break	
Heart Rate Zone	Extended Sensor Set
Illuminance	
Magnetic Field Direction	(for a Generic Sensor Device)
Presence	
Radiation (UV)	
Sleep	
Smoke	
Three Axis	
Touch	
Water	



Defined Resource Types - OIC 1.1 to OCF 1.3.1

Resource Type	Use Case	
Air Quality	Indoor Environment Control	
Air Quality Collection	Indoor Environment Control	
Consumable	Device Control	
Consumable Collection	Device Control	
Delay Defrost	Energy Star	
Ecomode	Device Control	
Heating Zone	Device Control	
Heating Zone Collection	Device Control	
Selectable Levels	Device Control	
Value Conditional	Notifications	

Resource Type	Use Case	
Battery Material	Device Control	
Brewing	Device Control	
Colour Space Coordinates	Lighting Control	
Colour Temperature	Lighting Control	
Colour Hue/Saturation	Lighting Control	
Energy	Energy Star	
Energy Generation	Energy Star	
Foaming	Device Control	
Grinder	Device Control	
Liquid Level	Device Control	
Vehicle Connector	Device Control	
Time Stamp	Multiple	





Resource Type	Use Case
3D Printer	Device Control
Blood Pressure	Personal Health
Body Mass Index	Personal Health
Body Fat	Personal Health
Body Fat Free Mass	Personal Health
Body Location	Personal Health
Body Location Temperature	Personal Health
Body Soft Lean Mass	Personal Health
Body Water	Personal Health
Glucose	Personal Health
Glucose Carbohydrates	Personal Health
Glucose Exercise	Personal Health
Glucose HbA1c	Personal Health

Resource Type	Use Case	
Glucose Health	Personal Health	
Glucose Meal	Personal Health	
Glucose Medication	Personal Health	
Glucose Sample Location	Personal Health	
Glucose Tester	Personal Health	
ORFID Station	Smart Factory	
ORFID Tag	Smart Factory	
Power Source	Energy Star	
Print Queue	Device Control	
Pulse Rate	Personal Health	
Sensor Properties	Generic Sensor Modeling	
User ID	Personal Health	



Device Specification

Overview





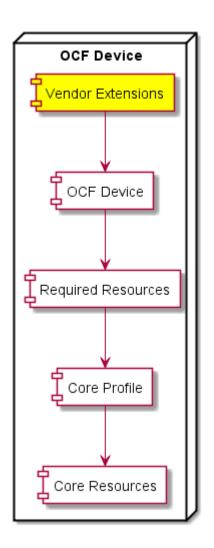


- Specifications are split into 2 documents:
 - Device specification (per vertical Annexes if needed)
 - Resource specification (vertical agnostic)

The Device specification uses the resources defined in the resource specification

Device Specification

- Contains profiles of
 - Core specification
 - Security specification
- Contains list of OCF devices
- Each OCF device definition contains:
 - Human friendly name
 - unique identifier (rt) in the form oic.d.<thing>





Exposure of an OCF Device Type is Mandatory. If an OCF Server hosts an OCF known device then it shall follow all normative requirements in the Device Specification applicable to that Device.



- All OCF devices are grouped into Device Categories based on the Universal Device Classification (UDC) that was developed by LBNL.
 - https://etaintranet.lbl.gov/sites/default /files/lbnl-classificationv1.pdf



Device Category Name	Description		
LBNL Categories			
Space Conditioning	Heating and cooling systems		
Lighting			
Appliance	Also known as "white goods"; covers major appliances only.		
Electronics	Personal electronics		
Miscellaneous	Small appliances, other		
Infrastructure	Physical building and infrastructure		
Transportation	Vehicles, fixed devices that provide movement (e.g. Escalators)		
Other			
OCF Added Categories			
Fitness	Includes lifestyle		
Medical			
Personal Health			





- A vertical may specify a set of Resources that are mandatory to expose on a specific Device Type.
 - Note: a Device is free to expose any number of optional resources that it requires
 - Currently defined verticals: Smart Home, Healthcare, Industrial
- The complete set of Device Types and any associated mandatory resources that exist for a vertical are all available in GitHub:
 - https://github.com/openconnectivityfoundation/devicemodels/blob/ master/oic.devicemap-content.json



Some Example Device Types

Category	Name	Device Type	Mandatory Resources
Appliance	Refrigerator	oic.d.refrigerator	Temperature (x2)
Electronics	3D Printer	oic.d.3dprinter	Binary Switch, 3D Printer, Temperature, Printer Queue, Operational State
Miscellaneous	Optical Augmented RFID Reader	oic.d.orfid	RFID Tag, RFID Station
Personal Health	Body Scale	oic.d.bodyscale	Body Scale Atomic Measurement

Note: All defined Device Types are of the form "oic.d.<thing>" where <thing> is a single alphanumeric string (lower case [a..z],[0..9] only) no more than 24 characters in length giving a total maximum length of the Device Type of 32 characters





Friendly Name	Device Type
3D Printer	oic.d.3dprinter
Air Conditioner	oic.d.aircondition er
Air Purifier	oic.d.airpurifier
Air Quality Monitor	oic.d.airqualitymo nitor
Battery	oic.d.battery
Blind	oic.d.blind
Blood Pressure Monitor	oic.d.bloodpressur emonitor
Body Scale	oic.d.bodyscale
Body Thermometer	oic.d.bodythermo meter
Camera	oic.d.camera
Clothes Dryer	oic.d.dryer
Clothes Washer	oic.d.washer
Clothes Washer/Dryer	oic.d.washerdryer

Friendly Name	Device Type
Coffee Machine	oic.d.coffeemachine
Cooker Hood	oic.d.cookerhood
Cooktop	oic.d.cooktop
Dehumidifier	oic.d.dehumidifier
Dishwasher	oic.d.dishwasher
Door	oic.d.door
Electric Meter	oic.d.electricmeter
Electric Vehicle Charger	oic.d.electricvehiclech arger
Energy Generator	oic.d.energygenerator
Fan	oic.d.fan
Food Probe	oic.d.foodprobe
Freezer	oic.d.freezer
Garage Door	oic.d.garagedoor
Generic Sensor	oic.d.sensor

Friendly Name	Device Type
Glucose Meter	oic.d.glucosemet er
Grinder	oic.d.grinder
Humidifier	oic.d.humidifier
Humidifier	oic.d.humidifier
Kettle	oic.d.kettle
Light	oic.d.light
Microwave Oven	oic.d.microwave
Optical Augmented RFID Reader	oic.d.orfid
Oven	oic.d.oven
Printer	oic.d.printer
Printer (Multi- Function)	oic.d.multifunction printer
Receiver	oic.d.receiver





Friendly Name	Device Type
Refrigerator	oic.d.refrigerator
Robot Cleaner	oic.d.robotcleaner
Scanner	oic.d.scanner
Security Panel	oic.d.securitypane I
Set Top Box	oic.d.stb
Smart Lock	oic.d.lock
Smart Plug	oic.d.smartplug
Steam Closet	oic.d.steamcloset
Switch	oic.d.switch
Television	oic.d.tv
Thermostat	oic.d.thermostat
Water Heater	oic.d.waterheater
Water Valve	oic.d.watervalve

Friendly Name	Device Type
Window	oic.d.window

Items in red are new in OCF 2.0

Thank you!



- Access the OCF specifications <u>https://openconnectivity.org/resources/specifications</u>
- Contact OCF at <u>admin@openconnectivity.org</u>



References







Where can I find the specifications and Resource Type definitions? <u>OCF Specifications:</u>

• https://openconnectivity.org/developer/specifications

Resource Type Definitions

- Core Resources: https://github.com/openconnectivityfoundation/core
- Core Extension Resources: https://github.com/openconnectivityfoundation/core-extensions
- Bridging Resources: https://github.com/openconnectivityfoundation/bridging
- Security Resources: https://github.com/openconnectivityfoundation/security-models
- Vertical Resources and Derived Models: https://oneiota.org/documents?filter%5Bmedia_type%5D=application%2Framl%2Byaml

