

OCF Specification Introduction and Overview

October 2019







This Specification Overview document is for informational purposes only. It has not been adopted in full or in part by the Open Connectivity Foundation, and should not be relied upon for any purpose other than for review of the information contained herein. This document is subject to change, and the Open Connectivity Foundation and its members reserve the right without notice to you to change any or all portions hereof, delete portions hereof, make additions hereto, discard this document in its entirety or otherwise modify this document at any time. You should not and may not rely upon the contents of this document in any way, including but not limited to for the development of any products or services. In order to be considered a certified product, among other requirements, a product or service must be compliant with Final Specification of the Open Connectivity Foundation. To the extent this document references all or portions of a Draft or Final Specification of the Open Connectivity Foundation, or information related thereto, such references are made solely for informational purposes. This document is not a Draft or Final Specification of the Open Connectivity Foundation. Neither this document nor any of its contents is subject to or related to any licensing grants or commitments contained in the Open Connectivity Foundation Intellectual Property Rights (IPR) Policy or elsewhere. This document may contain or make reference to logos, brands, names, or other works of Open Connectivity Foundation, its members, or other third parties. The OCF logo is a trademark of Open Connectivity Foundation, Inc. in the United States or other countries. Other brands, names, or works contained herein may be claimed as the property of others. Any copying or other form of reproduction and/or distribution of this document or these works is strictly prohibited.

Table of Contents



- Fundamentals of OCF
- Technical Principles for an Internet of Things Ecosystem
- Introduction to the Open Connectivity Foundation
- OCF Specification Overview
 - Core Framework
 - Core Extension: OCF Cloud
 - Core Extension: Wi-Fi Easy Setup
 - Security
 - Bridging
 - OCF to AllJoyn Mapping
 - OCF to OneM2M Mapping
 - OCF to Zigbee Mapping
 - Resource Type
 - Device Profile



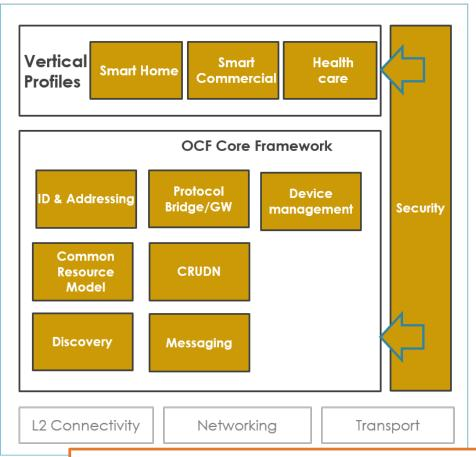
Core Fundamentals of OCF



Core Framework Fundamentals Building Blocks



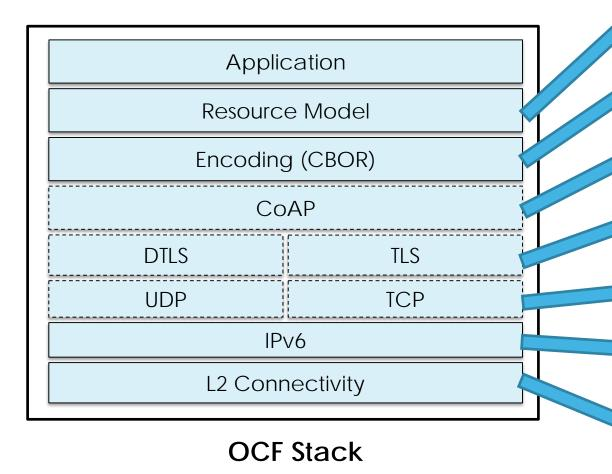
Enable the development of vertical profiles (e.g. Smart Home, Smart Commercial) while maintaining fundamental interoperability via an Architecture that is scalable from resource constrained devices to resource rich devices



- 1 **Discovery:** Common method for device discovery (Multicast CoAP to All OCF Nodes Address)
- 2 Messaging: Constrained device support as default (IETF CoAP) as well as protocol translation via bridges
- 3 Common Resource Model: Real world entities defined as data models (resources)
- CRUDN: Simple Request/Response mechanism
 with Create, Retrieve, Update, Delete, and Notify
 operations
- (5) ID & Addressing: Device Identifiers and OCF URIS (map to transport protocol)
- 6 Protocol Bridge: Framework provided by the Bridging Specification

Security is fundamental to the OCF ecosystem and applies to all elements

Core Framework Fundamentals Realized in the Protocol Stack



Common Resource Model defined using Open API 2.0

Concise representation on the wire (binary encoded JSON)

Constrained device support via use of CoAP as the transport layer

Secure connection

Connectionless or Connection Oriented

IPv6 as the harmonization layer

Agnostic of underlying physical layer technology (Wi-Fi, Ethernet, Thread)



Security Fundamentals of OCF



Secure device lifecycle

Secure operation

...is our end goal

Our objectives:

- ✓ Confidentiality
- ✓ Integrity
- ✓ Availability

The risks we face:

- Message interception/forgery
- Spoofing/privilege escalation
- Denial of service
- Device hijack



How do we get there?

(D)TLS sessions used for non-discovery connections Authentication done as part of handshake

Randomized identity bound to credential:

- for PSK, identity is bound via 1-to-1 mapping
- for certificate, identity is in the Subject Name

Fine grained access control done for CRUDN operations on per-resource basis. Permission is denied by default

Wildcards and roles supported for scalability



^{* (}D)TLS = (Datagram) Transport Layer Security

^{*} PSK = Pairwise Secret Key

^{*} CRUDN = Create, Retrieve, Update, Delete, Notify

Secure device lifecycle

Secure provisioning

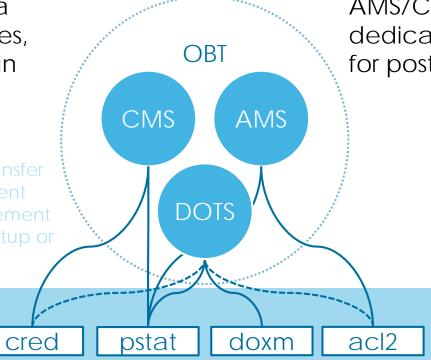
...is configuration of Security Virtual Resources by an authorized client, usually by the onboarding tool Onboarding tool has full ownership and control over device during the ownership transfer procedure, which ends with installation of an Owner Credential

SVRs contain sensitive data and require atomic updates, so all OCF devices maintain internal state machine

Onboarding tool (OBT) includes

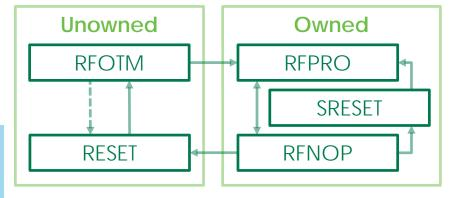
- DOTS for Device Ownership Transfer
- CMS for Credential Management
- AMS for Access Rights Management
- Mediator (optional) for Easy Setup or Device-to-Cloud provisioning

Main SVR



AMS/CMS have implicit control over their dedicated resources, and are responsible for post-onboarding provisioning

Device Provisioning Status (pstat) is updated by the OBT services to trigger the state machine transitions:





Technical Principles for an Internet of Things Ecosystem



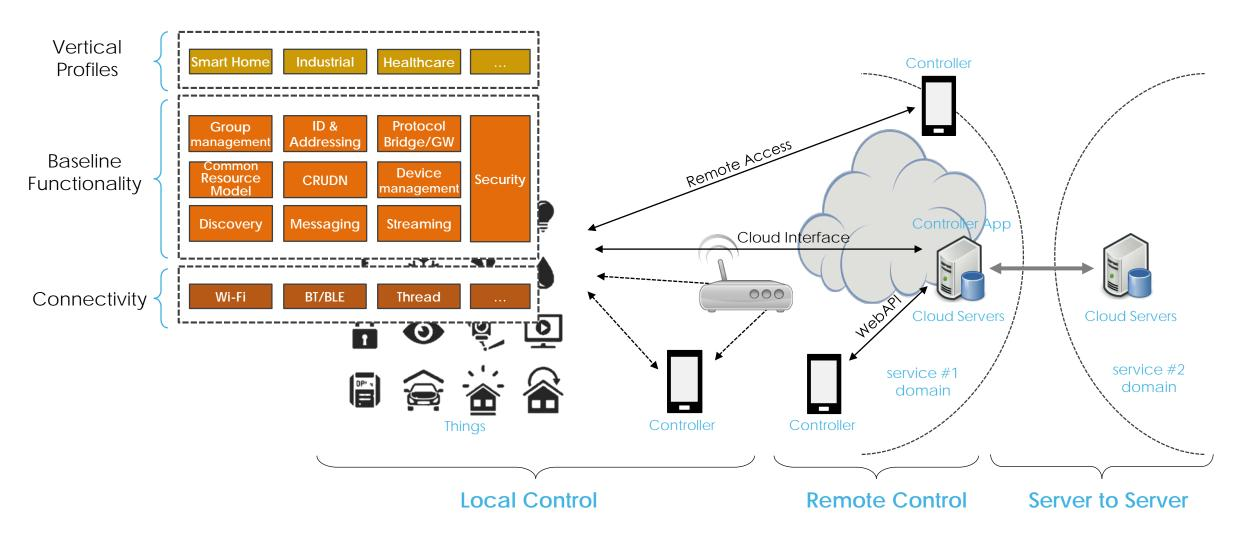


Introduction to the Open Connectivity Foundation





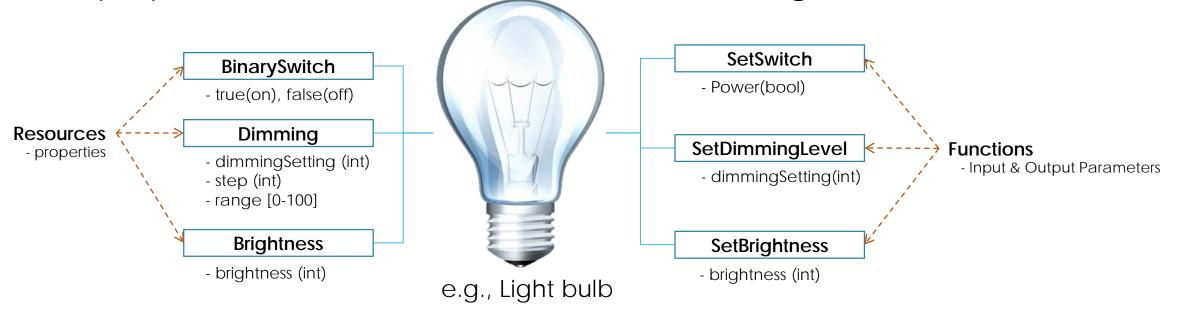
Scope of IoT



Approaches to definition of various Things



 By defining resources of things and its properties By defining functions/operations of things



- (no Verbs) + Objects*Fixed set of verbs (CRUDN) from transport layer will be used
- Resource model in RESTful Architecture (e.g., W3C, CSEP, etc.)

- (Verbs + Objects)
- RPC model

Support of Constrained Things

Class 2 Devices as Defined by RFC 7228

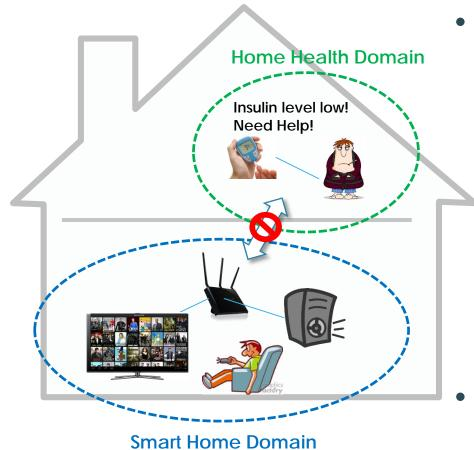


- Less overhead/Less Traffic
 - Minimize CPU Load, Memory impacts, Traffic and Bandwidth
 - Compact header
 - Binary protocol
 - Compressed encoding of payload

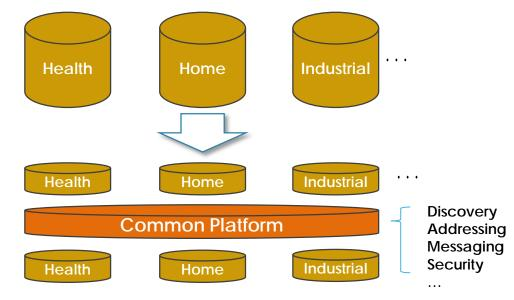
- Low Complexity
 - Simple Resource Model
 - > Short URI (Late Binding w/ resource type defined)
 - > Broad and Shallow Hierarchy

Support of Multiple Verticals





- Legacy vertical services usually designed as silos
 - → No common way to communicate among them

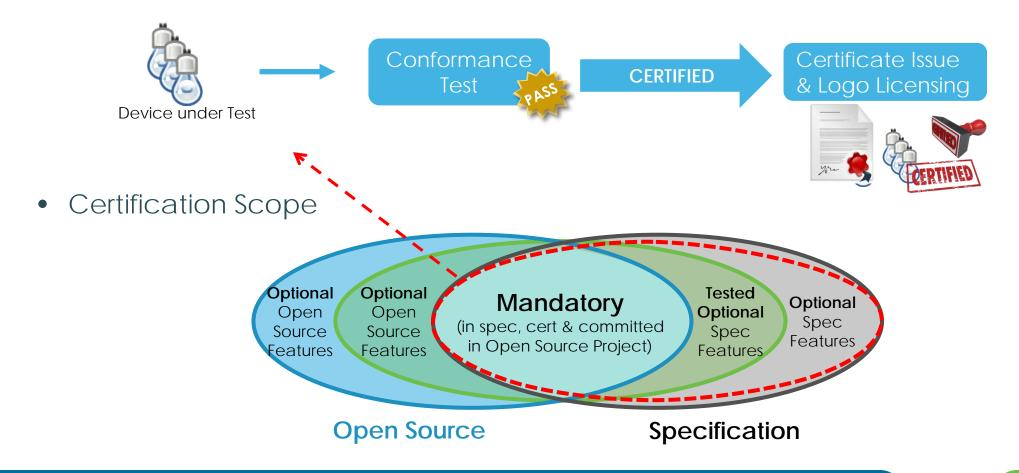


A common platform provides a foundation for vertical services to collaborate and interwork by providing common services and data models





Conformance test - Each device proves conformance to specifications



Licensing



- For Intellectual Property Rights(IPR) Policy: RAND-Z > RAND >> no IPR policy
- For Open Source: Apache 2.0 > Internet Systems Consortium (ISC)
- Due to the common nature of IoT connecting everything over the Internet, it's most critical for manufacturers to avoid a licensing risk
 - Everything connected could be at potential risk
- Offering manufacturer-friendly Licensing and IPR Policy enables growth of market by attracting both start-ups and large enterprises; such an IPR policy must be clear and readily understandable ensuring that the terms are offered by all member company IP holders.

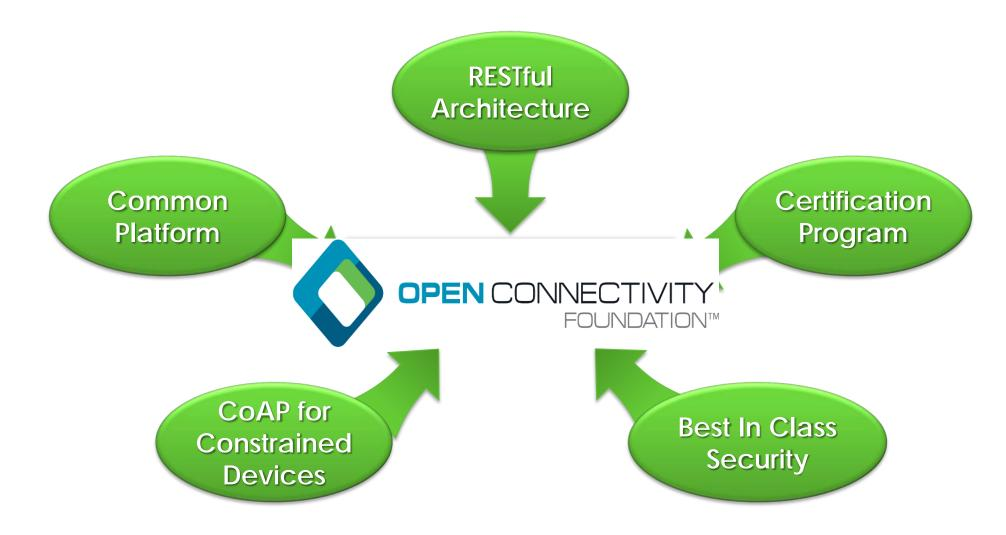


Introduction to the Open Connectivity Foundation













- Core Architecture
 - Fundamental resource framework
 - Discovery
 - CRUDN
 - Transport Binds
- Security
- Resource Models (vertical agnostic)
- Device Profiles
 - Smart Home
 - Health
 - Automotive
- Ecosystem Bridging





- Dedicated and optimized protocols for IoT (e.g. CoAP)
 - Specific considerations for constrained devices
 - Fully compliant towards RESTful architecture
 - Built-in discovery and subscription mechanisms
- Standards and Open Source to allow flexibility creating solutions
 - Able to address all types of devices, form-factors, companies and markets with the widest possibility of options
 - Open Source is just one implementation to solve a problem





- Certification testing for interoperability
 - Formal conformance testing for device validation to specifications
 - Plugfest testing for product interoperability
- Certification and Logo program
 - Products with the OCF Logo ensure OCF specifications are met
 - Logo reflects being part of an ecosystem of interoperable products



OCF Specification Overview



OCF Deliverables



Normative Specifications

See next slide

Resource Models via oneloTa

- Domain agnostic resources
- Derived models for Ecosystem Mapping
 - To date: OCF-AllJoyn (CDM 16.4), OCF-oneM2M, OCF-Zigbee (3.0)

Certification Procedures

- Test Policy (Certification Procedure Requirements Document)
- Test Plans and Test Cases (Certification Test Requirements Document)





Infrastructure

- Core Framework and Extensions
- Security
- Bridging
- Device Specification

Resource Model

- Resource Specification (reflects OneloTa content)
- Ecosystem Mapping Specifications (reflect OneloTa content):
 - OCF to AllJoyn
 - OCF to oneM2M
 - OCF to Zigbee





Where can I find the specifications and Resource Type definitions? OCF Specifications:

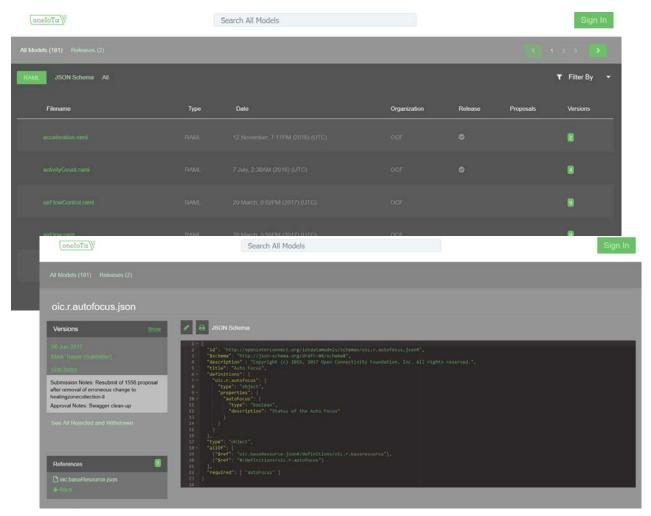
https://openconnectivity.org/developer/specifications

Resource Type Definitions

- Core Resources: https://github.com/openconnectivityfoundation/core
- Core Extension Resources: https://github.com/openconnectivityfoundation/core-extensions
- Bridging Resources: https://github.com/openconnectivityfoundation/bridging
- Security Resources: https://github.com/openconnectivityfoundation/security-models
- Vertical Resources and Derived Models: https://oneiota.org/documents?filter%5Bmedia_type%5D=application%2Framl%2Byaml







- Web based (see: http://oneiota.org)
 development tool
- Supports RAML, JSON, and OpenAPI2.0 syntax
- Populated to date with all OCF Resources defined using OpenAPI2.0; also all derived models for the defined ecosystem bridges.
- Supports multiple organizations
 - Each submitting organization defines their own license terms



Infrastructure: Core Framework Specification

OCF 2.0.5 Release Overview







- Objectives
- RESTful Architecture
- OCF Roles
- Resources
- Basic Operations
- Organization of an OCF Device
- OCF Specification Features
- Protocol Stack
- Endpoint Overview





- Resource Discovery (CoAP Discovery)
- Block Transfer with CoAP Messaging
- Encoding Schemes
- Introspection
- Collection Resources
- Atomic Measurement Resources
- Device Reset
- Versioning





- Objectives
- Device/Platform Configuration
- Device Management
- Alerts
- Icons



Mandatory Core Technology Core Framework Specification

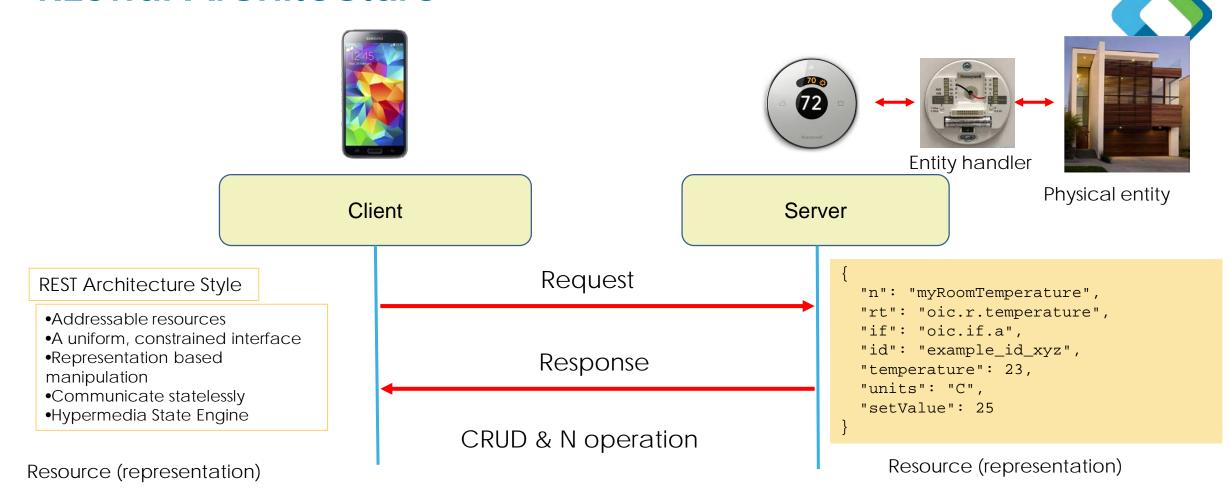


Core Framework Objectives



- Core Framework Specifications Scope
 - Specifies the technical specification(s) comprising of the core architectural framework, messaging, interfaces and protocols based on approved use-case scenarios
 - Enables the development of vertical profiles (e.g. Smart Home, Health) on top of the core while maintaining fundamental interoperability
- Architect a core framework that is scalable from resource constrained devices to resource rich devices
- Reuse open standards solutions (e.g. IETF) where they exist
- Ensure alignment with loTivity Lite open source releases

RESTful Architecture



- RESTful Architecture (Representational State Transfer)
 - Resource based operation
 - Real world 'entity' is represented as 'Resource'
 - Resource manipulation via Request/ Response: CRUDN

OCF Roles



- Current OCF Architecture defines 2 logical roles that devices can take
 - OCF Server: A logical entity that exposes hosted resources, is discoverable, and responds to client initiated transactions

- OCF Client: A logical entity that interacts with resources on an OCF Server via discovery and CRUDN actions
- An OCF Device implements one or both roles







- An OCF Server contains one or more Resources to describe a real world entity
- Each Resource contains Properties that describes an aspect that is exposed through a Resource including meta-information related to that Resource
- Each Resource contains Interface(s) that provides first a view into the Resource and then defines the requests and responses permissible on that view of the Resource

OCF Core Framework Basic Operation



Discovery

Operation



Discovery

- Discover access policies, device info and resources on the devices

Operation

- Get device information by retrieving resources
- Control devices by changing resources
- Observe change on the properties of resources

Basic common services

- Device Monitoring
- Maintenance (e.g., reboot, factory reset, software update, etc.)

Connectivity

Networking

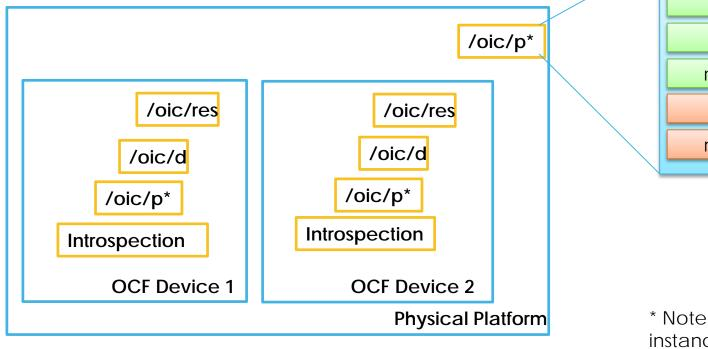
Transport

Security





OCF Device concept

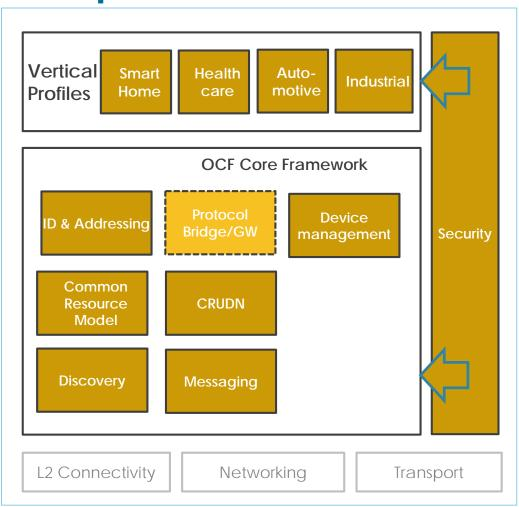


Resource URI: /oic/p
rt: oic.wk.p
if: oic.if.r
n: homePlatform
pi: at1908
mnmn: Samsung

* Note: /oic/p are all the same instance





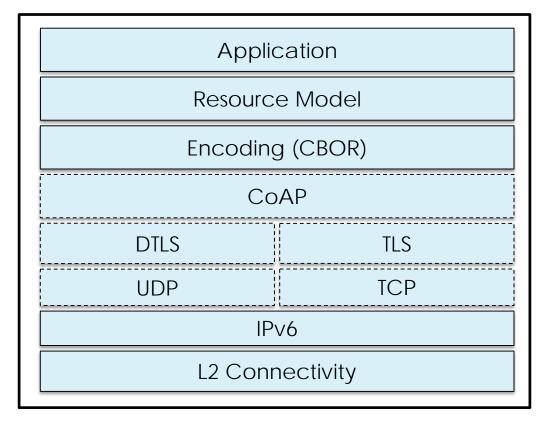


- Discovery: Common method for device discovery (IETF CoRE)
- (2) Messaging: Constrained device support as default (IETF CoAP) as well as protocol translation via bridges
- 3 Common Resource Model: Real world entities defined as data models (resources)
- (4) CRUDN: Simple Request/Response mechanism with Create, Retrieve, Update, Delete and Notify operations
- 5 ID & Addressing: OCF IDs and addressing for OCF entities (Devices, Clients, Servers, Resources)
- 6 Protocol Bridge/GW: Handled by the Bridging Spec with some implications on the Core

Security is fundamental to the OCF ecosystem and applies to all elements







OCF Stack

Endpoint Overview

- Definition
 - An (OCF) Endpoint is defined as the source or destination of a request and response
 messages for a given Transport Protocol Suites (e.g. CoAP over UDP over IPv6). The specific
 definition of an Endpoint depends on the Transport Protocol Suites being used.
 - an address (e.g. IPv6 address + Port number) or an indirect identifier (e.g., DNS name) resolvable to an address.
 - (e.g.) For CoAP/UDP/IPv6, Endpoint is identified as IP address + port number or DNS name.
- Endpoint characteristics for OCF Device
 - Each OCF Device shall associate with at least one Endpoint with which it can exchange Request & Response messages.
 - When a message is sent to an Endpoint, it shall be delivered to the OCF Device which is associated with the Endpoint. When a Request message is delivered to an Endpoint, path component is enough to locate the target Resource.
 - OCF Device can be associated with multiple Endpoints.
 - E.g. OCF Device may support both CoAP & HTTP
 - An endpoint can be shared among multiple OCF Devices, only when there is a way to clearly indicate the target Resource with Request URI.







```
/oic/res
```

```
{ "href": "/oic/res",
 "anchor": "ocf://dc70373c-1e8d-4fb3-962e-017eaa863989/oic/res",
"rel": "self".
"rt": ["oic.wk.res"],
 "if": ["oic.if.II", "oic.if.baseline"],
 "p": {"bm": 3},
"eps": [{"ep": "coaps://[fe80::b1d6]:44444"}] },
{ "href": "/oic/p",
 "anchor": "ocf://dc70373c-1e8d-4fb3-962e-017eaa863989",
 "rt": ["oic.wk.p"],
 "if": ["oic.if.r", "oic.if.baseline"],
 "p": {"bm": 3},
 "eps": [{"ep": "coap://foo.bar.com:44444"}, {"ep": "coaps://foo.bar.com:11111"}] }
{ "href": "/oic/d",
 "anchor": "ocf://dc70373c-1e8d-4fb3-962e-017eaa863989",
"rt": ["oic.wk.d", "oic.d.light"],
 "if": ["oic.if.r", "oic.if.baseline"],
"p": {"bm": 3},
"eps": [{"ep": "coap://[fe80::b1d6]:44444"}, {"ep": "coaps://[fe80::b1d6]:11111"}]},
{ "href": "/myLight",
 "anchor": "ocf://dc70373c-1e8d-4fb3-962e-017eaa863989".
"rt": ["oic.r.switch.binary"],
 "if": ["oic.if.a", "oic.if.baseline"],
"p": {"bm": 3},
 "eps": [{"ep": "coaps://[fe80::b1d6]:44444"}, {"ep": "coaps://foo.bar.com:11111"}] }
```

Endpoint for each target resource.





- OCF devices make use of CoAP Discovery using IANA defined OCF Service Address (not the default CoAP address).
- Multicast RETRIEVE (CoAP GET) sent to well known URI /oic/res
- Response is an array of links; each link represents a Resource hosted by the responding server
- Links provide:
 - href
 - Relationship (self link, hosted link, bridged link)
 - Endpoint binds
 - Supported interfaces
 - Observability of the Resource





- Basic CoAP messages work well for the small payloads we expect from light-weight, constrained IoT devices
- It is envisioned whereby an application will need to transfer larger payloads
- CoAP block wise transfer as defined in IETF RFC 7959 shall be used by all OCF Servers that receive a retrieve request for a content payload that would exceed the size of a CoAP datagram

Encoding Schemes - CBOR



- Everything in OCF is a Resource.
- All Resources are specified using OpenAPI 2.0 (aka Swagger) in JSON format to define the associated API
- OCF has mandated CBOR as the default encoding scheme on the wire

	CBOR	JSON	XML/EXI			
Description	 Concise binary object representation based on JSON data model 	- Lightweight, text-based, language-independent data interchange format	- Binary compression standard for XML			
		If needed in f	uture revisions			
Standard	IETF RFC 7049	IETF RFC 7159	W3C Efficient XML Interchange Format 1.0			
Content Type	/application/vnd.ocf+cb or	/application/json	/application/exi			
OCF M/O	Mandatory	Can be supported	Can be supported			





- Why
 - On par with existing AllJoyn framework
- What
 - Device description is available on the network
 - Device description:
 - List all end points
 - Per end point
 - Which method are implemented
 - » Query parameters per method
 - » Payloads definitions (request and response)
- How
 - Put the data described in OpenAPI 2.0 files on the wire as a CBOR encoded OpenAPI 2.0 (aka Swagger2.0) document.
 - Describes the payload on JSON level
 - Property names
 - Type
 - range





- Use OpenAPI 2.0 files it as input for the OpenAPI 2.0 definition that will go on the wire.
- Same restrictions as already investigated and part of the:
 - 1 file to be transferred: e.g. definition includes
 - All end points, methods, query parameters, payload definitions
 - Same kind of negotiation to download the file





- An OCF Resource that contains one or more references (specified as OCF Links) to other OCF Resources, where each Link is individually addressable, is an OCF Collection
 - Client can request a server to create and add a Resource to any collection (except /oic/res) that indicates support for creating that Resource
- An OCF Link embraces and extends typed "web links" as specified in RFC 5988
- The primary example of a collection is /oic/res (Discovery Resource).
 - A small number of Resources in the Resource Model are also collections

Atomic Measurement Resources



- An OCF Resource that ensures a Client can only access the Properties of linked Resources (specified as OCF Links) atomically, as a whole, and read-only, using the "batch" interface
 - Atomically, meaning the value of all properties of the Atomic Measurement are sampled at the same time
 - As a whole, meaning that the values of all properties of the Atomic Measurement will be returned, or no value will be returned
 - Read-only, meaning that the properties of the Atomic Measurement can only be read, not written, using the batch interface. Any attempt to write to any property of the Atomic Measurement will result in an error.
- An OCF Link embraces and extends typed "web links" as specified in RFC 5988
- The primary example of Atomic Measurement Resources are with Healthcare vertical defined OCF Resources (e.g blood pressure measurement)

Device Reset - Hard Reset



- Hard Reset is characterized as a "hard" reset to manufacturer defaults.
 Hard reset also defines a state where the Device is ready to be transferred to another party.
- A hard reset can be triggered by an authorized OCF Client sending an UPDATE to /oic/sec/pstat setting dos.s = 0 (RESET) or an UPDATE to an instance of /oic/mnt (optional) that supports a 'Factory Reset'.
 - These are functionally equivalent
- Actions to be taken in the Core on an indication being provided to it that a hard reset has been requested:
 - Observes: All active Observe transactions canceled
 - Any resources created on the Device post transition to RFNOP deleted

Device Reset - Observe (established) or In Progress Request Note



- A Server handles an Observe request and informs the Client that the Observe transaction is no longer active by:
 - Sending an appropriate non-success response to the Observer (on the same transaction as the Observe request).
 - Typically a 5.03 (Service Unavailable) with Max-Age





Function	Actions
SVRs	As per Security Specification
Mandatory Core Resources	Undefined
Optional Core Resources	Undefined
Vertical Resources	Reset to vendor defined defaults
Created Resources	Deleted
Observe Transactions	Canceled

Versioning



Payload Versioning

- Purpose: client and server can understand each others payload.
- Method: resource model & encoding information in CoAP header

Device Level Versioning

- Purpose: OCF devices can be aware of each others specification implementation version
- Method: icv (specification version) in /oic/d resource



Payload versioning

Media Type	ID			
application/cbor	60			
application/vnd.ocf+cbor	10000			

CoAP Option Number	Name	Format	Length (bytes)
2049	Accept Version	uint	2
2053	Content-Format Version	uint	2

Option Numbers

Content-Formats

Version Representation

	M	ajor \	ajor Version Minor Version				Sub Version									
Bit	15	14	13	12	11	10	9	8	7	6	5	4	3	2	1	0

Version Example

OCF version	Binary representation	Integer value
1.0.0	0000 1000 0000 0000	2048
1.1.0	0000 1000 0100 0000	2112



Optional Core Technology Core Optional Framework Specification







 Specifies optional functionality (Resources) that can extend the Core Framework





- Should a Device support a Client to update configurable information in its "/oic/d" Device Resource, it will expose a device configuration Resource with the "oic.wk.con" Resource Type in the "/oic/res" Discovery Resource
- Should a Device support a Client to update configurable information in its /oic/p Platform Resource, it will expose a platform configuration Resource with the "oic.wk.con" Resource Type in the "/oic/res" Discovery Resource





- OCF Resources that provides an interested party (clients) to maintain and provide diagnostics for a Device
 - Resource to provide functionality for enabling factory reset, Device reboot, and last Device error information
 - Resource to enable monitoring the current network state of the Device
 - Resource to enable secure software updates for Devices in both managed and unmanaged networks
 - Download initiated by a vendor (e.g., Smart Home usage)
 - Download initiated by end user (e.g., Smart Home usage)
 - Download initiated by network manager (e.g., Industrial usage)





- An OCF Resource that provides an interested party (clients) with regard to error or other conditions that the Device is experiencing
 - An Alert contains human readable text that is dependent on the Device itself and the condition being reported
 - A Device may expose discrete instances of an Alert Resource
 - A Device may expose zero or more Alert Resources within an Alert Collection
- The primary example of Alerts Resources are for a managing client, such as a service provider, to observe all alerts from all managed Devices





- Icons are a primitive that are needed by various OCF subsystems, such as bridging
- Resource Type of "oic.r.icon" has been defined to provide a common representation of an icon Resource that can be used by Devices and other ecosystems



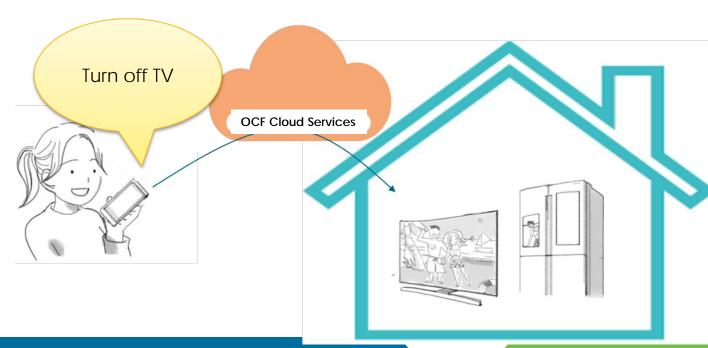
OCF Specification Overview Core Extension: OCF Cloud

OCF 2.0.5 Release October 2019



Use Case

- Remote Control/Manage OCF devices based on user authentication
 - User can access OCF devices which belong to or are shared with them regardless of location.
 - User can receive cloud services in conjunction with the registered devices
 - E.g. Device Management, Home security, Energy management, etc
- Usage & Operational Scenario
 - Jane creates an account in the cloud
 - 2. Jane registers device resources under the created account
 - 3. She can control the device anywhere out of the proximal network



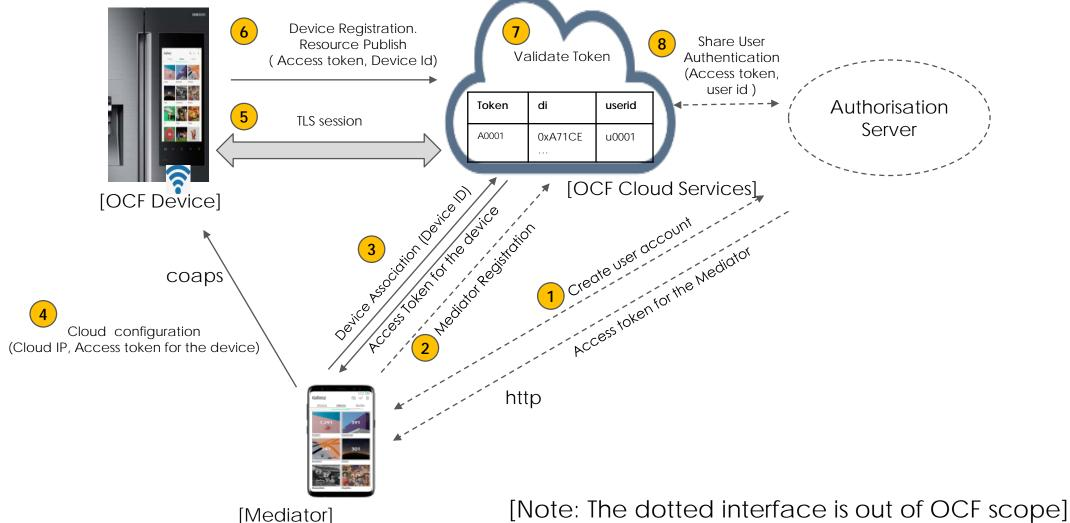




- OCF defines a logical function (termed "OCF Cloud Services" in this
 presentation) which allows a Device to register itself "in the Cloud" and
 thus support remote access applications.
- All communication between the Device and "OCF Cloud Services" is over TLS.
- The logical "OCF Cloud Services" instance is hosted by any vendor that wishes to support the capability.
- OCF itself does not act as an "OCF Cloud Services" host

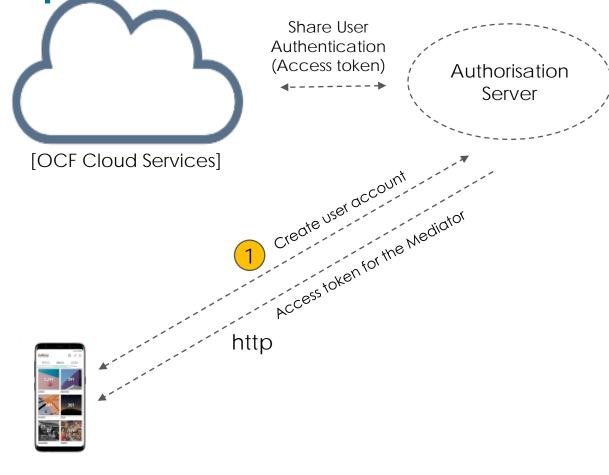


OCF Device to Cloud Services: Operational Flow





Operational Flow Detail: User Account Creation

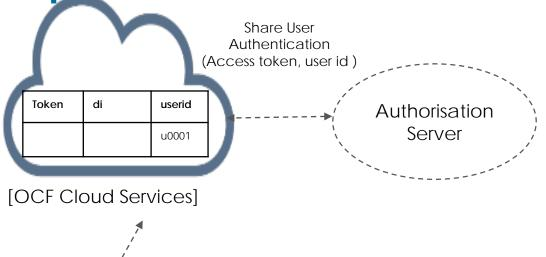


- The OCF Cloud Services User downloads a Mediator onto their phone which will be used to Provision the Device.
- 2. The Mediator is configured with or through some out of band process to obtain the URL of the Cloud Service (e.g. the Mediator may be an App from the OCF Cloud Services Provider)
- 3. The OCF Cloud Services User has access credentials to use the OCF Cloud Services (i.e. user name/password or similar)
 - User can use their 3rd party user account

[Mediator]







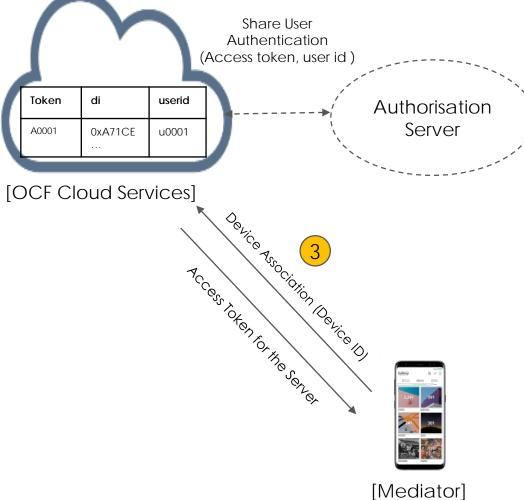


- 1. The Mediator provides this Access Token to the OCF Cloud Services host.
- 2. The OCF Cloud Service may also provide a new Access Token (that is different from the Access Token provided by the Mediator). The Mediator is now registered. The "uid" identifies the OCF Cloud Services User. This "uid" is the same for all Mediator instances that may be associated with the OCF Cloud Services User
- 3. This same user ID can be used to assign multiple Devices to the same OCF Cloud Services User

[Mediator]



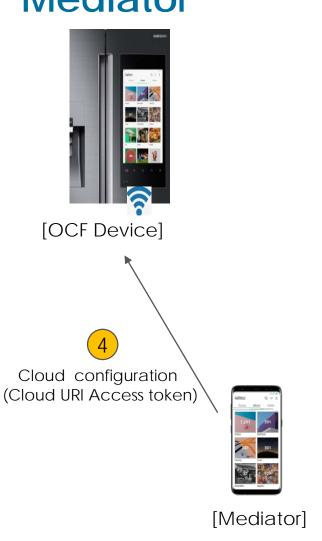




- 1. The Mediator associated with a User ID requests that the OCF Cloud Services host associates an OCF device with the same User ID by providing the Device ID of desired device
- The OCF Cloud Services host returns a unique Access Token for the device and maintains a map where the Access Token and the Device ID are stored
- 3. The Access Token can be created by the OCF Cloud Services host or by an other entity. For the latter case, the OCF Cloud Services host also returns an Authorisation Provider Name("apn") in addition to the Access Token

Operational Flow Detail: Device Provisioning by the Mediator

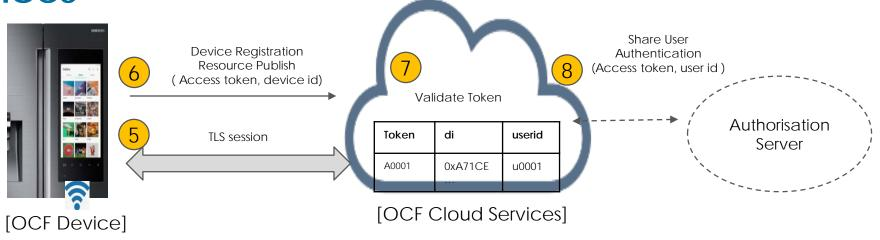




- The Device is configured by the OBT by adding the required ACEs and creds to give the Mediator access to the CoAPCloudConf (CCC) Resource
- The Mediator connects to the Device through normal OCF Discovery processes.
- The Mediator updates the CCC Resource on the Device with the Access Token ("at") and OCF Cloud Services URI ("cis"). The Mediator may also provide the Auth Provider Name ("apn").

Operational Flow Detail: Device Registration with OCF Cloud Services





- The Device establishes a TLS connection with the OCF Cloud Services host using the properties in CCC resource.
- 2. The Device sends an UPDATE request to the Account Resource which includes the following Properties: "di","accesstoken", "authprovider"
- 3. The OCF Cloud Services host ensures that the "di" and the "accesstoken" match its current values. The "accesstoken" value is the same one that the OCF Cloud Services host or Auth provider provided to the Mediator
- 4. If the values match, the OCF Cloud Services host sends the Account Resource Properties in the UPDATE response
- 5. If the Device sends a RETRIEVE request to any of the OCF Cloud Services hosted Resources, the Cloud



Operational Flow Detail: Login with OCF Cloud Services

- In order to establish a TLS session and connect to the OCF Cloud Services
 host to enable passing data between the two, the Device sends an UPDATE
 request to the Session Resource which includes:
 - 1. "di" The value of "di" from "/oic/d" of the Device
 - 2. "uid" as supplied from the Account Resource UPDATE response
 - 3. "accesstoken" as supplied from the Account Resource UPDATE response
 - 4. "login": true
- 2. The OCF Cloud Services host verifies that the values in the UPDATE request are correct and if so, the Cloud sends a response message that includes the remaining session time ("expiresin").
- 3. The Device now has an active TCP connection and can exchange data.

Operational Flow Detail: Publishing Links to the OCF Cloud Services RD



- Once the TLS connection has been established to the OCF Cloud Services host the Device publishes its Resources to the hosted RD function so that they can be seen/accessed remotely.
- The acl2 and cred Resource of the OCF Device have to be provisioned by the OBT/AMS/CMS/DOTS to give the OCF Cloud Services host the required CRUDN permissions.

Operational Flow Detail: Client to Server Communication through OCF Cloud Services



- Clients must go through this same process and register with the OCF Cloud Services host. All of an OCF Cloud Services User's Devices (Clients and Servers) will be assigned the access control right associated with the User ID
- 2. The OCF Cloud Service allows communication between all of a OCF Cloud Services User's Devices based on the fact that they have the same User ID.
- 3. When the Client attempts CRUDN actions on the Links hosted by the OCF Cloud Services host forwards those requests to the Device which responds to the OCF Cloud Services host which then gets returned to the Client (i.e. Client -> OCF Cloud Services -> Device -> OCF Cloud Services -> Client).

Operational Flow Detail: Refreshing Connection with OCF Cloud Services



- When (or before) the "expiresin" timer expires, the Device should refresh its token by sending an UPDATE request to the Token Refresh Resource that includes:
 - 1. "di"
 - 2. "uid"
 - 3. "refreshtoken"
- 2. The OCF Cloud Services host responds with a new
 - 1. "accesstoken"
 - 2. "refreshtoken"
 - 3. "expiresin"

Operational Flow Detail: Closing Connection with OCF Cloud Services



- If the Device wants to log out of OCF Cloud Services, it sends an UPDATE request to the Session Resource which includes:
 - "di", "uid", and "accesstoken" as supplied from the Account Resource UPDATE response
 - "login": false

Operational Flow Detail: Deregistering from OCF Cloud Services

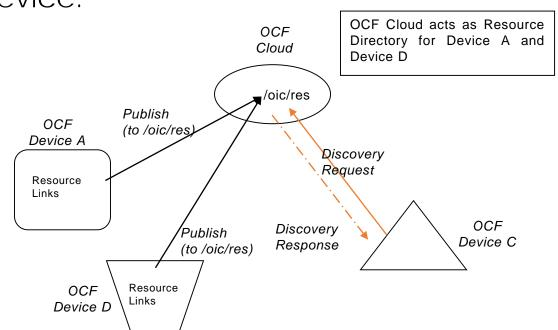


- The Device sends a DELETE request message to the Account Resource which includes: "accesstoken", "di"
- The OCF Cloud Services host sends a response message confirming that the Device has been deregistered.
 - To connect to the OCF Cloud Services host again, the Device has to be provisioned by the Mediator again and then reregister with OCF Cloud Services

OCF Cloud Services: Resource Directory



- OCF Cloud Services host a Resource Directory to enable indirect discovery:
 - Indirect discovery is when a 3rd party (the Resource Directory), other than the discovering Device and the discovered Device, assists with the discovery process. The Resource Directory only provides information on Resources on behalf of another Device but does not host Resources on part of that Device.



- The OCF Cloud acts as Resource Directory for Device A and Device D.
- Device A and Device D publish their Resource information to the OCF Cloud.
- Device C queries the OCF Cloud to acquire the Resource information of Devices A and D





- An OCF Cloud which acts as a Resource Directory (RD) will be involved in the following operations.
 - RD discovery the procedure by which publishing Devices discover an RD, in the case of the OCF Cloud this is a direct result of Device registration with an OCF Cloud.
 - Resource publish the procedures with which Devices publish their Resource information, i.e. Links.
 - Resource exposure the feature with which RDs expose the Links hosted by the 3rd party Devices via their own "/oic/res".
- The ability to host a Resource Directory is indicated by the OCF Cloud exposing an instance of the "oic.wk.rd" Resource Type in its "/oic/res".
 - The discoverable instance of "oic.wk.rd" shall allow only secure connections (e.g. OCF Endpoint with a scheme of "coaps" or "coaps+tcp").



Wi-Fi Easy Setup

OCF 2.0.5 Overview



Overview



• Easy Setup is the 1st step when a device is unboxed. Specifically for UI-Less devices this is very important step. Wi-Fi Easy Setup spec defines interoperable data model that can be used to configure Wi-Fi connection on a device using a common communication channel. It also provides a standard way of a device proximally advertising its presence for discovery by clients that will perform the configuration. Other than Wi-Fi connection setup, OCF 2.0 specifications optionally provide a way to configure a connection with OCF Cloud Services.

Objectives:

- Define data model to be used for Easy Setup of an unboxed device.
- Define spec with standard device beaconing and lost connection behavior.
- Define Device roles and provide informative flow of operation.
- Reuse existing security mechanism for Device Ownership and Access Control.

Scenario(s) / Use cases

- Procedure
 - [1] A device is unboxed.
 - [2] Mobile connects to the unboxed device.
 - Using a Soft AP network when Wi-Fi transport is preferred.
 - Mobile transfers Home AP's information and other information.
 - SSID, password, security type of Home AP.
 - [3] Unboxed device connects to Home AP.
 - [4] (Optionally) Mobile transfers a cloud access information to the device via Home AP network.
 - [5] (Optionally) Unboxed device registers to OCF Cloud Services.





Roles & Definitions



Easy Setup

 Process of configuring an Enrollee to an Enroller using a Mediator (by transferring of essential information about the Enroller to the Enrollee).

Mediator

- Logical function that enables the Enrollee to connect to the target Network (Enroller). The Mediator transfers configuration information to the Enrollee.
- Example: Mobile phone/PC

Enrollee

- The Device that needs to be configured and connected.
- Example: Air-conditioner, Printer.

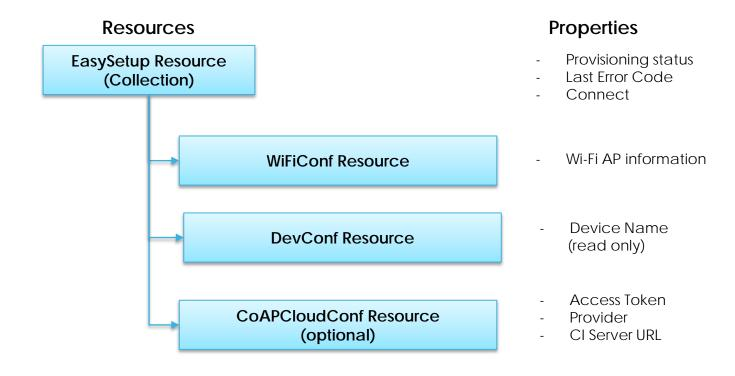
Enroller

- The target network entity to which the Enrollee connects.
- Example: Wi-Fi Access Point
- Soft AP
 - Software Enabled Access Point hosted on the Enrollee which is not a dedicated Access Point.

Resource Model - Structure



- 'EasySetup' resource is a collection
 - Easier to get all resources' properties when a GET request with BATCH_INTERFACE is sent to *conf resources



Resource Model: Easy Setup



Indicates easy setup status

Resource Name	Supported Interface			Example URI			Resource Type	CRUDN permission
EasySetup	Baseline, link-list, batch			/example/EasySetupResURI		tupResURI	oic.r.easysetup, oic.wk.col	RU
Property	Property Name(key)	Value Type	Value Rule	Access Mode	Mandatory	Description		

Property	Name(key)	Value Type	Rule	Mode	Mandatory	Description
Easy Setup Provisioning Status	ps	integer	enum	R	Yes	Indicates the easy setup provisioning status of the device (0: Need to Setup, 1: Connecting to Enroller, 2: Connected to Enroller, 3: Failed to Connect to Enroller, 4-254: Reserved, 255: EOF)
Last Error Code	lec	integer	enum	R	Yes	Indicates a failure reason if it fails to connect to Enroller (0: NO error, 1: A given SSID is not found, 2: Wi-Fi password is wrong, 3: IP address is not allocated, 4: NO internet connection, 5: Timeout, 6: Wi-Fi Auth Type is not supported by the Enrollee, 7: Wi-Fi Encryption Type is not supported by the Enrollee, 8: Wi-Fi Auth Type is wrong (failure while connecting to the Enroller), 9: Wi-Fi Encryption Type is wrong (failure while connecting to the Enroller), 13-254: Reserved, 255: Unknown error)
Connect	cn	array of integer		RW	Yes	Indicates an array of connection types that trigger an attempt to connect to the Enroller to start (1: Wi-Fi, 2: Other transport to be added in a future (e.g. BLE))

Easy Setup - Wi-Fi Conf. Resource



Contains Wi-Fi-related properties

Resource Name	Supported Interface	Example URI	Resource Type	CRUDN permission
Wi-Fi Conf.	Read Write, Baseline	/example/WiFiConfResURI	oic.r.wificonf	RU

Property	Property Name(key)	Value Type	Value Rule	Access Mode	M/O	Description
Supported Wi-Fi Mode Type	swmt	array of	enum	R	М	Indicates supported Wi-Fi mode types. It can be multiple.
		string				(i.e. "A", "B", "G", "N", "AC")
Supported Wi-Fi Freq.	swf	array of		R	М	Indicates supported Wi-Fi Frequency by Enrollee. Can be multiple.
		string				(i.e. "2.4G", "5G")
Target	tnn	string		RW	М	Indicates SSID of Wi-Fi AP i.e. Enroller.
Network Name						
Credential	cd	string		RW	М	Indicates credential information of Wi-Fi AP (password used to connect to enroller).
Wi-Fi Auth Type	wat	string	enum	RW	М	Indicates Wi-Fi Auth Type
						(i.e. "None", "WEP", "WPA-PSK", "WPA2-PSK")
Wi-Fi Encryption Type	wet	string	enum	RW	М	Indicates Wi-Fi Encryption Type
						(i.e. "None", "WEP_64", "WEP_128", "TKIP", "AES", "TKIP_AES")
Supported Wi-Fi Auth Type	swat	array of	enum	R	М	Supported Wi-Fi Auth types. Can be multiple.
		string				("None", "WEP", "WPA_PSK", "WPA2_PSK")
Supported Wi-Fi Encryption Type	swet	array of	enum	R	М	Supported Wi-Fi Encryption types. Can be multiple.
		string				("None", "WEP-64", "WEP_128", "TKIP", "AES", "TKIP_AES")

Easy Setup - Dev Conf. Resource



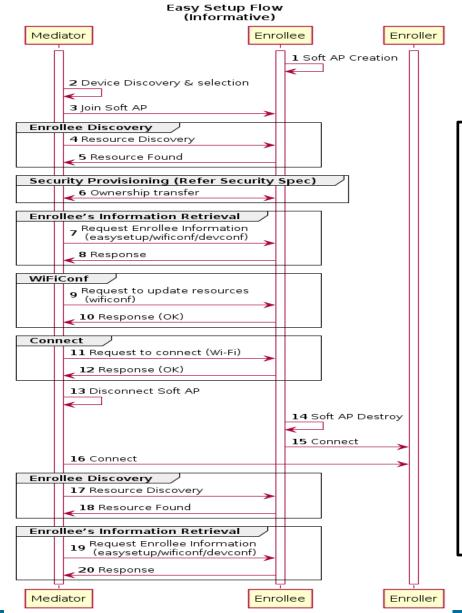
- Store all device configuration required in easy setup process
- Store a device name used in easy setup process

Resource Name	Supported Interface	Example URI	Resource Type	CRUDN permission
Device Conf.	Read Only, Baseline	/example/DevConfResURI	oic.r.devconf	RU

Property	Property Name(key)	Value Type	Value Rule	Access Mode	M/O	Description
Device Name	dn	one of: string or		R	M	Indicates a pre-configured device name in language indicated by 'dl' in /oic/con. or
		array of object				An array of objects where each object has a 'language' field (containin g an IETF RFC 5646 language tag) and a 'value' field containing the preconfigured device name in the indicated language.
						The pre-configured device name is presented by enrollee to mediator d uring easy-setup process.

Example Easy Setup Flow (informative)





Step1: Enrollee enables SoftAP

Steps 2-3: Mediator connects via the SoftAP

Enrollee Discovery: Steps 4-5:

Mediator discovers the Enrollee OCF Resources

Security Provisioning: Step 6:

Ownership Transfer

Enrollee Information Retrieval: Steps 7-8:

Mediator Retrieves Configuration Resources

Wi-Fi Configuration: Steps 9-10:

Mediator Updates Configuration Resources

Network Connect: Steps: 11-16

Mediator instructs Enrollee to connect to configured

Wi-Fi

SoftAP disconnect and disablement

Enrollee Discovery and Retrieval: Steps 17-20:

Mediator discovers via Wi-Fi network



OCF Specification Overview Security Specification

OCF 2.0.5 Release







- OCF is concerned with
 - Device Identity (Immutable, Unique, Attestable)
 - Onboarding (including Authentication, Authorization, & Auditing (AAA))
 - Confidentiality (Protect data and communications)
 - Integrity (Resources, device state, and transitions are all managed)
 - Available (not only at the device level but also secured so they don't impact the networks within which they operate)
 - Lifecycle Management (Including secure software update and verifications mechanisms)
 - Future Security (Looking at credential types, algorithms, and adapting to changes in the security landscape as it relates to the security of OCF devices, now and in the future)
- OCF key management supports device protection and authentication
- OCF uses Access Control Lists (ACLs) to manage authorization
- Secure device ownership transfer helps prevent attacks when devices are added to the network

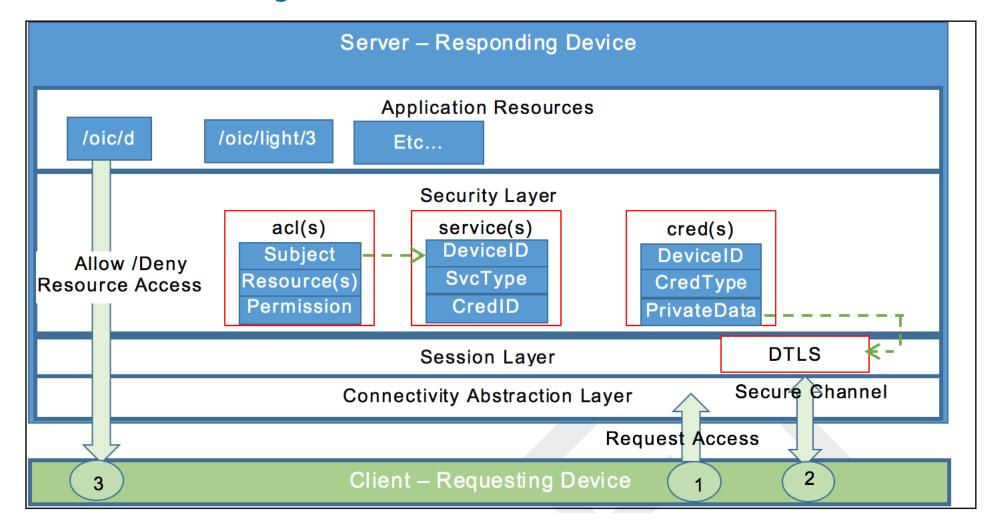
Security Principals



- Resources: a data structure that defines the types, data and interfaces of a device; each can be Created/Retrieved/Updated/Deleted or to which Notification can be set based on appropriate access control
- Access Control Entries (ACEs) and Access Control Lists (ACLs) are entries and collections, respectively, of permissions granting one device access to a Resource.
- Onboarding Tools (OBTs) are OCF Devices that help bring other OCF Devices into the local network.
 The OBTs are collections of services, some of those are listed below:
 - Access Manager Service (AMS, oic.d.ams) creates and verifies access control permissions.
 - Credential Management Service (CMS, oic.d.cms) is the name and resource type for a device
 which is granted permission to create and manage security credentials.
 - Mediator provisions the OCF Device with information necessary for remote service management.
 - Device Ownership Transfer Service (DOTS, oic.d.dots) onboards the OCF Device.
 - Ownership Transfer Mechanism (OTM) is method of onboarding (e.g. using cert for authentication).
- Secure Virtual Resources (SVRs) are special security resources with severely restricted permissions and access management.



How OCF Security Protects Device Resources:





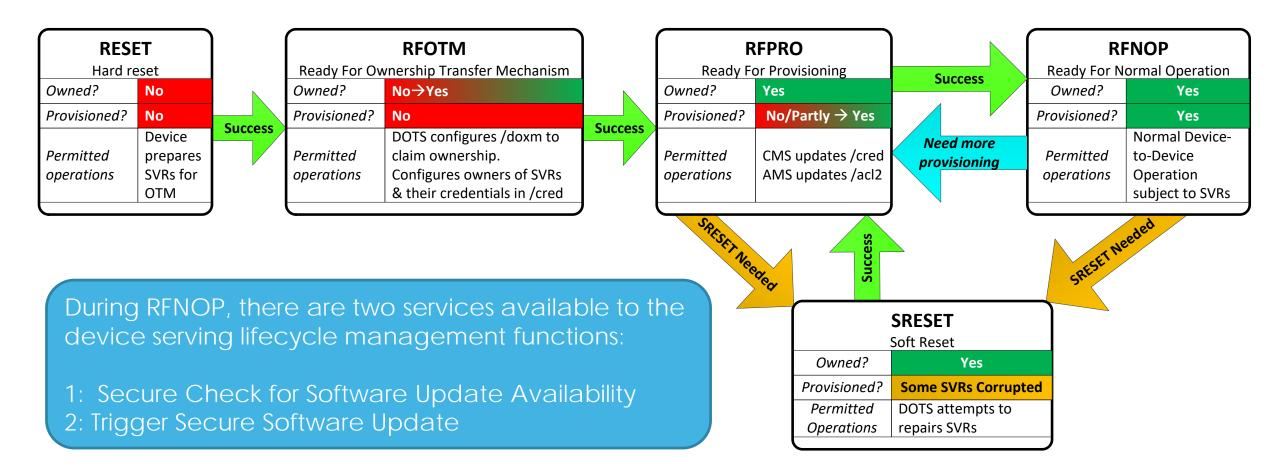
Simplified Onboarding Sequence

- Unowned Device boots
- Discovery (unsecured):
 - DOTS sends multicast to discover unowned devices
 - Unowned devices reply, including list of supported OTMs
- Ownership Transfer:
 - DOTS selects and configures this OTM to the new device no TLS
 - DOTS & unowned Device perform OTM, inc. TLS handshake
 - DOTS configs SVRs to authorize itself, CMS and AMS
 - Device is now owned!
- Provisioning:
 - CMS provisions credentials, AMS provisions access policies
 - Device is now provisioned and can commence normal operation
- Normal Operation:
 - Credentials and/or access policies can be updated by returning to Provisioning

TLS or no TLS







Device can transition to **RESET** from any state (these transitions are not shown)

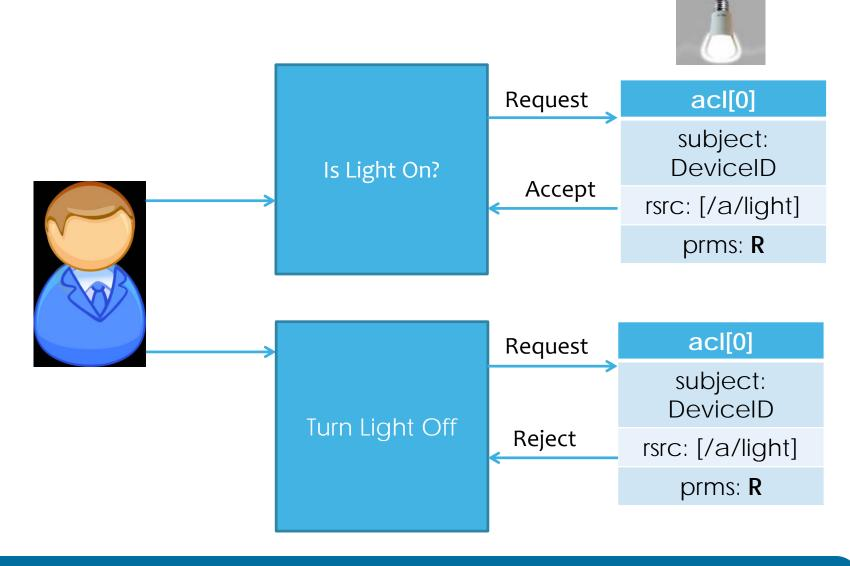




- OCF devices can support the use of both symmetric and asymmetric credentials for establishing secure communication
 - Symmetric Key is mandatory
 - Certificates public/private keys are supported
 - CMS must be able to support both
- Missing credentials could be procured from a CMS
- Credentials may have an expiration period
 - Expired credentials can be refreshed







Access Control



- Protect Resources of the OCF Server to control CRUDN access for entity requesting access
 - Any request to the OCF Server is subject to ACL(Access Control List) policy check
 - ACE (Access Control Entry) policy applies to a OCF Server hosted Resource
 - Each ACE has a permission which allows read or write operation
- Two type of access control mechanism are supported:
 - Subject-based access control (SBAC)
 - ACE specifies the identity of requestor
 - Role-based Access Control (RBAC)
 - ACE specifies the role to accept of the entity requesting access
- ACL can be changed/updated via the AMS
 - Wildcards are supported to ease ACL management
- ACL policies applies only at the OCF server side
- When Client is authorized to CREATE a Resource in a Collection, Server autonomously changes ACL to give Client full read/write access that Resource

Security Virtual Resource (SVR)



- OCF defines SVRs (Security Virtual Resource) to perform OCF security related functionality
 - "Virtual" is an artefact of legacy resource naming. It is in fact a full-fledged OCF resource
- Device Ownership Transfer Resource (/oic/sec/doxm) manage Device Ownership status
- Provisioning Resource (/oic/sec/pstat) manage Device Provisioning status
- Credential Resource (/oic/sec/cred) manages Device credentials
 - Credential Resource is used for establishing secure communication
 - For oic.sec.cred.trustca entries, also known as trust anchors for identity certificates, Subject ID has to match the ID of connecting OCF Device
 - Subject ID is used to verify identity of the OCF Devices and can be matched to ACLs
- Access Control List (/oic/sec/acl2) manages the Access Control Entry for the Resource Server

Security Virtual Resource (SVR)



oic.r.doxm

oxm
oxmsel
sct
owned
deviceuuid
devowneruuid
rowneruuid

oic.r.cred

creds rowneruuide

oic.r.acl2

rowneruuid

aclist2

oic.r.pstat

dos
isop
cm
tm
om
sm
rowneruuid

oic.r.roles

roles





- Secured communications between OCF Devices are protected against eavesdropping, tampering, and message replay.
- Unicast messages are secured using DTLS or TLS. Multicast messages are not secured.
- All communications are signed and encrypted.
- Communicating devices are required to authenticate each other.
 Communicating devices need to have useable credentials to talk to each other. If they are missing, the devices could contact the CMS to get them.

Independent improvements to Baseline

"Purple"
Enhanced Device
robustness requirements

"Black" OCF PKI Certificates Required

"Blue"
OCF Certification Status
Check at Onboarding Time

Certificate-based Onboarding

3 New Security Profiles for OCF 2.0



- Optional and Certifiable improvements to Baseline Security Profile
 - Black requires an audited CA, Blue/Purple require a vetted CA. All three include significant improvements to Device security such as hardware key storage, improved cipher suite support, etc.
 - A Device may be certified as conforming to any combination of Profiles.
 (e.g. Blue & Purple; Black only; Black & Blue & Purple; etc.)
- Interoperable: Devices of different Profiles can co-exist and interoperate.
- Cryptographically Attestable: Certificate extensions allow encoding of security attributes and OCF certification information.
- Consistent: No change to OCF branding due to Security Profiles.

Baseline Security

Shared Key Onboarding Anonymous Onboarding

Manufacturer Incentives to Use Security Profiles



- Purple: Manufacturer building a Device with requirement for measured boot and secure SW update, to improve device integrity (e.g. connect to cloud, healthcare or government).
- Black: Manufacturer wishing to require use of OCF PKI, which ensures certificates are signed by OCF PKI, and meet OCF Certificate Policy.
- Blue: Manufacturer wishing to use its own (or other non-OCF) CA, which must conform to OCF-defined CA vetting criteria.

"Purple"
Enhanced Device
robustness requirements

"Black" OCF PKI Certificates Required

"Blue"
OCF Certification Status
Check at Onboarding Time





- The **BLACK** profile requires use of the OCF PKI, using certificates that all share a common OCF root. Issuance of a black-profile Certificate requires that the Device has passed OCF certification, and requires that the CA issuing the certificates undergoes a successful audit of their CA process (OCF Certificate Policy based on WebTrust for Certificate Authorities v2.1).
- The **BLUE** profile has certificates issued by CAs that have passed a successful audit of their CA process. The Certification Status of the Device is verified at onboarding time against the OCF's Certification Management System. Currently, an extensible model for distributing audited CA's public roots to the OBTs is under design, but shorter-term, a list of vetted Roots can be found in the OCF Security Specification.
- The PURPLE profile adds some additional attestations that the manufacturer is asserting, related to the integrity of the device. These attestations are on file with the OCF Certification Working Group, and are identified specifically inside the Certificate.
- For further details on the granular differences between these profiles, please see the OCF Security Specification v2.0.2

OCF Cloud (optional feature)



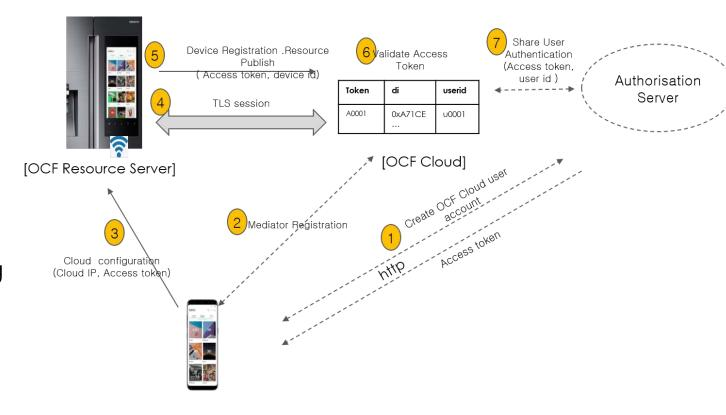
OCF Cloud enables Device interaction with cloud-hosted Resource Directory

3 SVRs are hosted on the cloud:

- Account
- Session
- Token refresh

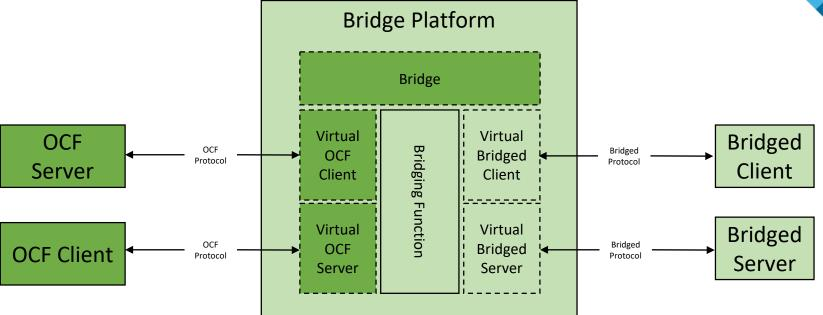
User ID is used as a basis for access control; authentication is performed using token received from cloud during Device registration

Initial Device provisioning for cloud connection is performed by the Mediator service. Mediator is usually hosted by OBT





OCF provides opportunity for OCFvetted ecosystems to integrate into OCF ecosystem by implementing the **Bridging Function**



Bridge and Virtual OCF Device (VOD) are mostly independent OCF Devices, except:

- VOD can not be Owned, if Bridge is Unowned
- When Bridge becomes Unowned, Unowned VODs shall drop DTLS connections
- VOD may use manufacturer credentials hosted by Bridge

VOD is indistinguishable from OCF device, but has additional "oic.d.virtual" Device Type





- Some security practices fall outside of our ability to test as part of OCF certification process.
- These are included in the Best Practices section of the Security specification. This section is not intended to be comprehensive, but is intended to provide guidance.
- Certification process requires signing of an OCF Attestation Document, which addresses specific security practices to which the manufacturer asserts compliance.



Infrastructure: Bridging Specification

OCF 2.0.5 Overview





Infrastructure: Bridging Specification

Overview



Bridging Specification



- Specifies a framework for Asymmetric / Symmetric translation between devices in OCF and non-OCF ecosystems.
 - In <u>symmetric bridging</u>, a bridge device exposes OCF Server(s) to another ecosystem and exposes other ecosystem's server(s) to OCF. In <u>asymmetric bridging</u>, a bridge device exposes OCF Server(s) to another ecosystem or exposes another ecosystem's server(s) to OCF, but not both.
- Provides general requirements for translation between OCF and non-OCF ecosystems
 - Requirements for resource discovery, message translation, security, etc.
- Provides specific requirements for translation between OCF and specific ecosystems
 - Current specification supports AllJoyn and Zigbee (Symmetric Bridging), and oneM2M (Asymmetric Bridging), support for other ecosystems will be added
 - Requirements for mapping core resources, propagating errors, and in the case of AllJoyn, algorithmically translating custom resource types.

Ecosystem Mapping Specifications



- The detailed mapping to/from OCF Resources and the equivalent constructs in a bridged ecosystem are provided in what are known as Mapping Specifications
- These specifications define the mapping between Device representations (OCF Device Types) and Resource Representations
- The following Mapping Specifications currently exist:
 - OCF to AllJoyn Mapping specification for translating OCF Resources to AllJoyn Interfaces.
 - OCF to oneM2M Mapping specification for translating OCF Resources to oneM2M Module Classes
 - OCF to Zigbee Mapping specification for translating OCF Resources to Zigbee Clusters

OCF Bridge - Definition



- An OCF Bridge is a device that represents one or more non-OCF Devices (Bridged Devices) as "Virtual OCF Devices" on the OCF network and represents one or more OCF-Devices as "Virtual Bridged Devices" on the non-OCF network
- The Bridged Devices themselves are out of the scope of OCF.
- A "regular" OCF Device and a Virtual OCF Device are exactly same except that the Virtual OCF Device has "oic.d.virtual" as its "rt" value.
- An OCF Bridge is indicated on the network with an "rt" of "oic.d.bridge".



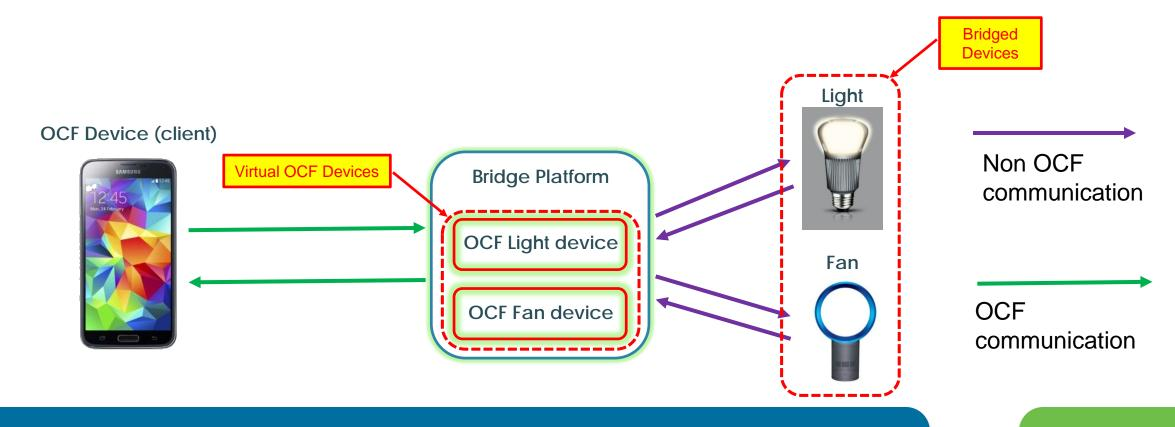


- An OCF Bridge exposes an instance of a VODList (Virtual OCF Device List)
 Resource ("oic.r.vodlist") which contains information about all Virtual OCF
 Devices (Clients or Servers) that are exposed by the OCF Bridge.
- For example consider an OCF to Zigbee Bridge that exposes a single Zigbee Thermostat as a Virtual OCF Device (Server), then the instance of "oic.r.vodlist" may be populated as shown:

```
{
  "vods": [
      {
          "n": "My Zigbee Thermostat",
          "di": "54919CA5-4101-4AE4-595B-353C51AA5678",
          "econame": "Zigbee"
      }
]
```

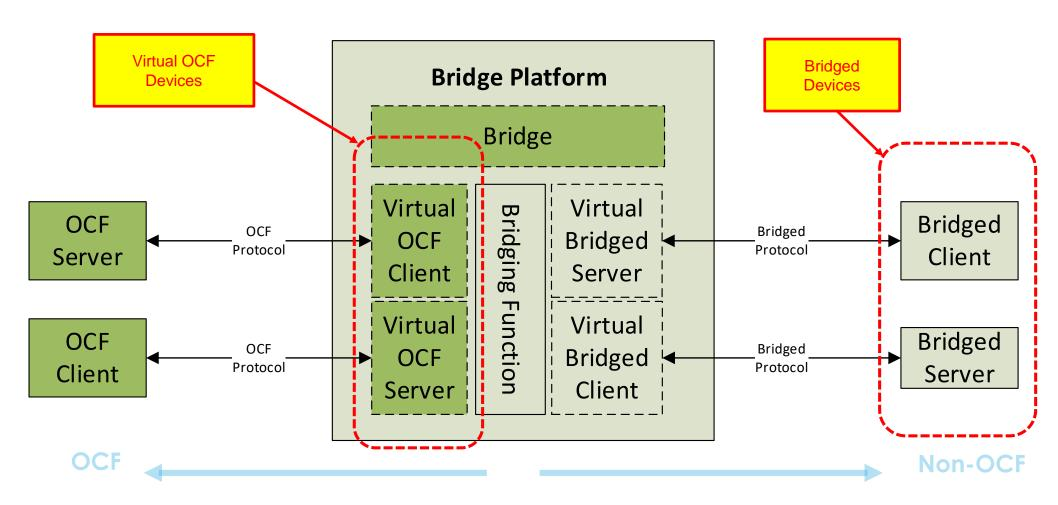


- Bridging example (Asymmetric Server Bridge)
 - Light and Fan are non-OCF Devices
 - Light and Fan are exposed as "Virtual OCF Devices" to OCF Devices by the Bridge



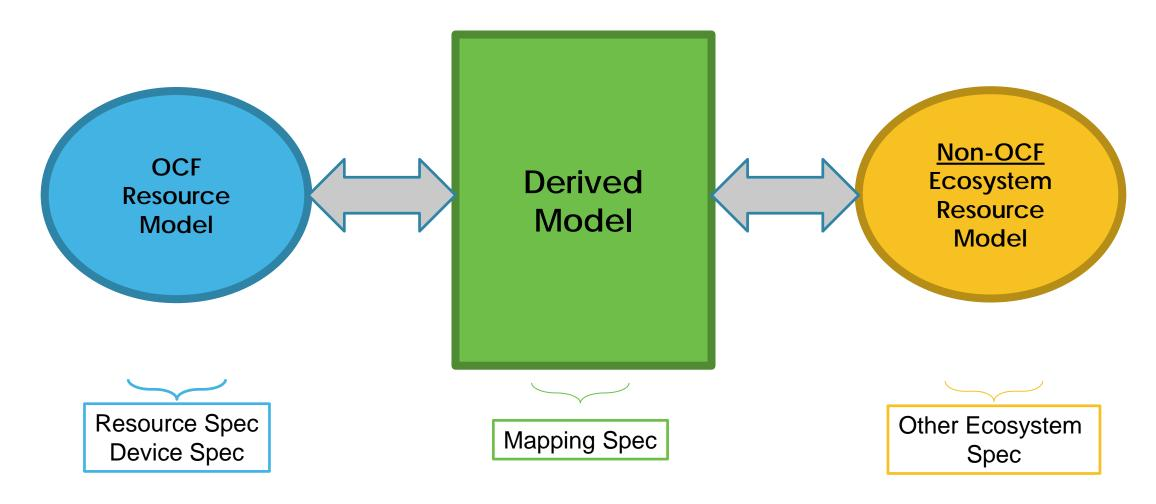


Bridging Concept - Operation



Bridging Concept - Data Model





Bridging Security



- The Bridge needs to be a trusted entity as it translates message payloads.
- The Bridge itself and all Virtual Devices that it exposes must be onboarded (transfer of ownership) and provisioned for secure operation.
- Each Virtual Device exposed by the Bridge must implement the security requirements of the ecosystem that it is connected to.
- Bridging specifies mechanisms to selectively block communications between the Bridge and OCF Devices and between the Bridge and Bridged Devices. This fine-grained control enables an administrator to control communications across ecosystems that may not have similar security capabilities.



Ecosystem Bridging: Derived Models





- Models the interworking between OCF and the other ecosystem
- Makes use of derived model syntax as defined (with some small changes) in the OCF White Paper here: https://www.iab.org/wp-content/IAB-uploads/2016/03/OCF-Derived-Models-for-Interoperability-Between-IoT-Ecosystems_v2-examples.pdf
- Predicated on OCF being the superset model; so any Device Types and Resource Types (as equivalents to constructs in the other ecosystem) that were missing from OCF were defined in the equivalent OCF Specifications.
- Defines the mapping in terms of:
 - Device Type equivalency
 - Resource <-> other ecosystem equivalency
 - Detailed Property by Property mapping (Derived Models)





• Derived models use standard JSON schema syntax. Fundamentally, derived models provide a conversion mapping between OCF data models and the data models in the other ecosystem. The example below is for AllJoyn

```
"asa.environment.targethumidity": {
                                                                                 AllJoyn Interface Name
  "type": "object",
   "properties": {
   "targetvalue": {
                                                                                 AllJoyn Property Name
    "type": "number",
     "description": "Measured value",
     "x-ocf-conversion": {
     "x-ocf-alias": "oic.r.humidity,oic.r.selectablelevels",
                                                                                                    OCF Equivalent Resource Type
     "x-to-ocf": [
      "if minvalue!= maxvalue, ocf.desiredhumidity = targetvalue;ocf.targetlevel = selectablehumiditylevels[0].",
                                                                                                                                                                               To OCF
      "if minvalue == maxvalue, ocf.targetlevel = targetvalue."
                                                                                                                                                                                 Block
     "x-from-ocf": [
      "if x-ocf-alias == oic.r.humidity, targetvalue = desiredhumidity.",
      "if x-ocf-alias == oic.r.selectablelevels, targetvalue = targetlevel."
                                                                                                                                                                             From OCF
                                                                                                                                                                                 Block
```



Ecosystem Bridges: OCF to AllJoyn





Device Type Equivalency

Classification ASA Device Type		OCF Device Type	OCF Device Type ID	
	Air Conditioner	Air Conditioner	oic.d.airconditioner	
	AirPurifier	Air Purifier	oic.d.airpurifier	
	AirQualityMonitor	Air Quality Monitor	oic.d.aqm	
Air Care	Dehumidifier	Dehumidifier	oic.d.dehumidifier	
	Humidifier	Humidifier	oic.d.humidifier	
	ElectricFan	Fan	oic.d.fan	
	Thermostat	Thermostat	oic.d.thermostat	
	Clothes Washer	Washer	oic.d.washer	
Fabric Care	Clothers Dryer	Dryer	oic.d.dryer	
	Clothers Washer-Dryer	Washer-Dryer	oic.d.washerdryer	
	Refrigerator	Refrigerator	oic.d.refrigerator	
Food Preservation	Ice Maker	Ice Maker (Resource)	oic.r.icemaker	
	Freezer	Freezer	oic.d.freezer	
	Oven	Oven	oic.d.oven	
Food Preparation	Cooktop	Cooktop	oic.d.cooktop	
roou Preparation	Cookerhood	Cooker Hood	oic.d.cookerhood	
	Foodprobe	Food Probe	oic.d.foodprobe	
Dish Care	Dishwasher	Dishwasher	oic.d.dishwasher	
Floor Care	Robot Cleaner	Robot Cleaner	oic.d.robotcleaner	
Entertainment	TV	Television	oic.d.tv	
Entertainment	Set Top box (STB)	Set Top Box	oic.d.stb	

 Yellow highlights identify Device Types that were added to support equivalency





AllJoyn Interface	OCF Resource Type Name	OCF Resource Type ID	OCF Interface(s)
Environment.CurrentAirQuality	Air Quality Collection	oic.r.airqualitycollection	oic.if.s
Environment.CurrentAirQualityLevel	Air Quality Collection	oic.r.airqualitycollection	oic.if.s
Environment.CurrentHumidity	Humidity	oic.r.humidity	oic.if.s
Environment.CurrentTemperature	Temperature	oic.r.temperature	oic.if.s
Environment.TargetHumidity	Humidity	oic.r.humidity, oic.r.selectablelevels	oic.if.a
Environment.TargetTemperature	Temperature	oic.r.temperature	oic.if.a
Operation.AudioVolume	Audio Controls	oic.r.audio	oic.if.a
Operation.Channel	Not mapped		•
Operation.ClimateControlMode	Mode	oic.r.mode	oic.if.a
	Operational State	oic.r.operational.state	oic.if.s
Operation.ClosedStatus	Door	oic.r.door	oic.if.s
Operation.CycleControl	Operational State	oic.r.operational.state	oic.if.s
Operation.FanSpeedLevel	Air Flow	oic.r.airflow	oic.if.a
Operation.HeatingZone	Heating Zone Collection	oic.r.heatingzonecollection	oic.if.s
Operation.HvacFanMode	Mode	oic.r.mode	oic.if.a
Operation.OnOffStatus	Binary Switch	oic.r.switch.binary	oic.if.s
Operation.OvenCyclePhase	Operational State	oic.r.operationalstate	oic.if.s



Ecosystem Bridges: OCF to oneM2M



OCE to anal/2N/ Davica Typa Manning
oneM2M Device Type

OCF Device Type

OCF Device Type

oneM2M Device Type	OCF Device Type
device3DPrinter	oic.d.3dprinter
deviceAirConditioner	oic.d.airconditioner
deviceAirPurifier	oic.d.airpurifier
deviceAirQualityMonitor	oic.d.airqualitymonitor
deviceAudioReceiver	oic.d.receiver
deviceBloodPressureMonitor	oic.d.bloodpressuremonitor
deviceCamera	oic.d.camera
deviceClothesDryer	oic.d.dryer
deviceClothesWasher	oic.d.washer
deviceCoffeeMachine	oic.d.coffeemachine
deviceCookerHood	oic.d.cookerhood
deviceCooktop	oic.d.cooktop
deviceDehumidifier	oic.d.dehumidifier
deviceDishWasher	oic.d.dishwasher
deviceDoor	oic.d.door
deviceDoorLock	oic.d.smartlock
deviceElectricVehicleCharger	oic.d.electricvehiclecharger
deviceFan	oic.d.fan
deviceFoodProbe	oic.d.foodprobe
deviceFreezer	oic.d.freezer
deviceGlucosemeter	oic.d.glucosemeter
deviceHumidifier	oic.d.humidifier
deviceKettle	oic.d.kettle
deviceLight	oic.d.light

na Mannina	
oneM2M Device Type	OCF Device Type
deviceMicrogeneration	oic.d.energygenerator
deviceMultiFunctionPrinter	oic.d.multifunctionprinter
deviceOutdoorLamp	oic.d.light
deviceOven	oic.d.oven
devicePrinter	oic.d.printer
deviceRefrigerator	oic.d.refrigerator
deviceRobotCleaner	oic.d.robotcleaner
deviceScanner	oic.d.scanner
deviceSecurityPanel	oic.d.securitypanel
deviceSetTopBox	oic.d.stb
deviceSmartElectricMeter	oic.d.electricmeter
deviceSmartPlug	oic.d.smartplug
deviceSteamCloset	oic.d.steamcloset
deviceStorageBattery	oic.d.battery
deviceSwitch	oic.d.switch
deviceTelevision	oic.d.tv
deviceThermostat	oic.d.thermostat
deviceWaterHeater	oic.d.waterheater
deviceWaterValve	oic.d.watervalve
deviceWeightScaleAndBodyComposition Analyzer	oic.d.bodyscale
deviceWindowShade	oic.d.blind
deviceThermometer	oic.d.bodythermometer

Yellow highlights identify Device Types that were added to support equivalency



oneM2M Module Class	OCF Resource Type
3Dprinter	oic.r.3dprinter
acousticsensor	oic.r.soundpressure
airconjobmode	oic.r.operational.state
airflow	oic.r.airflow
airpurifierjobmode	oic.r.operational.state
airqualitysensor	oic.r.airquality oic.r.switch.binary oic.r.humidity
alarmspeaker	oic.r.audiovolume oic.r.switch.binary oic.r.light.dimming
audioVolume	oic.r.audio
autodocumentfeeder	oic.r.operational.state
battery	oic.r.energy.battery
binaryswitch	oic.r.swtich.binary
· · · · ·	
boiler	oic.r.sensor
brewing	oic.r.brewing
brewing brightness	oic.r.brewing oic.r.light.brightness
brewing brightness clock	oic.r.brewing oic.r.light.brightness oic.r.clock
brewing brightness clock clothesdryerjobmode	oic.r.brewing oic.r.light.brightness oic.r.clock oic.r.operational.state
brewing brightness clock clothesdryerjobmode colour	oic.r.brewing oic.r.light.brightness oic.r.clock oic.r.operational.state oic.r.colour
brewing brightness clock clothesdryerjobmode colour coloursaturation	oic.r.brewing oic.r.light.brightness oic.r.clock oic.r.operational.state oic.r.colour oic.r.colour.saturation
brewing brightness clock clothesdryerjobmode colour coloursaturation credentials	oic.r.brewing oic.r.light.brightness oic.r.clock oic.r.operational.state oic.r.colour oic.r.colour.saturation oic.r.userinfo
brewing brightness clock clothesdryerjobmode colour coloursaturation credentials dehumidiiferjobmode	oic.r.brewing oic.r.light.brightness oic.r.clock oic.r.operational.state oic.r.colour oic.r.colour.saturation oic.r.userinfo oic.r.operational.state
brewing brightness clock clothesdryerjobmode colour coloursaturation credentials dehumidiiferjobmode doorStatus	oic.r.brewing oic.r.light.brightness oic.r.clock oic.r.operational.state oic.r.colour oic.r.colour.saturation oic.r.userinfo oic.r.operational.state oic.r.door
brewing brightness clock clothesdryerjobmode colour coloursaturation credentials dehumidiiferjobmode	oic.r.brewing oic.r.light.brightness oic.r.clock oic.r.operational.state oic.r.colour oic.r.colour.saturation oic.r.userinfo oic.r.operational.state
brewing brightness clock clothesdryerjobmode colour coloursaturation credentials dehumidiiferjobmode doorStatus	oic.r.brewing oic.r.light.brightness oic.r.clock oic.r.operational.state oic.r.colour oic.r.colour.saturation oic.r.userinfo oic.r.operational.state oic.r.door

oneM2M Module Class	OCF Resource Type
filterinfo	oic.r.consumable
	oic.r.sensor
foaming	oic.r.foaming
grinder	oic.r.grinder
	oic.r.switch.binary
heatingzone	oic.r.heatingzone
height	oic.r.height
hotwatersupply	oic.r.switch.binary
	oic.r.sensor
impactsensor	oic.r.impactsensor
keepwarm	oic.r.time.period
Keypad	oic.r.keypadchar
liquidlevel	oic.r.liquid.level
liquidremaining	oic.r.liquid.level
lock	oic.r.lock
motionSensor	oic.r.sensor.motion
	oic.r.sensor.props
openlevel	oic.r.openlevel
operationmode	oic.r.switch.binary
overcurrentsensor	oic.r.time.period
	oic.r.sensor
powersave	oic.r.switch.binary
printqueue	oic.r.printer.queue
pushbutton	oic.r.button
refrigeration	oic.r.refrigeration
relativeHumidity	oic.r.humidity
robotcleanerjobmode	oic.r.operational.state
steamclosetjobmode	oic.r.operational.state
temperature	oic.r.temperature
uvsensor	oic.r.sensor.radiation.uv
watersensor	oic.r.sensor.water
weight	oic.r.weight
	9



Yellow
highlights
identify
Resource
Types that
were added
to support
equivalency



Ecosystem Bridges: OCF to Zigbee



OCF to Zigbee Device Type Mapping

Zigbee Device Type	Zigbee Device ID	OCF Device Type
On/off Output	0x0002	oic.d.smartplug
Mains Power Outlet	0x0009	oic.d.smartplug
Smart Plug	0x0051	oic.d.smartplug
On/Off Light	0x0100	oic.d.light
Dimmable Light	0x0101	oic.d.light
Color Dimmable Light	0x0102	oic.d.light
Color Temperature Light	0x010c	oic.d.light
Extended Color Light	0x010d	oic.d.light
Window Covering Device	0x0202	oic.d.blind
Thermostat	0x0301	oic.d.thermostat
Temperature Sensor	0x0302	oic.d.sensor
Occupancy Sensor	0x0107	oic.d.sensor
IAS Zone	0x0402	oic.d.sensor







Zigbee Cluster	OCF Resource Type Name	OCF Resource Type ID	OCF Interface(s)
On/off	Binary Switch	oic.r.switch.binary	oic.if.a
Level Control	Dimming	oic.r.light.dimming	oic.if.a
Color Control	Colour Hue and Saturation, Colour Space Coordinates, Colour Temperature	oic.r.colour.hs, oic.r.colour.csc, oic.r.colour.colourtemperature,	oic.if.a
Thermostat	Temperature (3)	oic.r.temperature (3) * 1 for sensor, 2 for heater and cooler	oic.if.s oic.if.a
Window Covering	Window Covering	oic.r.windowcovering, oic.r.openlevel (4) * 2 for lift (percentage scale and cm scale), 2 for tilt (percentage scale and cm scale)	oic.if.rw oic.if.a
Temperature Measurement	Temperature	oic.r.temperature	oic.if.s
Occupancy Sensing	Presence Sensor	oic.r.sensor.presence	oic.if.s
IAS Zone	IAS Zone	oic.r.ias.zone	oic.if.rw

Yellow
highlights
identify
Resource
Types that
were added
to support
equivalency



OCF Specification Overview Device and Resource Modeling

OCF 2.0.5 Release





Resource Model: Resource Type Specification



Resource Specification



- List of reusable resources that are used in an OCF Device
 - More than 100 Resource Types are defined as of OCF 2.0.5; enabling Smart Home, Healthcare, and Industrial applications.
 - All Resource Types build on the Core definitions
- Each resource definition contains:
 - A unique identifier (rt)
 - Identification of the default interface and other supported interfaces
 - List of supported methods

Resources are specified in OpenAPI2.0 (formerly known as 'Swagger 2.0')

See https://oneiota.org for the complete set of OCF defined Resource Types





- All OCF Resource Types are available in: https://oneiota.org
- A list of all currently accepted Resource Types with links to the OpenAPI definitions that are found in oneIoTa may be found here: https://openconnectivityfoundation.github.io/devicemodels/docs/resource.html
- All OCF Resource Type IDs are IANA registered: http://www.iana.org/assignments/core-parameters/core-parameters.xhtml

If an OCF Device hosts an OCF defined resource then it shall follow all normative requirements in the Resource Specification applicable to that Resource.





Resource Type	Use Case Category	Use Case Detail
Cadence	Personal Health	Cycling computer modeling
Circuit Breaker (IEC 61850)	PV System	Residential Smart Energy/Solar
Cycling Power	Personal Health	Cycling computer modeling
Inverter (IEC 61850)	PV System	Residential Smart Energy/Solar
PV Array System Connection Terminal (IEC 61850)	PV System	Residential Smart Energy/Solar
Speed	Personal Health	Cycling computer modeling, Resource is generalized however, so applicable to any use of speed (in metres per second)
Torque	Personal Health	Cycling computer modeling, Resource is generalized however, so applicable to any use of torque (in Newton metres)
Water Info	Smart Home	Water Purifier device modeling

PV = Photo Voltaic



Device Specification







- Specifications are split into 2 documents:
 - Device specification (per vertical Annexes if needed)
 - Resource specification (vertical agnostic)

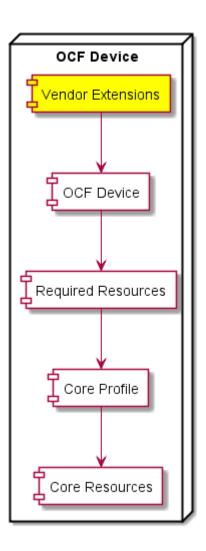
The Device specification uses the Resources defined in the Resource Specification

Device Specification

- Contains profiles of
 - Core specification
 - Security specification
- Contains list of OCF devices
- Each OCF device definition contains:
 - Human friendly name
 - Unique identifier (rt) in the form oic.d.<thing>
 - This is exposed in an OCF Device as part of

Exposure of an OCF Device Type is Mandatory. If an OCF Server hosts an OCF known device then it shall follow all normative requirements in the Device Specification applicable to that Device.







- All OCF devices are grouped into Device Categories based on the Universal Device Classification (UDC) that was developed by LBNL.
 - https://etaintranet.lbl.gov/sites/default /files/lbnl-classificationv1.pdf

Device Category Name	Description	
LD	NI Catagorias	
LD	NL Categories	
Space Conditioning	Heating and cooling systems	
Lighting		
Appliance	Also known as "white goods"; covers major appliances only.	
Electronics	Personal electronics	
Miscellaneous	Small appliances, other	
Infrastructure	Physical building and infrastructure	
Transportation	Vehicles, fixed devices that provide movement (e.g. Escalators)	
Other		
OCF A	Added Categories	
Fitness	Includes lifestyle	
Medical		
Personal Health		







- A vertical may specify a set of Resources that are mandatory to expose by a specific Device Type.
 - Note: a Device is free to expose any number of optional Resources that it requires
 - Currently defined verticals: Smart Home, Healthcare, Industrial, Photo Voltaic System
- The complete set of Device Types and any associated mandatory resources that exist for a vertical are all available in github:
 - https://github.com/openconnectivityfoundation/devicemodels/blob/ master/oic.devicemap-content.json

Vendor Extensions



- A vendor is allowed to:
 - Create their own defined (non-OCF standardized) Resource Types
 - Create their own defined (non-OCF standardized) Device Types
 - Extend existing devices with additional (not mandated) Resource Types
 - With standardized resource types
 - With vendor defined resource types
- All vendor extensions follow an OCF defined naming scheme



Some Example Device Types

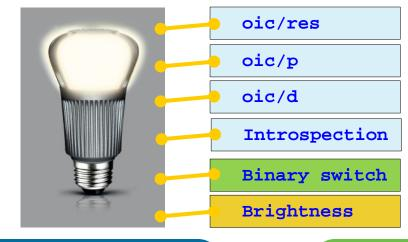
Category	Name	Device Type	Mandatory Resources
Appliance	Refrigerator	oic.d.refrigerator	Temperature (x2)
Electronics	3D Printer	oic.d.3dprinter	Binary Switch, 3D Printer, Temperature, Printer Queue, Operational State
Miscellaneous	Optical Augmented RFID Reader	oic.d.orfid	RFID Tag, RFID Station
Personal Health	Body Scale	oic.d.bodyscale	Body Scale Atomic Measurement

Note: All defined Device Types are of the form "oic.d.<thing>" where <thing> is a single alphanumeric string (lower case [a..z],[0..9] only) no more than 24 characters in length giving a total maximum length of the Device Type of 32 characters

Device example: light device (oic.d.light)

- Example overview
 - Smart light device exposing a binary switch (mandatory) and a brightness (optional) Resource
- Device type: Light (oic.d.light)
- Associated resources
 - Mandatory Core resources: /oic/res, /oic/p, /oic/d, Introspection
 - Mandatory Security Resources (not shown in the diagram)
 - Mandatory Resources for the Device Type: Binary switch (oic.r.switch.binary),
 - Other optional resources can be exposed, in this example Brightness resource (oic.r.light.brightness)

Device Name	Device Type	Resource Type	M/O
Light oic.d.light	oic/res (oic.wk.res)	М	
	oic/p (oic.wk.p)	М	
	oic/d (oic.d.light)	М	
	oic.a.iigiti	Introspection (oic.wk.introspection)	М
		Binary switch (oic.r.switch.binary)	М
		Brightness (oic.r.light.brightness)	0







Friendly Name	Device Type
3D Printer	oic.d.3dprinter
Activity Tracker	oic.d.activitytrack er
Air Conditioner	oic.d.aircondition er
Air Purifier	oic.d.airpurifier
Air Quality Monitor	oic.d.airqualitymo nitor
Battery	oic.d.battery
Blind	oic.d.blind
Blood Pressure Monitor	oic.d.bloodpressur emonitor
Body Scale	oic.d.bodyscale
Body Thermometer	oic.d.bodythermo meter
Camera	oic.d.camera
Circuit Breaker	oic.d.circuitbreak er
Clothes Dryer	oic.d.dryer

Friendly Name	Device Type
Clothes Washer	oic.d.washer
Clothes Washer/Dryer	oic.d.washerdryer
Coffee Machine	oic.d.coffeemachine
Continuous Glucose Meter	oic.d.cgm
Cooker Hood	oic.d.cookerhood
Cooktop	oic.d.cooktop
Cycling Cadence Sensor	oic.d.cyclingcadences ensor
Cycling Power Meter	oic.d.cyclingpowerme ter
Cycling Speed Sensor	oic.d.cyclingspeedsen sor
Dehumidifier	oic.d.dehumidifier
Dishwasher	oic.d.dishwasher
Door	oic.d.door
Electric Meter	oic.d.electricmeter
Electric Vehicle Charger	oic.d.electricvehiclech arger

Items in red are new in OCF 2.0.x



Friendly Name	Device Type
Energy Generator	oic.d.energygener ator
Energy Monitor	oic.d.energymonit or
Fan	oic.d.fan
Food Probe	oic.d.foodprobe
Freezer	oic.d.freezer
Garage Door	oic.d.garagedoor
Generic Sensor	oic.d.sensor
Glucose Meter	oic.d.glucosemet er
Grinder	oic.d.grinder
Heart Rate Monitor	oic.d.heartratemo nitor
Humidifier	oic.d.humidifier
Humidifier	oic.d.humidifier
Inverter	oic.d.inverter

Friendly Name	Device Type
Kettle	oic.d.kettle
Light	oic.d.light
Microwave Oven	oic.d.microwave
Optical Augmented RFID Reader	oic.d.orfid
Oven	oic.d.oven
PV Array System	oic.d.pvarraysyste m
Printer	oic.d.printer
Printer (Multi- Function)	oic.d.multifunction printer
Pulse Oximeter	oic.d.pulseoximet er
Receiver	oic.d.receiver
Refrigerator	oic.d.refrigerator
Robot Cleaner	oic.d.robotcleaner

Device Type
oic.d.scanner
oic.d.securitypanel
oic.d.stb
oic.d.sleepmonitor
oic.d.lock
oic.d.smartplug
oic.d.speaker
oic.d.steamcloset
oic.d.switch
oic.d.tv
oic.d.thermostat
oic.d.waterheater
oic.d.waterpurifier
oic.d.watervalve
oic.d.window



References







Where can I find the specifications and Resource Type definitions?

OCF Specifications:

https://openconnectivity.org/developer/specifications

Resource Type Definitions

- Core Resources: https://github.com/openconnectivityfoundation/core
- Core Extension Resources: https://github.com/openconnectivityfoundation/core-extensions
- Bridging Resources: https://github.com/openconnectivityfoundation/bridging
- Security Resources: https://github.com/openconnectivityfoundation/security-models
- Vertical Resources and Derived Models: https://oneiota.org/documents?filter%5Bmedia_type%5D=application%2Framl%2Byaml



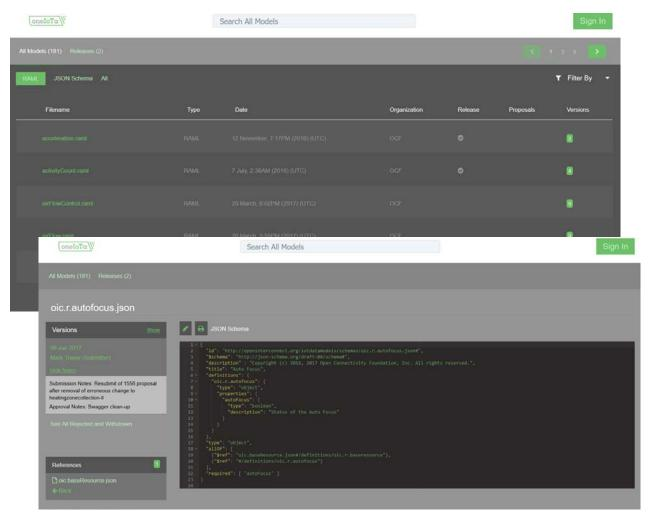


A web front end to the github hosted device and resource maps that are maintained by OCF may be found here:

 https://openconnectivityfoundation.github.io/devicemodels/docs/index .html







- Web based (see: <u>http://oneiota.org</u>) development tool
- Supports RAML, JSON, and Swagger2.0 syntax
- Populated to date with all OCF Resources, Swagger2.0 versions of all such Resources, and OCF-AllJoyn derived models.
- Supports multiple organizations
 - Each submitting organization defines their own license terms

