
OCF Cloud Specification VERSION 2.0.2 | April 2019



Legal Disclaimer

2

NOTHING CONTAINED IN THIS DOCUMENT SHALL BE DEEMED AS GRANTING YOU ANY KIND 4 OF LICENSE IN ITS CONTENT, EITHER EXPRESSLY OR IMPLIEDLY, OR TO ANY 5 INTELLECTUAL PROPERTY OWNED OR CONTROLLED BY ANY OF THE AUTHORS OR 6 DEVELOPERS OF THIS DOCUMENT. THE INFORMATION CONTAINED HEREIN IS PROVIDED 7 ON AN "AS IS" BASIS, AND TO THE MAXIMUM EXTENT PERMITTED BY APPLICABLE LAW, 8 THE AUTHORS AND DEVELOPERS OF THIS SPECIFICATION HEREBY DISCLAIM ALL OTHER 9 WARRANTIES AND CONDITIONS, EITHER EXPRESS OR IMPLIED, STATUTORY OR AT 10 COMMON LAW, INCLUDING, BUT NOT LIMITED TO, IMPLIED WARRANTIES OF 11 MERCHANTABILITY OR FITNESS FOR A PARTICULAR PURPOSE. OPEN CONNECTIVITY 12 FOUNDATION, INC. FURTHER DISCLAIMS ANY AND ALL WARRANTIES OF NON-13 INFRINGEMENT, ACCURACY OR LACK OF VIRUSES. 14

- The OCF logo is a trademark of Open Connectivity Foundation, Inc. in the United States or other countries. *Other names and brands may be claimed as the property of others.
- 17 Copyright © 2019 Open Connectivity Foundation, Inc. All rights reserved.
- 18 Copying or other form of reproduction and/or distribution of these works are strictly prohibited.

22	1	Scope		1
23	2	Normati	ve references	1
24	3	Terms,	definitions, and abbreviated terms	2
25		3.1 Te	rms and definitions	2
26		3.2 Ab	breviated terms	2
27	4	Docume	ent conventions and organization	3
28		4.1 Co	onventions	3
29		4.2 No	otation	3
30	5	Overvie	w	4
31		5.1 Int	roduction	4
32		5.2 Int	eraction Flow	4
33		5.3 CI	oud Operational Flow	5
34		5.3.1	Pre-requisites and OCF Cloud User Account Creation	6
35		5.3.2	Mediator registration with the OCF Cloud	6
36		5.3.3	Device provisioning by the Mediator	6
37		5.3.4	Device Registration with the OCF Cloud	6
38		5.3.5	Connection with the OCF Cloud	7
39		5.3.6	Publishing Links to the OCF Cloud RD	
40		5.3.7	Client to Server communication through the OCF Cloud	7
41		5.3.8	Refreshing connection with the OCF Cloud	
42		5.3.9	Closing connection with the OCF Cloud	
43		5.3.10	Deregistering from the OCF Cloud	
44	6	Resourc	e model	9
45		6.1 Co	APCloudConf Resource	9
46		6.1.1	Introduction	9
47		6.1.2	Resource Definition	
48		6.1.3	Error Handling	
49	7	Network	and connectivity	11
50	8	Function	nal interactions	12
51		8.1 Oi	nboarding, Provisioning, and Configuration	12
52		8.1.1	Overview	12
53		8.1.2	Use of Mediator	
54		8.1.3	Device Connection to the OCF Cloud	15
55		8.1.4	Device Registration with the OCF Cloud	
56			esource Publication	
57			ient Registration with the OCF Cloud	
58			esource Discovery	
59	_		evice Deregistration from the OCF Cloud	
60	9	_	······	
61	Ar	nnex A (no	rmative) Swagger2.0 definitions	20

62	A.1 L	ist of Resource Type definitions	20
63	A.2 C	CoAP Cloud Configuration Resource	20
64	A.2.1	Introduction	20
65	A.2.2	Example URI	20
66	A.2.3	Resource type	20
67	A.2.4	OpenAPI 2.0 definition	20
68	A.2.5	•	
69	A.2.6	CRUDN behaviour	24
70			
71			

72		
73	Figures	
74		
75	Figure 1 – OCF Cloud deployment architecture	4
76	Figure 2 – Overall Operational State Machine	9
77	Figure 3 – Registration with OCF Cloud	12
78	Figure 4 – Device Provisioning by the Mediator	14
79	Figure 5 – Resource publication to the OCF Cloud	17
80	Figure 6 – Resource discovery through OCF Cloud	18
81	Figure 7 – Request routing through OCF Cloud	19
82		
83		

84	Tables
85	
86	Table 1 – OCF Cloud Deployment Flow
87	Table 2 – CoAPCloudConf Resource
88	Table 3 – oic.r.coapcloudconf Resource Type definition10
89	Table 4 – Device to OCF Cloud Registration Flow
90	Table 5 – Device Provisioning by the Mediator15
91	Table A.1 – Alphabetized list of resources20
92	Table A.2 – The Property definitions of the Resource with type "rt" = "oic.r.coapcloudconf"23
93	Table A.3 – The CRUDN operations of the Resource with type "rt" = "oic.r.coapcloudconf"24
94	

95 **1 Scope**

- This document defines functional extensions to the capabilities defined in ISO/IEC 30118-1:2018
- to meet the requirements of the OCF Cloud. This document specifies new Resource Types to
- enable the functionality and any extensions to the existing capabilities defined in ISO/IEC 30118-
- 99 1:2018.

100

2 Normative references

- The following documents are referred to in the text in such a way that some or all of their content
- constitutes requirements of this document. For dated references, only the edition cited applies. For
- undated references, the latest edition of the referenced document (including any amendments)
- 104 applies.
- 105 ISO/IEC 30118-1:2018 Information technology -- Open Connectivity Foundation (OCF)
- Specification -- Part 1: Core specification
- https://www.iso.org/standard/53238.html
- Latest version available at: https://openconnectivity.org/specs/OCF_Core_Specification.pdf
- 109 ISO/IEC 30118-2:2018 Information technology -- Open Connectivity Foundation (OCF)
- Specification -- Part 2: Security specification
- 111 https://www.iso.org/standard/74239.html
- Latest version available at: https://openconnectivity.org/specs/OCF_Security_Specification.pdf
- OCF Wi-Fi Easy Setup, Open Connectivity Foundation Wi-Fi Easy Setup, Version 2.0.1
- Available at: https://openconnectivity.org/specs/OCF_Wi-Fi_Easy_Setup_Specification_v2.0.1.pdf
- 115 Latest version available at:
- https://openconnectivity.org/specs/OCF_Wi-Fi_Easy_Setup_Specification.pdf
- 117 IETF RFC 6749, The OAuth 2.0 Authorization Framework, October 2012
- https://tools.ietf.org/html/rfc6749
- 119 IETF RFC 6750, The OAuth 2.0 Authorization Framework: Bearer Token Usage, October 2012
- https://tools.ietf.org/html/rfc6750
- 121 IETF RFC 8323, CoAP (Constrained Application Protocol) over TCP, TLS, and WebSockets,
- 122 February 2018
- https://tools.ietf.org/html/rfc8323
- OpenAPI specification, fka Swagger RESTful API Documentation Specification, Version 2.0
- 125 https://github.com/OAI/OpenAPI-Specification/blob/master/versions/2.0.md

127 3 Terms, definitions, and abbreviated terms

128 3.1 Terms and definitions

- For the purposes of this document, the terms and definitions given in ISO/IEC 30118-1:2018 and
- 130 ISO/IEC 30118-2:2018 and the following apply.
- 131 ISO and IEC maintain terminological databases for use in standardization at the following
- 132 addresses:
- 133 ISO Online browsing platform: available at https://www.iso.org/obp
- 134 IEC Electropedia: available at http://www.electropedia.org/
- 135 **3.1.1**
- 136 Cloud Provider
- entity or organization that hosts an OCF Cloud (3.1.2).
- 138 **3.1.2**
- 139 OCF Cloud
- an OCF Cloud is not an OCF Device, but a logical entity that is owned by the Cloud Provider (3.1.1).
- An OCF Cloud is authorised to communicate with a Device on behalf of the OCF Cloud User.
- 142 3.2 Abbreviated terms
- 143 **3.2.1**
- 144 **UX**
- 145 User Experience

4 Document conventions and organization

148 4.1 Conventions

147

- In this document a number of terms, conditions, mechanisms, sequences, parameters, events,
- states, or similar terms are printed with the first letter of each word in uppercase and the rest
- lowercase (e.g., Network Architecture). Any lowercase uses of these words have the normal
- technical English meaning.

153 **4.2 Notation**

- In this document, features are described as required, recommended, allowed or DEPRECATED as follows:
- 156 Required (or shall or mandatory)(M).
- These basic features shall be implemented to comply with Core Architecture. The phrases "shall not", and "PROHIBITED" indicate behaviour that is prohibited, i.e. that if performed means the implementation is not in compliance.
- 160 Recommended (or should)(S).
- These features add functionality supported by Core Architecture and should be implemented.
 Recommended features take advantage of the capabilities Core Architecture, usually without imposing major increase of complexity. Notice that for compliance testing, if a recommended feature is implemented, it shall meet the specified requirements to be in compliance with these guidelines. Some recommended features could become requirements in the future. The phrase "should not" indicates behaviour that is permitted but not recommended.
- 167 Allowed (may or allowed)(O).
- These features are neither required nor recommended by Core Architecture, but if the feature is implemented, it shall meet the specified requirements to be in compliance with these quidelines.
- 171 DEPRECATED.

- Although these features are still described in this document, they should not be implemented except for backward compatibility. The occurrence of a deprecated feature during operation of an implementation compliant with the current document has no effect on the implementation's operation and does not produce any error conditions. Backward compatibility may require that a feature is implemented and functions as specified but it shall never be used by implementations compliant with this document.
- 178 Conditionally allowed (CA)
- The definition or behaviour depends on a condition. If the specified condition is met, then the definition or behaviour is allowed, otherwise it is not allowed.
- 181 Conditionally required (CR)
- The definition or behaviour depends on a condition. If the specified condition is met, then the definition or behaviour is required. Otherwise the definition or behaviour is allowed as default unless specifically defined as not allowed.
- Strings that are to be taken literally are enclosed in "double quotes".
- 187 Words that are emphasized are printed in italic.

5 Overview

188

189

205

206

207

208

209

210

211

5.1 Introduction

An OCF Cloud extends the use of CoAP to enable a Device to interact with a cloud by utilizing following features

- CoAP over TCP protocol defined in ISO/IEC 30118-1:2018
- Resource Directory defined in ISO/IEC 30118-1:2018
- 194 The requirements within this document
- Security requirements and SVRs defined within the ISO/IEC 30118-2:2018

Devices which are not within a single local network may interact with each other using CoAP over TCP (see ISO/IEC 30118-1:2018) via an OCF Cloud. At any point in time, a Device is configured to use at most one OCF Cloud. The OCF Cloud groups Devices that belong to same OCF Cloud User under an OCF Cloud created User ID. All the Devices registered to the OCF Cloud and belonging to the same User ID can communicate with each other subject to the Device(s) authorising the OCF Cloud in the ACE2 policies.

Annex A specifies the Resource Type definitions using the schema defined in the OpenAPI specification as the API definition language that shall be followed by an OCF Device realizing the Resources specified in this document.

Note that an OCF Cloud is not an OCF Device, but a logical entity that is owned by the Cloud Provider. An OCF Cloud is authorized to communicate with a Device by the OCF Cloud User

5.2 Interaction Flow

This clause describes how the elements with the overall OCF Cloud interact. Figure 1 provides an overall introduction, Table 1 provides additional context to the elements in the flow.

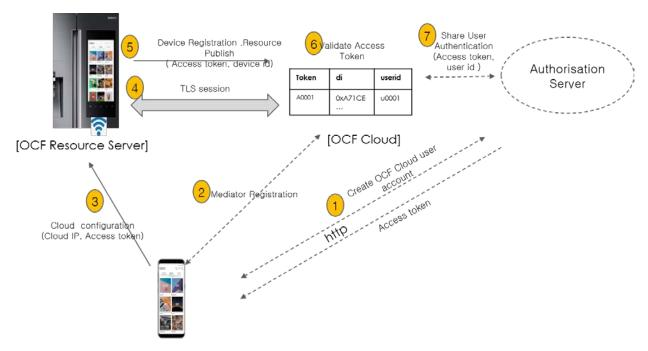


Figure 1 - OCF Cloud deployment architecture

Table 1 - OCF Cloud Deployment Flow

Steps	Description
1	The Mediator obtains an Access Token for the OCF Cloud User from an Authorisation Provider
2	The Mediator registers with the OCF Cloud
3	The Mediator provisions "oic.r.coapcloudconf" on the Device with an Access Token, the URL of the OCF Cloud, the identity (UUID) of the OCF Cloud, and optionally an Authorisation Provider Name.
4, 5	The Device establishes a TLS session to the OCF Cloud and subsequently registers with the OCF Cloud
6, 7	The OCF Cloud validates the registration request and authorises the Access Token. Returning information to the Device in the "uid" of the OCF Cloud User and the expiration information of the Access Token.

214

221

222

223 224

225

226 227

228

229

230

- In the case where the OCF Cloud also acts as the Authorisation Server step 1 from Table 1 may be between the Mediator and the OCF Cloud in which case step 7 is not required.
- The OCF Cloud is a logical entity to which an OCF Device communicates via a persistent TLS connection. It encapsulates two functions:
- an account server function which is a logical entity that handles Device registration, Access
 Token validation and handles sign-in and token-refresh requests from the Device.
 - a Resource Directory as defined by the ISO/IEC 30118-1:2018. The Resource Directory exposes Resource information published by Devices. A Client, when discovering Devices, receives a response from the Resource Directory on behalf of the Device. With information included in the response from the Resource Directory, the Client may connect to the Device via the OCF Cloud.

5.3 Cloud Operational Flow

The sub-clauses listed provide an informative overview of the flow which results on a Device being registered with an OCF Cloud and Client interaction with that Device. The clauses provide references to the applicable clauses within this document and other documents that provide normative details.

- The flow consists of the following high-level steps:
- Pre-requisites and OCF Cloud User account creation (see 5.3.1)
- Mediator registration with the OCF Cloud (see 5.3.2)
- 234 Device provisioning by the Mediator (see 5.3.3)
- 235 Device registration with the OCF Cloud (see 5.3.4)
- 236 Device connection with the OCF Cloud (see 5.3.5)
- 237 Devices Publishing Links to the OCF Cloud RD (see 5.3.6)
- Client to Server communication through the OCF Cloud (see 5.3.7)
- 239 Device refreshing connection with the OCF Cloud (see 5.3.8)
- 240 Device closing connection with the OCF Cloud (see 5.3.9)
- 241 Device de-registering from the OCF Cloud (see 5.3.10)

242 5.3.1 Pre-requisites and OCF Cloud User Account Creation

- The OCF Cloud User has a Device that they want to hook up to the OCF Cloud so that they can
- 244 access it remotely.
- The Device is onboarded to the OCF Network as defined in ISO/IEC 30118-2:2018.
- The OCF Cloud User downloads a Mediator onto their personal device (e.g. phone) which will be
- used to provision the Device. The Mediator is configured with or through some out of band process
- to obtain the URL of the OCF Cloud (e.g. the Mediator may be an application from the Cloud
- 249 Provider).
- 250 The OCF Cloud User has access credentials for authenticating the OCF Cloud User to the
- 251 Authorisation Provider (i.e. user name/password or similar)

5.3.2 Mediator registration with the OCF Cloud

- 253 See 8.1.2.2, 8.1.2.3.
- Via some trigger (e.g. a UX or other out of bounds mechanism), the Mediator authenticates the
- OCF Cloud User to the Authorisation Provider and requests Access Token from an Authorisation
- 256 Provider.
- The Mediator registers by providing its Access Token to the OCF Cloud which verifies the token
- and creates a User ID with which the Mediator is associated. All instances of a Mediator for the
- same OCF Cloud User will be associated with the same User ID. Similarly, this same User ID may
- be used to assign multiple Devices to the same OCF Cloud User

261 **5.3.3 Device provisioning by the Mediator**

- See 8.1.2.3; see also ISO/IEC 30118-2:2018 clause 7.5.2
- The Mediator connects to the Device through normal OCF processes. The Mediator then requests
- an Access Token from the OCF Cloud for the Device being provisioned. The Mediator updates the
- "oic.r.coapcloudconf" Resource on the Device with the Access Token received from the OCF Cloud,
- the OCF Cloud URI, and the OCF Cloud UUID. The Mediator may also provide the Auth Provider
- Name. Note that this Access Token may only be used one time for the initial Device Registration
- with the OCF Cloud.

269 5.3.4 Device Registration with the OCF Cloud.

- See 8.1.3 and 8.1.4; see also ISO/IEC 30118-2:2018 clauses 10.5, 13.11, 13.12
- On configuration of the "oic.r.coapcloudconf" Resource by the Mediator, the Device establishes a
- 272 TLS connection with the OCF Cloud using the URI that was provisioned, and the Device's
- 273 manufacturer certificate and the trust anchor certificate(s) for OCF Cloud certificate validation, both
- of which were installed by the Device manufacturer. The combination of the Device's manufacturer
- certificate and OCF Cloud User's Access Token ensures the interactions between the OCF Cloud
- and OCF Devices are within the OCF Cloud User's domain.
- To register with the OCF Cloud, the Device then sends an UPDATE operation to the Account
- 278 Resource on the OCF Cloud which includes the Access Token that was provisioned in the
- "oic.r.coapcloudconf" Resource. Note that the OCF Cloud maintains a unique instance of the
- 280 Account Resource for every Device.
- 281 If the UPDATE is successfully validated, then the OCF Cloud provides an UPDATE response that
- may provide updated values for the Access Token and details on the lifetime (expiration) of that
- Token. The OCF Cloud also includes the User ID to which the Device is associated. All values
- returned are stored securely on the Device. The returned Access Token is not written to the
- 285 "oic.r.coapcloudconf" Resource.

The Device is now registered with the OCF Cloud.

287 5.3.5 Connection with the OCF Cloud

- 288 See 8.1.4, see also ISO/IEC 30118-2:2018 clause 13.12
- In order to enable passing data between the Device and the OCF Cloud, the Device sends an
- UPDATE request to the Session Resource; once validated, the OCF Cloud sends a response
- message that includes the remaining lifetime of the associated Access Token. The Device now has
- 292 an active connection and can exchange data.

293 5.3.6 Publishing Links to the OCF Cloud RD

- See 8.2; see also ISO/IEC 30118-2:2018 clause 10.5, ISO/IEC 30118-1:2018 clause 11.3.6.
- Once the TLS connection has been established to the OCF Cloud the Device exposes its Resources
- in the Resource Directory in the OCF Cloud so that they may be seen/accessed remotely.

297 5.3.7 Client to Server communication through the OCF Cloud

- See 8.3, 8.4; see also ISO/IEC 30118-2:2018 clause 10.5.
- As for a Server, Clients follow this same process and register with the OCF Cloud.
- 300 The OCF Cloud allows communication between all of an OCF Cloud User's Devices based on the
- fact that they have the same User ID.
- When the Client attempts CRUDN actions on the Links hosted by the OCF Cloud, the OCF Cloud
- forwards those requests to the Device. The Device responds to the OCF Cloud which then proxies
- the response to the Client (i.e. Client -> OCF Cloud -> Device -> OCF Cloud -> Client).

305 5.3.8 Refreshing connection with the OCF Cloud

- 306 See ISO/IEC 30118-2:2018 clause 13.13.
- When (or before) the Access Token expires, the Device refreshes its token by sending an UPDATE
- request to the Token Refresh Resource.

309 5.3.9 Closing connection with the OCF Cloud

- 310 See ISO/IEC 30118-2:2018 clause 13.12.
- To log out of the OCF Cloud the Device sends an UPDATE request to the Session Resource
- indicating a "login" status of "false". This does not delete or remove any of the Device Registration
- information. The Device may log back into the OCF Cloud at any point prior to expiration of the
- 314 Access Token.

315 5.3.10 Deregistering from the OCF Cloud

- 316 See 8.5; see also ISO/IEC 30118-2:2018 clause 13.10.
- To deregister with the OCF Cloud, the Device sends a DELETE request message to the Account
- Resource including its Access Token. The OCF Cloud sends a response message confirming that
- the Device has been deregistered.
- To connect to the OCF Cloud again, the Device has to re-follow the flow starting with Mediator
- provisioning (see 5.3.3).
- Figure 2 captures the state machine that is described by the informative operation flow provided in
- 323 5.3.

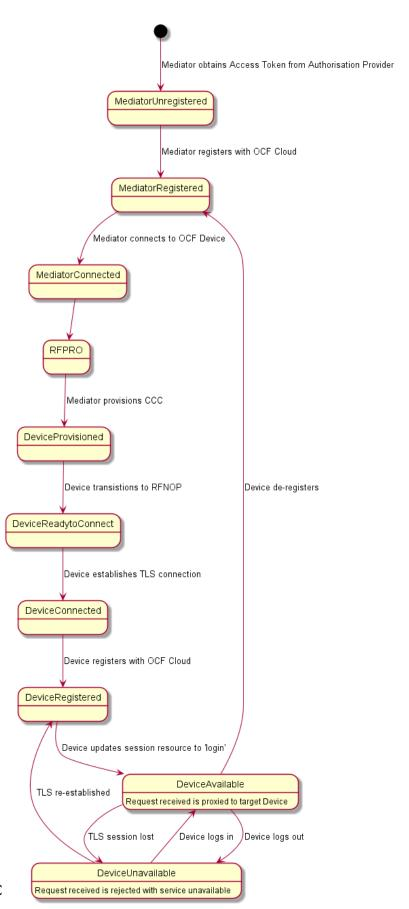


Figure 2 - Overall Operational State Machine

326 6 Resource model

6.1 CoAPCloudConf Resource

6.1.1 Introduction

- The CoAP Cloud Confresource exposes configuration information for connecting to an OCF Cloud.
 This is an optional discoverable Resource, which may additionally be included within the Easy
 Setup Collection ("oic.r.easysetup") and so used during the Easy Setup process as defined in OCF
- 332 Wi-Fi Easy Setup.
- The CoAPCloudConf Resource shall expose only secure Endpoints (e.g. CoAPS); see the ISO/IEC 30118-1:2018, clause 10.

6.1.2 Resource Definition

The CoAPCloudConf Resource is as defined in Table 2.

Table 2 - CoAPCloudConf Resource

Example URI	Resource Type Title	Resource Type ID ("rt" value)	Interfaces	Description	Related Functional Interaction
"/example/Coap CloudConfResU RI"	CoAPCloud Conf	"oic.r.coapcloudconf	"oic.if.rw", "oic.if.baseline	Configuration information for connecting to an OCF Cloud. The Resource properties exposed are listed in Table 3.	N/A

338

325

327

328

335

337

Table 3 - oic.r.coapcloudconf Resource Type definition

Property title	Property name	Value type	Value rule	Unit	Access mode	Mandatory	Description
Auth Provider Name	apn	String	N/A	N/A	RW	No	The name of the Authorisation Provider through which access token was obtained.
OCF Cloud interface URL	cis	String	uri	N/A	RW	Yes	URL of OCF Cloud.
Access Token	at	String	The Access Token is a string of at least one character	N/A	W ¹	Yes (in an UPDATE only)	Access to ken which is returned by an Authorisation Provider or OCF Cloud.
OCF Cloud UUID	si d	uuid	N/A	N/A	RW	Yes	The identity of the OCF Cloud
Last Error Code during Cloud Provisioning	clec	integer	enum	N/A	R	No	0: No Error, 1: Error response from the OCF Cloud, 2: Failed to connect to the OCF Cloud, 3: Failed to refresh Access Token, 4~254: Reserved, 255: Unknown error

342

343

344

345

346

347

348

349

350

If the "clec" Property is implemented by a Device it shall have an initial value of 0 ("No error").

6.1.3 Error Handling

The "clec" Property of the CoAPCloudConf Resource (i.e. "oic.r.coapcloudconf") is used to indicate any error that occurred in the cloud configuration process while trying to connect to the OCF Cloud (using the information populated by the Mediator in the CoAPCloudConf Resource). This is an optional Property and if implemented, is set by the Device:

- The Device shall set the "clec" Property to 1 if it receives an error response from the OCF Cloud (e.g. error response from the Cloud).
- The Device shall set the "clec" Property to 2 if there is a failure to connect to the OCF Cloud (e.g. no reply, timeout, or timeout).
- The Device shall set the "clec" Property to 3 if it fails to refresh the Access Token (e.g. if it receives an error response during the token refresh procedure).

7 Network and connectivity

355

A TLS session exists between a Device and the OCF Cloud as specified in IETF RFC 8323; this is established following device configuration as detailed in 8.1.2.3.

8 Functional interactions

8.1 Onboarding, Provisioning, and Configuration

8.1.1 Overview

Figure 3 provides an overview of the interaction between the different entities to get the Device registered with the OCF Cloud. A summary of the flow is provided in Table 4.

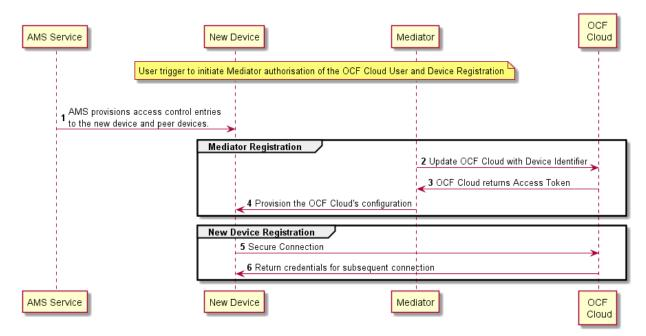


Figure 3 - Registration with OCF Cloud

Table 4 – Device to OCF Cloud Registration Flow

Steps	Description		
1	AMS provisions access control entries to the new device and peer devices.		
2-3	Mediator obtains the OCF Cloud User's information and authorisation.		
4	Mediator provisions the credentials for the Device to connect to the OCF Cloud		
5-6	Device connects to the OCF Cloud using manufacturer certificate. The OCF Cloud returns credentials to the Device, used for subsequent connection to the OCF Cloud.		

8.1.2 Use of Mediator

8.1.2.1 Introduction

The Mediator is a specialised service that is used for provisioning the "oic.r.coapcloudconf" Resource, and enabling connection of a headless Device to an OCF Cloud. The Mediator is specified in OCF Wi-Fi Easy Setup.

The Mediator is implemented as part of the OBT (Onboarding Tool); and so could be part of any Device that itself hosts an OBT. A Device is authorized to communicate with an OCF Cloud if a trusted Mediator has provisioned the Device. The Device and Mediator connect over DTLS using credentials from "/oic/sec/cred".

- As part of Device provisioning, the Mediator sets the following information in the 377 "oic.r.coapcloudconf" Resource exposed by the Device: 378
- OCF Cloud Interface URL ("cis") Property 379
- OCF Cloud UUID ("sid") Property (to verify Cloud identity) 380
- Access Token ("at") Property that is validated by the OCF Cloud 381
- Optionally the Authorisation Provider name ("apn") Property through which the Access Token 382 was obtained 383
- If an error occurs during the process of registering and authenticating a Device with the OCF Cloud 384 the Mediator may RETRIEVE the "clec" Property if implemented by the "oic.r.coapcloudconf" 385 Resource on the Device to obtain a hint as to the cause of the error. 386

OCF Cloud User Authorisation of the Mediator 8.1.2.2 387

- 388 The Mediator uses a user authorisation mechanism to enable the OCF Cloud to validate the OCF Cloud User's authorisation and obtain the OCF Cloud User's identity. The Authorisation Provider 389 390 should be trusted by both the OCF Cloud User and the OCF Cloud. The Mediator may use OAUTH 2.0 (see IETF RFC 6749) or another user authentication mechanism to obtain an Access Token as 391 a form of authorisation from an OCF Cloud User via an Authorisation Provider. This authorisation 392 achieves a variety of purposes. Firstly, the authorisation shows OCF Cloud User consent for 393 Mediator to connect to the OCF Cloud. Secondly, the authorisation is used to obtain information to 394 map the Devices to the same OCF Cloud User. 395
- A user authorisation mechanism is used to achieve the following: 396
- Obtain an Access Token that is validated by the Cloud 397
- OCF Cloud User authorisation via an Authorisation Provider; this provides consent to connect 398 to the OCF Cloud. 399
- If a different Mediator is used by the same OCF Cloud User, a new Access Token may be obtained 400 from an Authorisation Provider. Mediator Registration with the OCF Cloud 401
- The Mediator connects to the OCF Cloud using a provisioned certificate on the Mediator to establish 402 a TLS connection. 403
- On its first connection, the Mediator starts the registration process with the OCF Cloud. The 404 Mediator provides the OCF Cloud with the Mediator's Access Token received from the Authorisation 405 Provider in 8.1.2.2 in order to register with the OCF Cloud. 406
- The OCF Cloud then verifies the Access Token with the Authorisation Provider. If the Authorisation 407
- Provider validates the Access Token successfully, then it will return information about the OCF 408
- Cloud User to whom the Access Token belongs. The OCF Cloud generates a unique Access Token 409
- for the Mediator (which may be the original Access Token from the Mediator or a new Access Token) 410
- and a User ID (i.e. "uid" Property of "oic.r.account") if this is the first instance of registering a 411
- Mediator with this OCF Cloud User. The User ID acts as a unique identity for the OCF Cloud User. 412
- All instances of a Mediator for the same OCF Cloud User will be associated with the same User ID. 413
- This information is returned to the Mediator over TLS. The returned Access Token and User ID are 414
- used by the OCF Cloud to identify the Mediator. This returned Access Token is used by the 415
- Mediator in subsequent interactions with the OCF Cloud. 416
- All Devices registering with the OCF Cloud receive the same User ID from the OCF Cloud when 417
- registering with the same Mediator. 418

8.1.2.3 Device Provisioning by the Mediator

The Mediator obtains the OCF Cloud User's permission before the Mediator and OCF Cloud interact to preregister the Device with the OCF Cloud. This clause provides an informative description of

the expected subsequent exchange between a Mediator and an OCF Cloud.

Once the OCF Cloud has associated the Mediator with a User ID, the Mediator can request the OCF Cloud to associate OCF Devices with the same User ID. To register the Device with the OCF Cloud, the Mediator first requests an Access Token for the Device from the OCF Cloud. The Mediator may provide the following information to the OCF Cloud to obtain an Access Token for the Device:

Device ID (i.e. "di" Property Value of "/oic/d" of the Device)

The OCF Cloud then returns a unique Access Token for the Device. The OCF Cloud maintains a map where Access Token and Mediator-provided Device ID are stored. At the time of Device Registration OCF Cloud validates the Access Token and associates the TLS session with corresponding Device ID. The OCF Cloud may also return an Authorisation Provider Name associated with the Access Token if the Access Token for the Device was created by an entity other than the OCF Cloud.

The Mediator provides this Access Token to the Device ("at" Property) via an UPDATE to the Device's "oic.r.coapcloudconf" Resource. The provisioned Access Token is to be treated by Device as an Access Token with "Bearer" token type as defined in IETF RFC 6750. The Mediator also provisions the OCF Cloud URI ("cis" Property), where the OCF Cloud URI can be either preconfigured or provided to the Mediator via OCF Cloud User input. The Mediator further provisions the OCF Cloud UUD ("sid" Property) to the identity of the OCF Cloud. If the OCF Cloud also returned an Authorisation Provider Name in association with the Access Token for the Device then this is also provisioned by the Mediator on the Device ("apn" Property of "oic.r.coapcloudconf").

See ISO/IEC 30118-2:2018 clause 7.5.2 for details on the population of ACE2 entries on the Device to allow CRUDN operations from the Mediator and OCF Cloud.

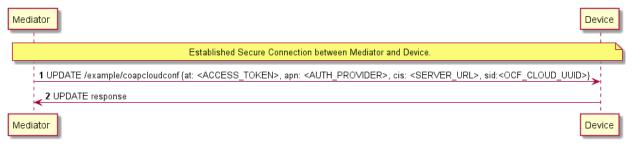


Figure 4 describes the flow for provisioning of the Device by a Mediator. Table 5 provides additional context around the flow.



Figure 4 – Device Provisioning by the Mediator

451 Table 5 – Device Provisioning by the Mediator

Steps	Description
1 - 2	Mediator updates the "oic.r.coapcloudconf" Resource on the Device with configuration information to enable the Device to connect to the OCF Cloud

452

453

454

455 456

457

458 459

466

467

468

469

470

471

472

473

474

488

489 490 Please see ISO/IEC 30118-2:2018 clause 7.5.2 for further details on the mapping of Properties between the Device and OCF Cloud.

8.1.3 Device Connection to the OCF Cloud

On conclusion of Device provisioning as defined in 8.1.2.3 and after transitioning to a state of RFNOP (if not already in RFNOP) the Device shall establish a TLS connection with the OCF Cloud as defined in the ISO/IEC 30118-2:2018 clause 10.5. Further see the ISO/IEC 30118-2:2018 clause 10.5.3 for additional security considerations.

If authentication of the TLS session being established as defined in the ISO/IEC 30118-2:2018 fails, the "clec" Property of the "oic.r.coapcloudconf" Resource on the Device (if supported) shall be updated about the failed state. If authentication succeeds, the Device and OCF Cloud establish an encrypted link in accordance with the negotiated cipher suite. Further, if the TLS connection is lost due to a failure the "clec" Property of the "oic.r.coapcloudconf" Resource on the Device (if supported) should be updated about the failed state (value of "2").

If the TLS connection is lost either via a failure or closed by the OCF Cloud then it may be reestablished by following the procedures in the ISO/IEC 30118-2:2018 clause 10.5. A Device may automatically attempt to re-establish the TLS connection, alternatively a Device may require some user trigger to initiate the re-establishment of the TLS connection.

8.1.4 Device Registration with the OCF Cloud

The OCF Cloud maintains a map of User IDs ("uid" Property of "oic.r.account"), Device IDs ("di" Property of "oic.r.account") and Access Tokens ("accesstoken" Property of "oic.r.account"; populated with the same value as the "at" Property obtained from "oic.r.coapcloudconf") to authenticate Devices connecting to the OCF Cloud.

After the TLS connection is established with the OCF Cloud, the Device shall register with the OCF Cloud by sending an UPDATE request to "/oic/sec/account" as defined in clause 13.10 of the ISO/IEC 30118-2:2018. The OCF Cloud consequently associates the TLS connection with the corresponding "uid" and "di" Properties populated in the "/oic/sec/account/" Resource. Any other Device registering with the OCF Cloud is assigned the same User ID by the OCF Cloud when registering with any Mediator associated with that User ID. Device Registration permits a Client to access Resources on the OCF Cloud which are associated with the same User ID as the Client.

If the Property values in the UPDATE to "/oic/sec/account" do not match the equivalents provided to the Mediator by the OCF Cloud the OCF Cloud should close the TLS connection with the Device. Note that the OCF Cloud may also apply additional out-of-band measures, for example the OCF Cloud may send an email to the OCF Cloud User for additional verification to register the Device.

If the UPDATE operation is accepted by the OCF Cloud, the OCF Cloud responds as defined in clause 13.10 of the ISO/IEC 30118-2:2018.

The "accesstoken" Property that is returned in the UPDATE response may be valid for limited duration; in this instance the Device may use the "/oic/sec/tokenrefresh" Resource to renew the "accesstoken" before the Access Token expires at the time specified in the "expiresin" Property.

On completion of Device Registration the Device shall send an UPDATE to "/oic/sec/session" as defined in clause 13.11 of the ISO/IEC 30118-2:2018 to ensure that the established TLS session is maintained for subsequent interaction with the OCF Cloud Resource Directory as defined in clause 8.2.

8.2 Resource Publication

An OCF Cloud exposes a Resource Directory as defined in the ISO/IEC 30118-1:2018 clause 11.3.6. After a Device is registered with an OCF Cloud, the Device should publish its Resources to the OCF Cloud's Resource Directory following the procedures defined in the ISO/IEC 30118-1:2018 clause 11.3.6. The Device and OCF Cloud maintain a persistent TLS connection over which requests received by the OCF Cloud for the Device are routed.

The OCF Cloud maintains an internal association between the published Endpoint information from the Device and the Endpoint information that it (the OCF Cloud) exposes in the Links within the OCF Cloud's Resource Directory. The Endpoint exposed by the OCF Cloud for all Resources published to it is that of the OCF Cloud itself and not the publishing Device. These Endpoints use a scheme of "coaps+tcp". The Links within the OCF Cloud's Resource Directory are only identified per the OCF Cloud User Account (User ID). For example, the registered Links are only returned to Client under same User ID with a Server, and not returned to any other Client under a different User ID with the Server.

There is potential ambiguity where different instances of Devices from the same vendor (e.g. multiple lights) publish their Resources; this is because the local "href" Link Parameter that is provided to the RD is likely to be the same in each case. In order to avoid this ambiguity the Resource Directory shall prepend the "href" that is published with the Device ID for the publishing Device. Thus ensuring that all requests received by the OCF Cloud have a unique URI per published Resource.

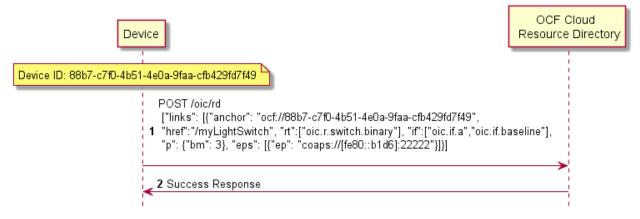


Figure 5 provides an example showing the provided Device ID from the Device; Figure 6 shows the pre-pending of the Device ID to the "href" Link Parameter in the Resource Directory itself.

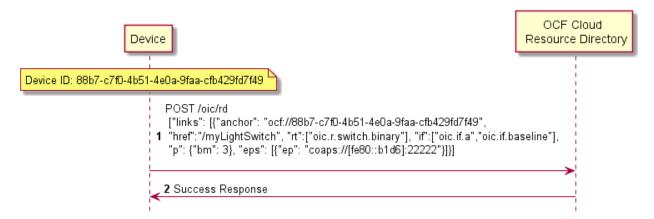


Figure 5 - Resource publication to the OCF Cloud

8.3 Client Registration with the OCF Cloud

A Device acting in the Client role follows the same procedures as a Device in the Server role registering with the OCF Cloud. This Client is associated with a User ID in the same manner in which a Server is associated with the same User ID

8.4 Resource Discovery

A remote Device may query "/oic/res" to discover Resources published to the OCF Cloud. The OCF Cloud's Resource Directory responds with Links for the Resources published to the OCF Cloud by Devices that are registered to the OCF Cloud for the User ID with which the remote Device is associated. The "eps" Link Parameter in the "/oic/res" response are for the OCF Cloud and not the publishing Device.

Figure 6 provides an illustrative flow for Resource Discovery, note the population of the 'href for instance of "oic.r.switch.binary" including the Device ID of the target Device in accordance with 8.2:

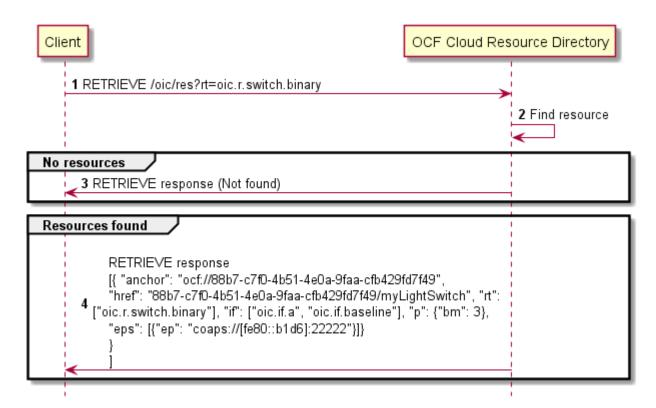


Figure 6 - Resource discovery through OCF Cloud

The OCF Cloud acts as a simple proxy, forwarding the messages to the publishing Devices. The remote Device sends a RETRIEVE to the OCF Cloud to obtain the content of the Server's published Resources, the OCF Cloud will route the message to the target Device after first removing the Device ID that had been preprended to the 'href' Link Parameter by the Cloud RD. Similarly, other CRUDN operations originated by a Client are routed to the Server via the OCF Cloud. The publishing Device treats the forwarded request message as a request from the OCF Cloud. The publishing Device authorises the request as specified in ISO/IEC 30118-2:2018, using the UUID of the OCF Cloud configured in the "sid" Property of "oic.r.coapcloudconf". The publishing Device sends a response message to the OCF Cloud, and the OCF Cloud forwards the response to the Client which sent the corresponding request.

Figure 7 illustrates request routing via the OCF Cloud

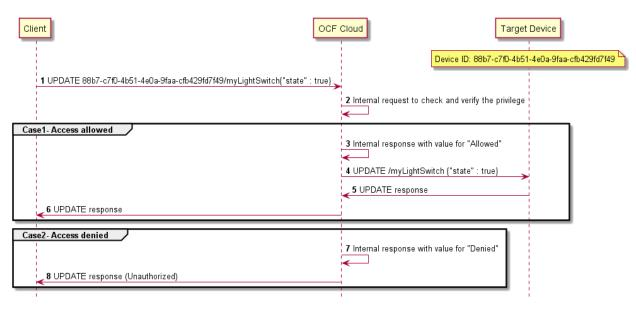


Figure 7 - Request routing through OCF Cloud

If it is not possible for whatever reason for the OCF Cloud to route a Client request to the Server that OCF Cloud may reject the request with a final response (e.g. "Service Unavailable").

8.5 Device Deregistration from the OCF Cloud

To deregister from the OCF Cloud the Device first sends a DELETE operation to the "/oic/sec/account" Resource as defined in the ISO/IEC 30118-2:2018 clause 13.11.

Upon completion of deregistration of the Device the OCF Cloud deletes the links for the deregistered Device from the Resource Directory that is exposed by the OCF Cloud.

9 Security

OCF Cloud shall follow the security requirements captured in the ISO/IEC 30118-2:2018.

Annex A (normative)

557558559

561

562

563

564

565 566

567

568

569

570

571

Swagger 2.0 definitions

560 A.1 List of Resource Type definitions

Table A.1 contains the list of defined resources in this document.

Table A.1 - Alphabetized list of resources

Friendly Name (informative)	Resource Type (rt)	Clause
CoAP Cloud Configuration	"oic.r.coapcloudconf"	A.2

A.2 CoAP Cloud Configuration Resource

A.2.1 Introduction

The CoAPCloudConf Resource exposes configuration information for connecting to an OCF Cloud.

A.2.2 Example URI

/CoAPCloudConfResURI

A.2.3 Resource type

The Resource Type is defined as: "oic.r.coapcloudconf".

A.2.4 OpenAPI 2.0 definition

```
572
         "swagger": "2.0",
573
574
         "info": {
575
           "title": "CoAP Cloud Configuration Resource",
576
           "version": "20190327",
           "license": {
577
578
             "name": "OCF Data Model License",
579
             "url":
       "https://github.com/openconnectivityfoundation/core/blob/e28a9e0a92e17042ba3e83661e4c0fbce8bdc4ba/LI
580
581
       CENSE.md",
              "x-copyright": "Copyright 2018-2019 Open Connectivity Foundation, Inc. All rights reserved."
582
583
584
            "termsOfService": "https://openconnectivityfoundation.github.io/core/DISCLAIMER.md"
585
586
         "schemes": ["http"],
587
         "consumes": ["application/json"],
         "produces": ["application/json"],
588
589
         "paths": {
590
            "/CoAPCloudConfResURI?if=oic.if.rw" : {
              "get": {
591
592
                "description": "The CoAPCloudConf Resource exposes configuration information for connecting
593
       to an OCF Cloud.\n",
                "parameters": [
594
                  {"$ref": "#/parameters/interface-all"}
595
596
                ],
597
                "responses": {
598
                    "200": {
599
                      "description" : "",
600
                      "x-example":
601
                          "rt" : ["oic.r.coapcloudconf"],
602
603
                          "apn": "github",
                          "cis": "coaps+tcp://example.com:443",
604
                          "sid" : "987e6543-a21f-10d1-a112-421345746237",
605
606
                          "clec": 0
```

```
607
608
                      "schema": { "$ref": "#/definitions/CoAPCloudConf" }
609
                    }
610
               }
611
612
              "post": {
613
                "description": "Update properties of the CoAPCloudConf Resource.\n",
614
                "parameters": [
                  {"$ref": "#/parameters/interface-all"},
615
616
617
                    "name": "body",
                    "in": "body",
618
619
                    "required": true,
                    "schema": { "$ref": "#/definitions/CoAPCloudConfUpdate" },
620
621
                    "x-example":
622
                      {
623
                        "at": "0f3d9f7fe5491d54077d",
624
                        "apn": "github",
                        "cis": "coaps+tcp://example.com:443",
625
626
                        "sid" : "987e6543-a21f-10d1-a112-421345746237"
627
628
                  }
629
                ],
630
                "responses": {
631
                    "200": {
632
                      "description" : "",
633
                      "x-example":
634
635
                          "apn": "github",
                           "cis": "coaps+tcp://example.com:443",
636
637
                          "sid" : "987e6543-a21f-10d1-a112-421345746237",
638
                          "clec": 0
639
640
                      "schema": { "$ref": "#/definitions/CoAPCloudConf" }
641
642
               }
643
             }
644
645
            "/CoAPCloudConfResURI?if=oic.if.baseline" : {
646
              "get": {
647
                "description": "The CoAPCloudConf Resource exposes configuration information for connecting
648
       to an OCF Cloud. \n",
649
                "parameters": [
                  {"$ref": "#/parameters/interface-all"}
650
651
                "responses": {
652
653
                    "200": {
654
                      "description" : "",
655
                      "x-example":
656
                        {
                          "rt": ["oic.r.coapcloudconf"],
657
658
                          "if" : ["oic.if.rw", "oic.if.baseline"],
659
                          "apn": "github",
                           "cis": "coaps+tcp://example.com:443",
660
661
                          "sid" : "987e6543-a21f-10d1-a112-421345746237",
662
                           "clec": 0
663
                      "schema": { "$ref": "#/definitions/CoAPCloudConf" }
664
665
                    }
666
               }
667
668
              "post": {
669
                "description": "Update Properties of the CoAPCloudConf Resource.\n",
670
                "parameters": [
                  {"$ref": "#/parameters/interface-all"},
671
672
673
                    "name": "body",
                    "in": "body",
674
675
                    "required": true,
                    "schema": { "$ref": "#/definitions/CoAPCloudConfUpdate" },
676
677
```

```
678
                        "at": "0f3d9f7fe5491d54077d",
679
                        "apn": "github",
680
681
                        "cis": "coaps+tcp://example.com:443",
                         "sid" : "987e6543-a21f-10d1-a112-421345746237"
682
683
684
                  }
685
                ],
686
                "responses": {
                    "200": {
687
688
                      "description" : "",
689
                      "x-example":
690
                        {
691
                           "apn": "github",
                           "cis": "coaps+tcp://example.com:443",
692
693
                           "sid" : "987e6543-a21f-10d1-a112-421345746237",
694
                           "clec": 0
695
                       "schema": { "$ref": "#/definitions/CoAPCloudConf" }
696
697
                    }
698
                }
             }
699
700
           }
701
702
          "parameters": {
            "interface-all" : {
703
704
              "in" : "query",
705
              "name" : "if",
706
              "type" : "string",
              "enum" : ["oic.if.rw","oic.if.baseline"]
707
708
709
710
          "definitions": {
            "CoAPCloudConf" : {
711
712
              "properties": {
                "rt" : {
713
714
                  "description": "Resource Type of the Resource",
715
                  "items": {
                    "enum": ["oic.r.coapcloudconf"],
"type": "string",
716
717
718
                    "maxLength": 64
719
720
                   "minItems": 1,
721
                  "uniqueItems": true,
722
                  "readOnly": true,
723
                  "type": "array"
724
                },
                "n" : {
725
726
                  "$ref":
727
       "https://openconnectivityfoundation.github.io/core/schemas/oic.common.properties.core-
728
       schema.json#/definitions/n"
729
                },
730
                "cis" : {
                  "description": "URL of OCF Cloud",
731
                  "format": "uri",
732
                  "type": "string"
733
734
735
                 apn" : {
736
                  "description": "The Authorisation Provider through which an Access Token was obtained.",
737
                  "type": "string"
738
                "sid" : {
739
740
                  "$ref": "http://openconnectivityfoundation.github.io/core/schemas/oic.types-
741
       schema.json#/definitions/uuid"
742
                },
743
                "clec" : {
                  "description": "Last Error Code during Cloud Provisioning (0: No Error, 1: Error response
744
745
       from the OCF Cloud, 2: Failed to connect to the OCF Cloud, 3: Failed to refresh Access Token, 4~254:
746
       Reserved, 255: Unknown error)",
747
                   "enum": [
748
                    0,
```

```
749
                    1,
750
                    2,
751
                    3,
752
                    255
753
754
                  "readOnly": true
755
                },
756
                "id" : {
757
                  "$ref":
758
       "https://openconnectivityfoundation.github.io/core/schemas/oic.common.properties.core-
759
       schema.json#/definitions/id"
760
                "if" : {
761
762
                  "description": "The OCF Interfaces supported by this Resource",
763
                  "items": {
764
                    "enum": [
765
                      "oic.if.rw",
                      "oic.if.baseline"
766
767
768
                    "type": "string",
769
                    "maxLength": 64
770
                  "minItems": 2,
771
772
                  "uniqueItems": true,
773
                  "readOnly": true,
774
                  "type": "array"
775
                }
776
              },
777
              "type" : "object",
778
              "required":["cis", "sid"]
779
780
            "CoAPCloudConfUpdate" : {
781
              "properties": {
782
                "cis" : {
783
                  "description": "URL of OCF Cloud",
784
                  "format": "uri",
                  "type": "string"
785
                },
786
787
                "apn" : {
                  "description": "The Authorisation Provider through which an Access Token was obtained.",
788
789
                  "type": "string"
790
791
792
                  "description": "Access Token which is returned by an Authorisation Provider or OCF
793
       Cloud.",
794
                  "type": "string"
795
                "sid" : {
796
                  "$ref": "http://openconnectivityfoundation.github.io/core/schemas/oic.types-
797
798
       schema.json#/definitions/uuid"
799
800
801
              "type" : "object",
802
              "required":["cis", "at", "sid"]
803
804
         }
805
806
```

A.2.5 Property definition

807 808

809

Table A.2 defines the Properties that are part of the "oic.r.coapcloudconf" Resource Type.

Table A.2 – The Property definitions of the Resource with type "rt" = "oic.r.coapcloudconf".

Property name	Value type	Mandatory	Access mode	Description
si d	multiple types: see schema	Yes	Read Write	

rt	array: see schema	No	Read Only	Resource Type of the Resource.
id	multiple types: see schema	No	Read Write	
n	multiple types: see schema	No	Read Write	
cis	string	Yes	Read Write	URL of OCF Cloud.
apn	string	No	Read Write	The Authorisation Provider through which an Access Token was obtained.
if	array: see schema	No	Read Only	The OCF Interfaces supported by this Resource.
clec	multiple types: see schema	No	Read Only	Last Error Code during Cloud Provisioning (0: No Error, 1: Error response from the OCF Cloud, 2: Failed to connect to the OCF Cloud, 3: Failed to refresh Access Token, 4~254: Reserved, 255: Unknown error).
sid	multiple types: se e schema	Yes	Read Write	
at	string	Yes	Read Write	Access Token which is returned by an Authorisation Provider or OCF Cloud.
apn	string	No	Read Write	The Authorisation Provider through which an Access Token was obtained.
cis	string	Yes	Read Write	URL of OCF Cloud.

A.2.6 CRUDN behaviour

Table A.3 defines the CRUDN operations that are supported on the "oic.r.coapcloudconf" Resource Type.

Table A.3 – The CRUDN operations of the Resource with type "rt" = "oic.r.coapcloudconf".

Create	Read	Update	Delete	Notify
	get	post		observe

810